

Accreditation Council for Graduate Medical Education

# Data Resource Book Academic Year 2012-2013

"We improve health care by assessing and advancing the quality of resident physicians' education through accreditation."

Prepared by:

Department of Applications and Data Analysis ACGME 515 North State Street Suite 2000 Chicago, IL 60654 312.755.5000

Publication Name: ACGME Data Resource Book Academic Year 2012–2013 (released September 2013)

#### Previous electronic editions are available:

https://www.acgme.org/acgmeweb/Publications/GraduateMedicalEducationDataResourceBook.aspx

©2013 Accreditation Council for Graduate Medical Education (ACGME) No part of this work may be reproduced or distributed in any form or by any means without prior written approval from the ACGME. These data are for accreditation purposes.

# **Table of Contents**

## INTRODUCTION

Overview of the Data Resource Book	i
Data Sources	i
Explanation of Terms	ii

## TREND INFORMATION

Number of Programs, by Academic Year1
Number of Residents, by Academic Year1
Number of Pipeline and Continuing GME Programs, by Academic Year2
Number of Residents Entering Pipeline and Continuing GME Programs, by Academic Year
Mean Number of Residents per Program, by Academic Year
Number of Residents Completing All Accredited Training, by Academic Year4
Number of Residents, by Medical School Type and Academic Year5
Number of Residents Entering the Pipeline, by Medical School Type and Academic Year
Percent of Residents, by Sex and Academic Year7
Number of Programs, by Specialty Group and Academic Year8
Number of Residents, by Specialty Group and Academic Year8
Number of Sponsoring Institutions, by Academic Year9
Number of Unique Participating Institutions Where Residents Rotate, by Academic Year
Number of Programs Newly Accredited and Withdrawn during an Academic Year, by Academic Year10
Percent of Programs with at Least One Program Director Change and Sponsors with at Least One DIO Change, by Academic Year
Number of Programs and Residents, by Academic Year and Specialty and Subspecialty

## PROGRAMS

Accreditation Statuses of Currently Accredited Programs	15
Percent of Programs, by Specialty and Level of Performance as Indicated by RRC Action	16
Accreditation Statuses of Currently Accredited Programs, by Specialty and Subspecialty	17
Number of Newly Accredited Programs during the Academic Year, by Specialty and Subspecialty	20
Number of Programs with a Withdrawn Accreditation Status during the Academic Year, by Specialty and Subspecialty	23
Mean Number of Evaluators for Each Competency	26
Mean Number of Assessment Methods for Each Competency	26

Percentage of Programs Assessing Each of the Competencies	27
Percent of Residents Participating in Patient Safety Programs, by Specialty and Subspecialty	28
Percentage of Residents Participating in Interprofessional Clinical Quality Improvement Programs, by Specialty and Subspecialty	28
Percentage of Residents Participating in Patient Safety Programs and Interprofessional Clinical Quality Improvement Programs, by Specialty and Subspecialty	29
Educational Experience of Residents, by Specialty and Subspecialty	32
Percentage of Programs Using Ambulatory and/or Non-Hospital Settings in the Education of Residents, by Type of Setting and by Specialty and Subspecialty	32
Use of Ambulatory and/or Non-Hospital Settings and Use of Electronic Medical Record, by Specialty and Subspecialty	33
Percent of Programs and Residents in Specialties, by Specialty Group	36
Percent of Programs and Residents in Subspecialties, by Specialty Group	36
Total Number of Programs, Years of Accredited Prior Training Required, and Accredited Training Lengths, by Specialty and Subspecialty	37

## FACULTY

Number of Programs with at Least One Program Director Change within the Academic Year	41
Number of Programs with More Than One Program Director Change within the Academic Year	41
Number of Programs with at Least One Program Director Change within the Academic Year, by Specialty and Subspecialty	42
Mean Length in Years of Past Program Director Tenure, by Specialty	45
Mean Length in Years Current Program Directors Have Taught in Their Specialty	46
Mean Number of Hours per Week Spent by Program Directors in Key Areas, by Specialty	47
Mean Number of Core Faculty, by Specialty	48
Mean Number of Hours per Week Core Faculty Spent in Key Areas, by Specialty	49

# RESIDENTS

Number of Residents, by Status	51
Number of Residents, by Specialty and Subspecialty, Resident Year, and Position Type	52
Mean Number of Residents per Program, by Specialty	55
Percentage of Programs and Residents in Each Specialty	56
Number of Part-Time Residents, by Specialty and Subspecialty	57
Number of Residents Completing a Program, by Specialty and Subspecialty	60
Number of Residents Not Graduating from a Program, by Specialty and Subspecialty	63
Number of Residents Entering GME and the GME Pipeline, by Specialty	66
Number of Residents, by Medical School Type	67

Number of Residents, by Medical School Type and Specialty and Subspecialty	68
Specialties Organized by Largest Percentages of Residents Who Are International Medical Graduates (IMG)	71
Number of Residents, by Specialty and Subspecialty and Sex	72
Specialties Organized by Largest Percentages of Female Residents	75
Number of Residents, by Specialty and Subspecialty and Ethnicity	76
Mean Age of Residents, by Specialty and Subspecialty	79

# SPONSORING INSTITUTIONS AND PARTICIPATING SITES

Number of Sponsoring Institutions, by Institution Type	83
Number of Sponsors with at Least One DIO Change	84
Number of Sponsors with More Than One DIO Change	84
Number of DIO Changes for Multiple-Program Sponsors, by Size of Sponsor	85
List of Multiple-Program Sponsoring Institutions, by Resident Count	86
Mean Number (per program) of Participating Institutions where Residents Rotate, by Specialty and Subspecialty	94
Number and Type of Participating Institutions Where Residents Rotate, by Specialty and Subspecialty	98

## **GEOGRAPHICAL DISTRIBUTION**

Geographical Distribution of Programs	101
Number of Programs, by State	102
Geographical Distribution of Residents	103
Number of Residents, by State	104
Number of Residents Completing All Accredited Training, by State	105
Number of Residents Completing All Accredited Training in Pipeline Programs, by State	106
Number of Residents Entering GME and the GME Pipeline, by State	107
Number of Residents Entering the GME Pipeline, by State and Specialty	108
Number of Residents, by Medical School Type and State	114
Number of Sponsoring Institutions, by State	115

#### i

# Introduction

#### Overview of the Data Resource Book

The Accreditation Council for Graduate Medical Education (ACGME) strives to improve health care in the United States by assessing and advancing the quality of resident physicians' education through accreditation. The collection and analysis of data are crucial to performing these functions. The ACGME's *Data Resource Book* contains the most recent data on the programs, institutions, and physicians in graduate medical education. We intend the *Data Resource Book* to be a concise reference for policymakers, residency program directors, institutional officials and others to identify and clarify issues affecting the accreditation of residency programs.

The *Data Resource Book* begins by describing a number of overall trends in the data since 2003-2004. This is followed by more focused sections on programs, faculty, residents and participating sites during the most recent academic year. The final section in the *Data Resource Book* displays the distribution and concentration of programs, residents and institutions by geographic region.

We continue to improve the *Data Resource Book* to describe the accreditation process in greater detail, and we hope the document is a valuable resource for our constituents. We would value your feedback and suggestions. Send your comments to us at *databook@acgme.org*.

#### Data Sources

Data appearing in the *Data Resource Book* represent information reported during the **2012–2013** academic year by all sponsoring institutions and accredited programs. We report only aggregate statistics. Limited information on individual programs and sponsors is available on the ACGME website (www.acgme.org) under the heading of "Graduate Medical Education/Accredited Programs and Sponsoring Institutions/Search Programs and Sponsors".

The Accreditation Data System (ADS) is a repository for all aggregate statistics used in the *Data Resource Book*. ADS is a web-based data collection system for all medical residency sponsoring institutions and their ACGME-accredited programs. Sponsors and programs are required to annually verify and update general information in the secured environment. Programs are required to verify the accredited education of all residents and to communicate any organizational changes as they occur, including those changes that require review committee approval.

#### **Explanation of Organizational Terms**

<u>Cycle Length</u>: The interval between a final accreditation action and the target date identified for the next site visit.

<u>Continuing GME Programs</u>: Continuing GME programs are those available to physicians only after successful completion of a pipeline program.

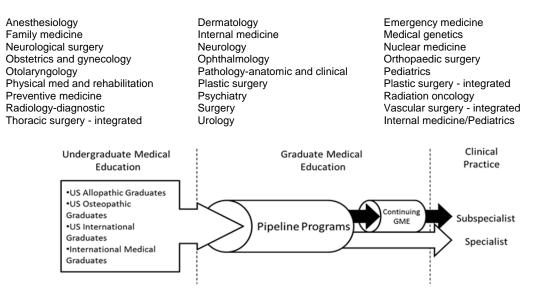
<u>Core Faculty</u>: In specialty programs, core faculty include faculty, other than program directors, who devote at least 15 hours per week to resident education and administration. Core faculty should also evaluate the competency domains, work closely with and support the program director, assist in developing and implementing evaluation systems, and teach and advise residents.

<u>Designated Institutional Official (DIO)</u>: The individual in a sponsoring institution who has the authority and responsibility for all of the ACGME-accredited GME programs.

International Medical Graduate (IMG): A graduate from a medical school outside the United States and Canada (and not accredited by the Liaison Committee on Medical Education (LCME)). IMGs may be citizens of the United States who chose to be educated elsewhere or non-citizens who were admitted to the United States by US Immigration authorities. All IMGs should undertake residency education in the United States before they can obtain a license to practice medicine in the United States even if they were fully educated, licensed, and practicing in another country.

<u>Participating Site</u>: An organization providing educational experiences or educational assignments/rotations for residents/fellows. Examples of sites include: a university, a medical school, a teaching hospital which includes its ambulatory clinics and related facilities, a private medical practice or group practice, a nursing home, a school of public health, a health department, a federally qualified health center, a public health agency, an organized health care delivery system, a health maintenance organization (HMO), a medical examiner's office, a consortium or an educational foundation.

<u>Pipeline Specialties</u>: Pipeline specialties are those specialties that lead to initial board certification. The net output of physicians over time from the graduate medical education process into clinical practice is determined by the number of positions available in pipeline specialties. These are:



<u>Postgraduate Year 1 (PGY1)</u>: Any graduate medical education position available to physicians immediately after their completion of medical school. These positions are also referred to as entry level positions.

<u>Program</u>: A structured educational experience in graduate medical education designed to conform to the Program Requirements of a particular specialty/subspecialty, the satisfactory completion of which may result in eligibility for board certification.

<u>Program Year</u>: Refers to the current year of education within a specific program; this designation may or may not correspond to the resident's graduate year level.

<u>Program Director</u>: The one physician designated with authority and accountability for the operation of the residency/fellowship program.

<u>Residency Review Committee</u>: The Residency Review Committees (RRCs) are specialty-specific bodies within the structure of the ACGME which bear the responsibility for oversight of allopathic postgraduate medical education programs in the United States. The function of each committee is to set accreditation standards and to provide a peer evaluation of residency programs.

<u>Resident</u>: Any physician in an accredited graduate medical education program, including interns, residents and fellows.

<u>Sponsoring Institution</u>: The organization (or entity) that assumes the ultimate financial and academic responsibility for a program. The sponsoring institution has the primary purpose of providing educational programs and/or health care services. Examples of a sponsoring institution include a university, a medical school, a hospital, a school of public health, a health department, a public health agency, an organized health care delivery system, a medical examiner's office, a consortium, an educational foundation.

<u>Specialty Group</u>: The ACGME classifies specialties and subspecialties into three categories based on patient care focus. *Surgical* specialties use manually operative and instrumental techniques to treat disorders. *Medical* specialties are concerned with the diagnosis and non-surgical management of disease, especially of internal organs. *Hospital-based* specialties, neither strictly medical nor surgical, provide referral and technical expertise to the medical and surgical specialty patients.

#### Surgical

Colon and rectal surgery Neurological surgery Obstetrics and gynecology Ophthalmology Orthopaedic surgery Otolaryngology Plastic surgery Surgery Thoracic surgery Urology

#### Medical

Allergy and immunology Dermatology Family medicine Internal medicine/Pediatrics Neurology Pediatrics Physical medicine and rehabilitation Psychiatry

#### Hospital-based

Anesthesiology Emergency medicine Medical genetics Nuclear medicine Pathology-anatomic and clinical Preventive medicine Radiation oncology Radiology-diagnostic Transitional year <u>Specialty Program</u>: A structured educational experience in a field of medical practice following completion of medical school and, in some cases, prerequisite basic clinical education designed to conform to the program requirements of a particular specialty; formerly known as 'core' programs.

<u>Subspecialty Program</u>: A structured educational experience following completion of a prerequisite specialty program in GME designed to conform to the program requirements of a particular subspecialty.

<u>Subspecialty Resident</u>: A physician who has completed the requirements for eligibility for first board certification and is in further training in an ACGME-accredited subspecialty program. Such physicians have also been termed fellows.

#### **Explanation of Statistical Terms**

<u>Mean</u>: The mean is the sum of a set of items divided by the number of those items. The mean is also often referred to as the "average."

<u>Median</u>: The median is the number that represents the middle value or midpoint in a series of numbers. By definition, half of the values are above the median and half of the values are below the median.

Maximum: The maximum is the highest value in a series of numbers (abbreviated as "MAX").

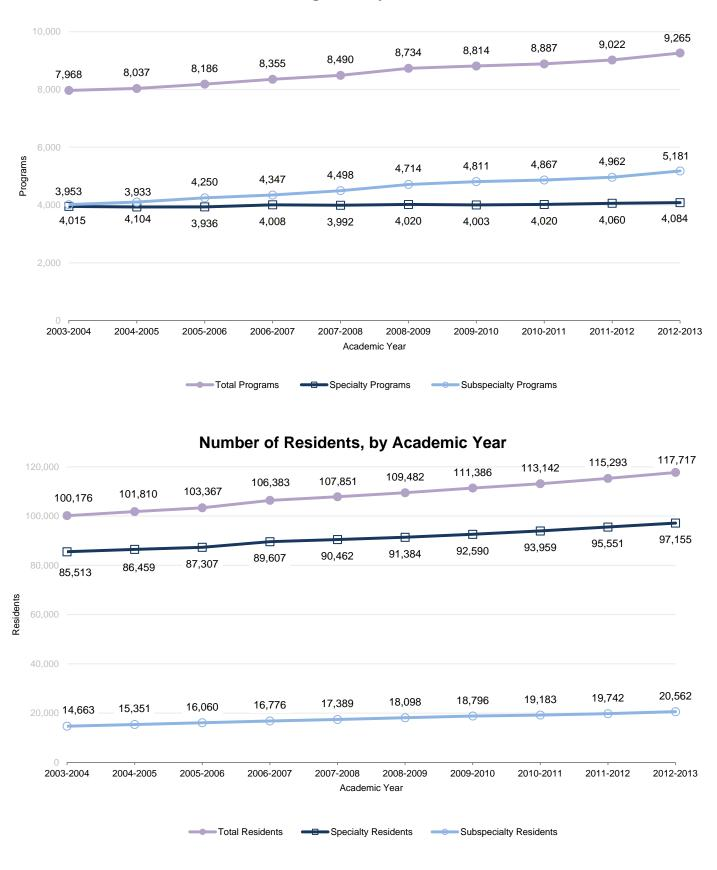
Minimum: The minimum is the lowest value in a series of numbers (abbreviated as "MIN").

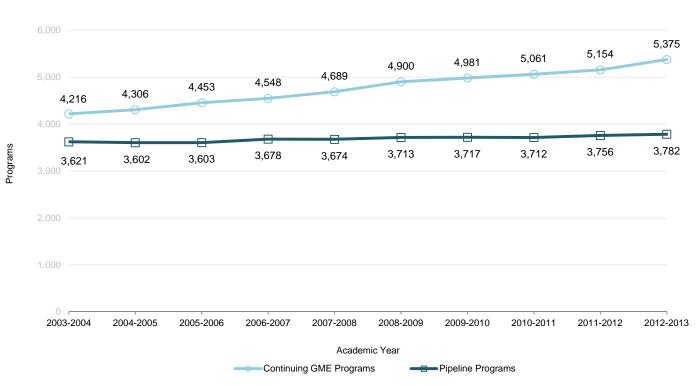
<u>Standard Deviation</u>: The standard deviation is a statistical measure of the distance a quantity lies from its mean value (abbreviated as "STD").



#### ACGME Data Resource Book Academic Year 2012-2013

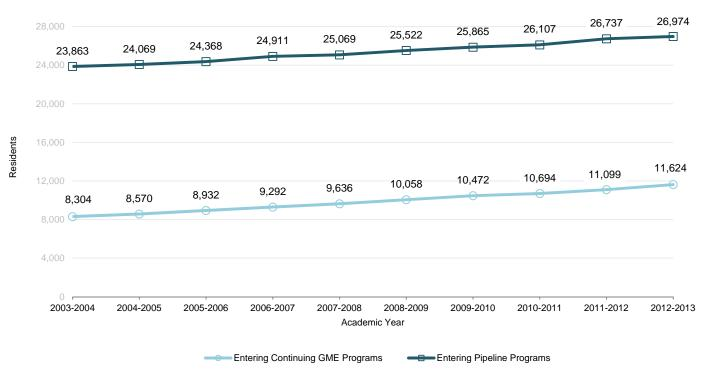
Number of Programs, by Academic Year



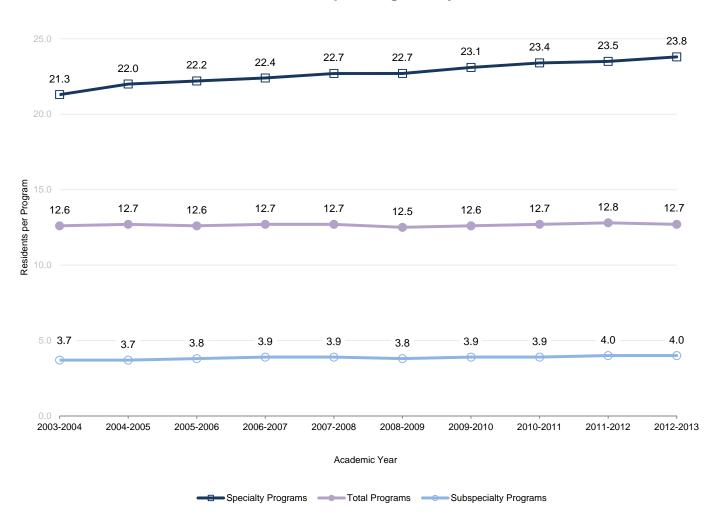


## Number of Pipeline and Continuing GME Programs, by Academic Year

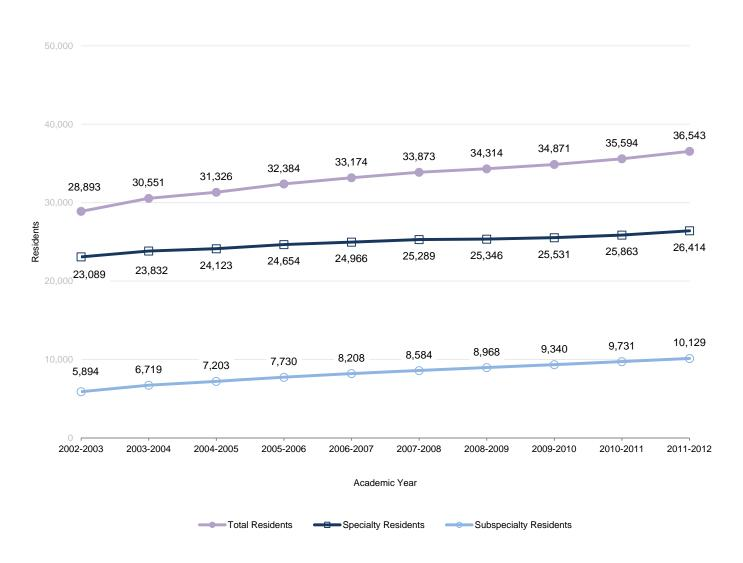
## Number of Residents Entering Pipeline and Continuing GME Programs, by Academic Year



Note: 'Pipeline programs' are programs within specialties that lead to initial board certification. 'Pipeline residents' are residents in pipeline specialties. Only pipeline residents in year 1 are included in the second figure; residents doing prerequisite training for a pipeline specialty are excluded from these numbers.



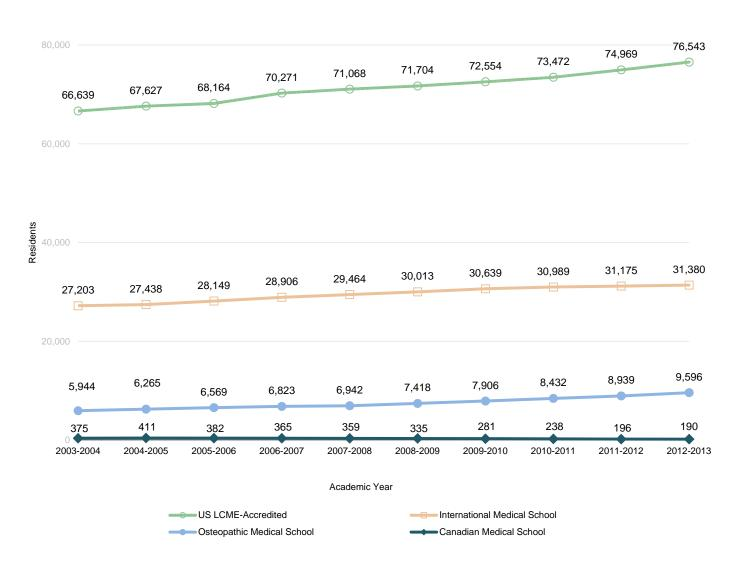
Mean Number of Residents per Program, by Academic Year



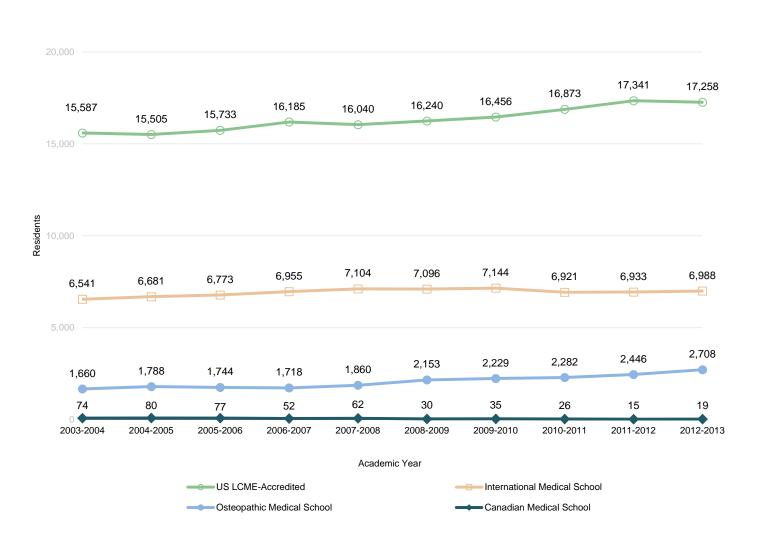
Number of Residents Completing All Accredited Training, by Academic Year

Note: Resident completion status is not available until one year after academic year data are reported; therefore, resident completion data for 2012-2013 will not be available until the 2013-2014 Data Resource Book is published.





Note: Not shown are those graduates for which the specific U.S. medical school is unknown. This number has been fewer than 20 per year for the past five years.

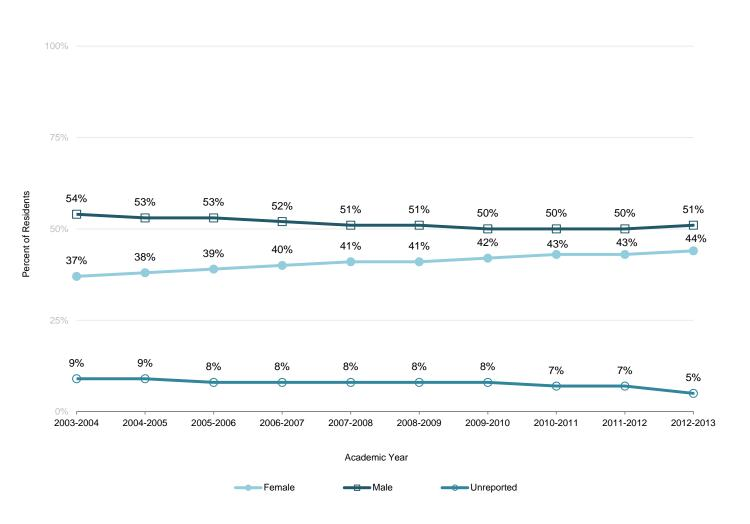


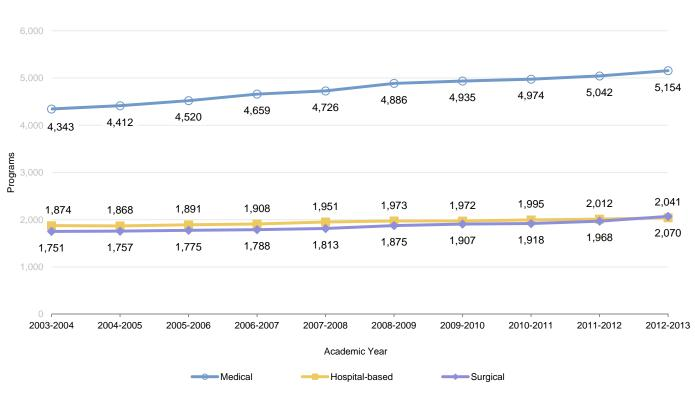
Number of Residents Entering the Pipeline, by Medical School Type and Academic Year

Note: Not shown are those graduates for which the specific U.S. medical school is unknown. This number has been fewer than 10 per year for the past five years.

#### ACGME Data Resource Book Academic Year 2012-2013

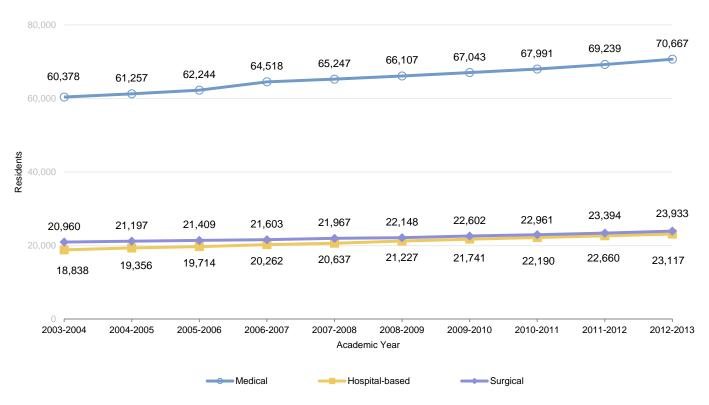
## Percent of Residents, by Sex and Academic Year



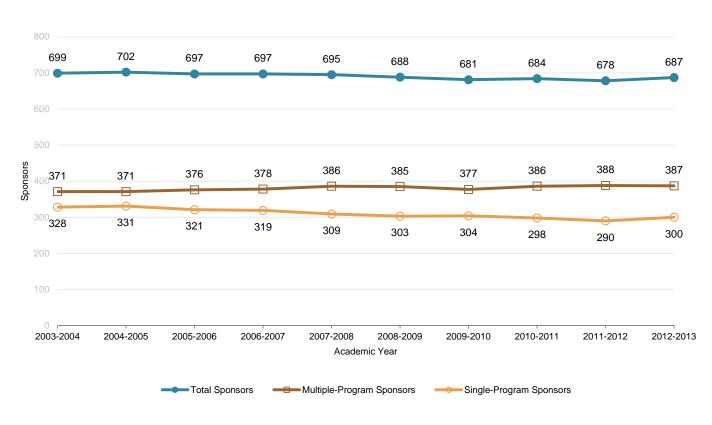


#### Number of Programs, by Specialty Group and Academic Year

## Number of Residents, by Specialty Group and Academic Year

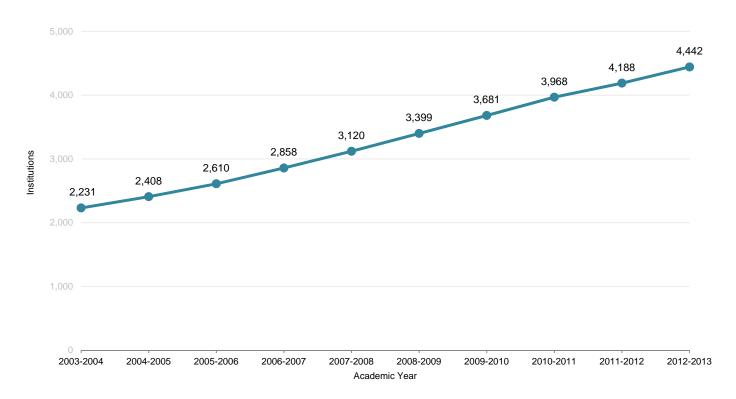


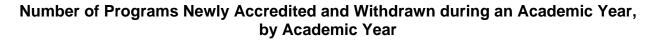
Note: See the Explanation of Terms for definitions of specialty groups. Beginning in the 2010-2011 Data Resource Book, physical medicine and rehabilitation and related subspecilaites were defined as a 'Medical' specialty for all years; in previous versions, they were defined as a 'Hosptial-based' specialty.

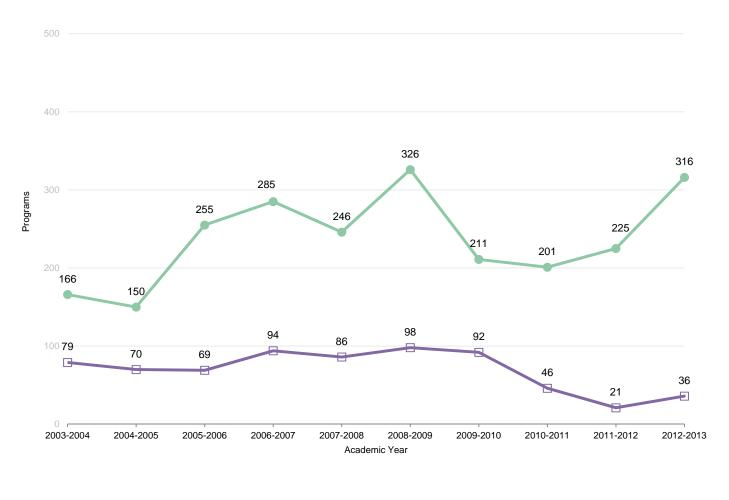


## Number of Sponsoring Institutions, by Academic Year

## Number of Unique Participating Institutions Where Residents Rotate, by Academic Year

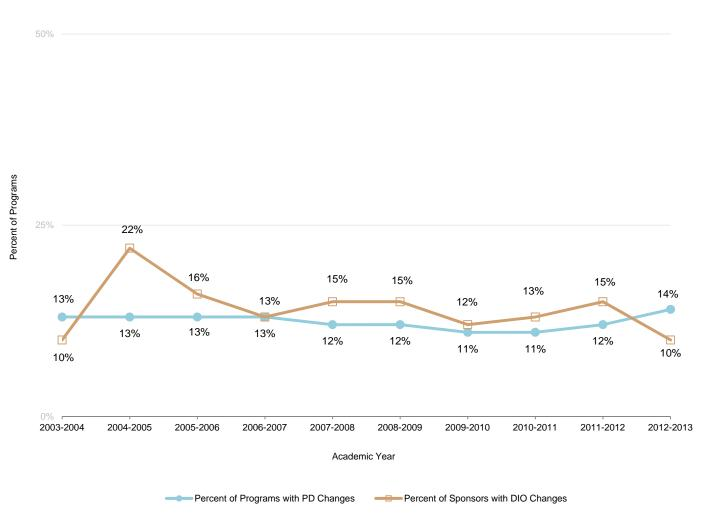






New Programs 
Withdrawn Programs

# Percent of Programs with at Least One Program Director Change and Sponsors with at Least One DIO Change, by Academic Year



## Number of Programs and Residents, by Academic Year and Specialty and Subspecialty

	2008-2009		200	9-2010		mic Year D-2011	201	-2012	201	2-2013
	Prgs	Res	Prgs Res		Prgs Res		Prgs	Res	Prgs	Res
Specialty	#	#	#	#	#	#	#	#	#	#
OVERALL	8,734	109,482	8,814	111,386	8,887	113,142	9,022	115,293	9,265	117,717
Allergy and immunology	74	292	73	292	73	298	72	293	73	289
Anesthesiology	131	5,399	132	5,491	131	5,666	132	5,719	132	5,848
- Adult cardiothoracic anesthesiology	44	109	47	119	52	144	56	153	58	165
- Critical care medicine	47	80	46	82	48	83	48	104	51	131
- Obstetric anesthesiology									13	19
- Pain medicine	94	286	91	285	93	288	92	292	97	305
- Pediatric anesthesiology	45	136	46	138	46	162	46	185	46	185
Colon and rectal surgery	47	77	49	82	52	86	52	87	55	90
Dermatology	111	1,123	112	1,148	114	1,172	114	1,214	114	1,240
- Dermatopathology	54	80	54	90	54	91	54	87	53	85
- Procedural dermatology	36	34	39	40	44	42	47	48	54	58
Emergency medicine	149	4,763	155	4,950	155	5,190	159	5,388	160	5,590
- Emergency medical services									10	8
<ul> <li>Medical toxicology</li> </ul>	24	48	24	51	24	47	28	47	27	55
<ul> <li>Pediatric emergency medicine</li> </ul>	21	59	21	61	21	59	20	70	20	80
- Sports medicine	5	7	5	8	5	7	4	7	4	9
- Undersea and hyperbaric medicine	5	4	6	7	6	8	6	7	6	7
Family medicine	458	9,651	450	9,608	451	9,764	452	9,900	460	10,060
- Geriatric medicine	40	63	42	62	45	65	42	57	41	64
<ul> <li>Hospice and palliative medicine</li> </ul>	46	78	63	120	73	141	79	170	89	182
- Sports medicine	102	157	107	164	110	170	111	171	113	181
Internal medicine	382	22,477	380	22,659	380	22,751	380	23,144	385	23,597
- Advanced heart failure and transplant cardiology									25	35
- Cardiovascular disease	180	2,415	180	2,444	183	2,493	187	2,521	187	2,548
<ul> <li>Clinical cardiac electrophysiology</li> </ul>	97	170	96	174	98	155	101	172	103	150
- Critical care medicine	32	154	33	171	33	186	34	195	34	199
<ul> <li>Endocrinology, diabetes, and metabolism</li> </ul>	126	534	125	536	127	547	129	571	132	581
- Gastroenterology	154	1,319	156	1,357	155	1,376	158	1,397	160	1,428
- Geriatric medicine	105	284	107	279	105	266	104	257	104	256
- Hematology	8	38	7	33	5	32	4	27	3	20
<ul> <li>Hematology and oncology</li> </ul>	128	1,392	132	1,414	132	1,450	134	1,485	135	1,552
<ul> <li>Infectious disease</li> </ul>	144	707	145	728	144	722	144	732	147	751
<ul> <li>Interventional cardiology</li> </ul>	134	291	134	287	135	290	137	287	141	302
- Nephrology	142	850	142	869	141	892	143	886	147	900
- Oncology	18	106	16	104	14	97	14	93	13	85
<ul> <li>Pulmonary disease</li> </ul>	22	79	21	78	20	80	20	77	21	83
<ul> <li>Pulmonary disease &amp; critical care medicine</li> </ul>	135	1,285	135	1,331	134	1,379	137	1,427	138	1,489
- Rheumatology	109	397	108	398	108	410	112	414	111	424
- Sleep medicine	68	130	72	146	71	149	74	148	74	154
<ul> <li>Transplant hepatology</li> </ul>	27	19	27	22	32	22	36	25	36	32
Medical genetics	49	79	51	82	51	81	50	73	49	79
<ul> <li>Molecular genetic pathology</li> </ul>	27	27	30	35	31	34	33	38	34	44
<ul> <li>Medical biochemical genetics</li> </ul>	4	4	5	1	8	2	11	5	11	6
Neurological surgery	99	857	100	1,112	101	1,133	101	1,179	102	1,212

#### ACGME Data Resource Book Academic Year 2012-2013

# Number of Programs and Residents, by Academic Year and Specialty and Subspecialty (continued)

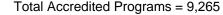
2008-2009         2009-2010         2010-2011         2011-2012         2012           Prgs         Res         Prgs         Res	2013 Res # 2,139 308 238
Specialty         #	# 2,139 308 238
Neurology         126         1,795         126         1,892         126         1,994         128         2,080         130           - Child neurology         69         283         69         294         68         273         68         289         70	2,139 308 238
- Child neurology 69 283 69 294 68 273 68 289 70	308 238
	238
- Clinical neurophysiology 91 198 91 214 92 234 94 217 95	
- Endovascular surgical neuroradiology 1 2 1 2 2 3 2 4 2	2
- Neuromuscular medicine 21 31 24 29 26 34 31 41 34	45
- Neurodevelopmental disabilities 8 13 9 19 9 22 9 19 9	18
- Vascular neurology         65         50         65         66         67         65         72         77         75           Nuclear medicine         56         149         56         166         54         155         54         136         50	94
	120
	4,993
- Female pelvic medicine and reconstructive surgery         .         <	75 1,417
Or https://www.comparison.com/	1,417
Ophthalmic plastic and reconstructive surgery         1         5         4         5         5           Orthopaedic surgery         153         3,328         155         3,388         152         3,437         153         3,484         154	3,523
- Adult reconstructive orthopaedics 20 36 21 42 21 39 21 39 21	3,523 42
- Foot and ankle orthopaedics 9 20 10 19 10 19 9 16 8	42 17
- Hand surgery 56 118 58 125 58 122 60 128 60	128
- Musculoskeletal oncology 10 15 10 15 11 11 11 15 11	120
- Orthopaedic sports medicine 88 201 93 204 97 209 95 216 96	223
- Orthopaedic surgery of the spine 13 32 16 34 18 40 18 38 17	32
- Orthopaedic trauma 7 14 10 17 11 18 10 18 10	16
- Pediatric orthopaedics 21 29 23 34 22 36 22 35 24	35
Otolaryngology         103         1,407         103         1,424         103         1,442         105         1,465         105	1,472
- Neurotology 15 22 16 25 17 23 17 26 18	28
- Pediatric otolaryngology 7 12 8 15 11 16 15 22 19	24
Pathology-anatomic and clinical 149 2,349 149 2,389 147 2,383 145 2,373 143	2,340
- Blood banking/transfusion medicine 47 46 46 49 46 39 47 47 48	50
- Chemical pathology 2 2 2 0 2 1 2 0 2	0
- Cytopathology 85 136 88 133 90 139 91 138 92	139
- Forensic pathology 38 36 37 47 37 42 36 43 34	33
- Hematology 78 116 81 125 82 128 83 133 85	133
- Medical microbiology 13 11 12 7 12 8 13 8 13	9
- Neuropathology 35 44 33 36 34 40 32 41 33	40
- Pediatric pathology 24 25 22 25 23 25 23 27	18
- Selective pathology 58 130 57 137 64 139 67 148 69	151
Pediatrics 194 8,159 195 8,209 198 8,293 198 8,460 199	8,669
- Adolescent medicine 26 66 26 60 26 72 26 66 28	77
- Child abuse pediatrics	31
- Neonatal-perinatal medicine 98 607 97 637 96 641 96 645 97	661
- Pediatric cardiology 51 326 50 356 53 378 54 387 55	401
- Pediatric critical care medicine 61 350 60 367 63 385 63 403 62	410
- Pediatric emergency medicine 47 268 48 281 49 306 49 319 51	331
- Pediatric endocrinology 67 230 67 229 67 240 67 242 67	253
- Pediatric gastroenterology 54 222 54 233 55 250 56 263 57	269
- Pediatric hematology/oncology 66 378 68 401 67 400 65 423 68	442
- Pediatric infectious diseases         61         170         62         179         60         180         61	185
- Pediatric nephrology 38 103 39 119 39 122 39 127 40	122

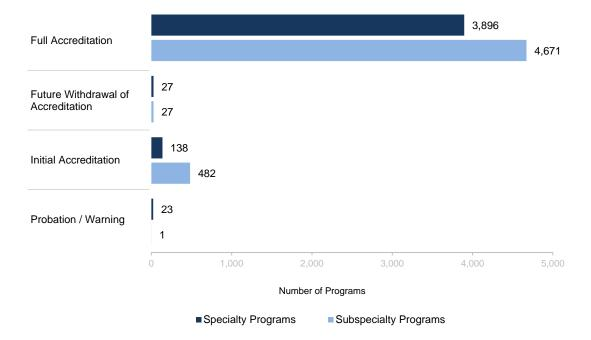
# Number of Programs and Residents, by Academic Year and Specialty and Subspecialty (continued)

					Academ	ic Year				
	2008-	2009	2009	-2010		-2011	2011	-2012	2012	-2013
	Prgs	Res	Prgs	Res	Prgs	Res	Prgs	Res	Prgs	Res
Specialty	#	#	#	#	#	#	#	#	#	#
- Pediatric pulmonology	48	137	48	141	49	144	49	153	50	160
- Pediatric rheumatology	28	71	28	73	30	78	30	78	33	73
- Pediatric sports medicine	9	13	9	15	9	16	13	20	14	22
- Developmental-behavioral pediatrics	37	70	37	70	34	87	34	90	36	99
- Pediatric transplant hepatology	3	2	4	3	5	4	5	4	6	4
Physical medicine and rehabilitation	80	1,214	79	1,237	77	1,258	77	1,270	77	1,250
- Neuromuscular medicine	1	0							1	1
- Pediatric rehabilitation	14	13	15	17	14	15	18	20	16	18
- Spinal cord injury medicine	19	12	19	18	18	13	18	13	18	13
- Sports medicine			5	5	8	8	11	14	12	13
Plastic surgery	89	353	75	353	71	348	71	343	71	346
Plastic surgery - integrated	30	312	30	335	31	354	45	380	49	431
- Craniofacial surgery	4	3	5	5	4	5	5	3	7	5
- Hand surgery	14	18	14	18	15	18	15	20	16	22
Preventive medicine	72	316	70	303	73	299	73	316	73	344
- Medical toxicology	2	7	2	9	2	6	2	5	2	3
- Undersea and hyperbaric medicine	1	2	1	2	2	3	2	4	2	2
Psychiatry	182	4,800	184	4,848	182	4,952	182	4,997	184	5,034
<ul> <li>Addiction psychiatry</li> </ul>	43	49	45	57	45	67	45	62	45	67
- Child and adolescent psychiatry	122	781	124	810	122	807	124	834	124	855
- Forensic psychiatry	42	69	44	81	40	69	38	72	36	70
- Geriatric psychiatry	58	63	58	64	56	57	54	64	55	67
- Psychosomatic medicine	44	52	48	58	53	60	54	79	53	53
Radiation oncology	81	595	81	615	84	612	87	666	87	676
Radiology-diagnostic	188	4,490	187	4,556	187	4,584	187	4,650	186	4,652
- Abdominal radiology	12	44	11	44	10	42	10	43	10	49
- Cardiothoracic radiology	2	3	2	2						
- Endovascular surgical neuroradiology	3	5	3	5	3	6	3	5	3	7
- Musculoskeletal radiology	13	26	13	33	14	33	14	35	14	32
- Neuroradiology	85	231	86	241	86	244	85	237	85	252
- Nuclear radiology	24	8	21	10	19	11	19	18	19	16
- Pediatric radiology	46	58	46	74	46	73	46	91	46	92
- Vascular and interventional radiology	93	164	91	185	91	205	92	224	92	244
Surgery	250	7,340	248	7,268	246	7,357	249	7,480	250	7,590
<ul> <li>Complex general surgical oncology</li> </ul>									16	73
- Hand surgery	1	6	1	8	1	7	1	8	1	7
- Pediatric surgery	37	70	38	71	38	72	41	77	44	80
- Surgical critical care	94	154	97	152	96	157	102	182	107	194
- Vascular surgery	97	238	101	245	102	251	105	246	104	243
- Vascular surgery - integrated	12	17	24	40	26	60	36	96	42	135
Thoracic surgery	77	223	72	219	69	223	68	216	66	213
- Congenital cardiac surgery	9	5	10	6	10	6	11	6	11	7
Thoracic surgery - integrated	3	5	9	11	10	25	17	41	18	63
Urology	119	1,035	120	1,043	122	1,079	122	1,105	123	1,131
<ul> <li>Female pelvic medicine and reconstructive surgery</li> </ul>		.,000		1,040				.,100	9	20
<ul> <li>Pediatric urology</li> </ul>	23	21	24	25	26	16	25	19	25	20
Transitional year	121	1,233	116	1,238	114	1,204	112	1,188	108	1,184
Internal medicine/Pediatrics	80	1,385	81	1,405	80	1,415	80	1,412	79	1,428
	00	1,000	01	1,-03	00	1,710	00	1,712	13	1,720



# Accreditation Statuses of Currently Accredited Programs Total Accredited Programs = 9,265





## Percent of Programs, by Specialty and Level of Performance as Indicated by RRC Action

Specialty	# of Programs					Lev	el of P	erform	ance			
OVERALL	4,020	6%		16%								78%
Allergy and immunology	73	5%	11%									84%
Anesthesiology	128	6%	11%									83%
Colon and rectal surgery	53		13%		2	3%						64%
Dermatology	114	4%	10%									86%
Emergency medicine	159	1 <mark>%</mark>	18%									81%
Family medicine	455	6%	1	5%								79%
Internal medicine	378	6%	11%									84%
Internal medicine/Pediatrics <sup>1</sup>	78	5%	13%									82%
Medical genetics	47	2 <mark>%</mark>	15%									83%
Neurological surgery	101	10	%		20%							70%
Neurology	129	2 <mark>%</mark>	13%									85%
Nuclear medicine	47	4%	13%									83%
Obstetrics and gynecology	242	1	2%		19%							70%
Ophthalmology	117	8%		2	21%							71%
Orthopaedic surgery	154	6%	1	5%								79%
Otolaryngology	104	10	%		2	6%						64%
Pathology-anatomic and clinical	140	9%		15%								76%
Pediatrics	197	4%	1	7%								80%
Physical medicine and rehabilitation	77	6%			23%							70%
Plastic surgery	71	<mark>3%</mark>		20%								77%
Plastic surgery - integrated	47	2 <mark>%</mark>			28%							70%
Preventive medicine	70	9%				29%						63%
Psychiatry	182	4%	12%									84%
Radiation oncology	86	5%	15%									80%
Radiology-diagnostic	183	2 <mark>% 7</mark>	%									91%
Surgery	247	10	%		24%	6						66%
Thoracic surgery	63		199	%			27%					54%
Thoracic surgery - integrated	17									7	6%	24%
Transitional year	104	4% <mark>4</mark> '	<mark>%</mark>									92%
Urology	120	3%	17%									81%
Vascular surgery - integrated	37						43%					54%
	C	)%		:	25%			50%			75%	100%
						Pe	rcentag	je				
				Lo	w	M	edium		High			

<sup>1</sup>Internal medicine/Pediatrics is a relatively new specialty. Note: RRC level of performance categories are defined as follows:

Low - less than or equal to 2 year cycle length or unfavorable accreditation status

Medium - greater than 2 and less than or equal to 3 year cycle length

High - greater than 3 year cycle length with no adverse actions.

Excluded are 64 programs that will be voluntarily withdrawing or have a status of initial accreditation.

#### ACGME Data Resource Book Academic Year 2012-2013

## Accreditation Statues of Currently Accredited Programs, by Specialty and Subspecialty

	Accreditation Status									
	Total	Full Accre	editation	Init Accred		Probation / Warning		Future Withdrawal		
Specialty	Programs	#	%	#	%	#	%	#	%	
OVERALL	9,265	8,567	92%	620	7%	24	0%	54	1%	
Allergy and immunology	73	71	97%	2	3%					
Anesthesiology	132	128	97%	3	2%		.	1	1%	
<ul> <li>Adult cardiothoracic anesthesiology</li> </ul>	58	51	88%	7	12%					
- Critical care medicine	51	45	88%	6	12%		.			
- Obstetric Anesthesiology	13	1	8%	12	92%					
- Pain medicine	97	86	89%	11	11%		.			
- Pediatric anesthesiology	46	45	98%				.	1	2%	
Colon and rectal surgery	55	49	89%	5	9%	1	2%			
Dermatology	114	111	97%	1	1%	1	1%	1	1%	
- Dermatopathology	53	51	96%	2	4%					
- Procedural dermatology	54	39	72%	14	26%		.	1	2%	
Emergency medicine	160	152	95%	8	5%					
- Emergency medical services	10			10	100%					
- Medical toxicology	27	22	81%	4	15%		.	1	4%	
- Pediatric emergency medicine	20	18	90%	2	10%		.			
- Sports medicine	4	4	100%							
- Undersea and hyperbaric medicine	6	5	83%	1	17%					
Family medicine	460	438	95%	17	4%	3	1%	2	0%	
- Geriatric medicine	41	39	95%	2	5%	Ũ		-	070	
<ul> <li>Hospice and palliative medicine</li> </ul>	89	64	72%	25	28%	•		•	•	
- Sports medicine	113	98	87%	14	12%	•	:	1	1%	
Internal medicine	385	375	97%	9	2%	•		1	0%	
<ul> <li>Advanced heart failure and transplant cardiology</li> </ul>	25	010	0170	25	100%	•		•	070	
- Cardiovascular disease	187	179	96%	8	4%	•	:	•	•	
- Clinical cardiac electrophysiology	103	96	93%	7	7%			•	•	
- Critical care medicine	34	32	94%	2	6%	•	•	•	•	
- Endocrinology, diabetes, and metabolism	132	127	94 % 96%	5	4%	•	•	•	•	
- Gastroenterology	160	155	90 <i>%</i> 97%	5	3%	•	•	•	•	
- Gastroenterology - Geriatric medicine	100	101	97 <i>%</i> 97%	3	3%	•	•	•	•	
				5	370		•	•		
- Hematology	3	3	100%			•	•	•		
- Hematology and oncology	135	130	96% 97%	5	4%	•	•		10/	
- Infectious disease	147	142		4	3%	•	•	1	1%	
- Interventional cardiology	141	135	96%	6	4%	•	•			
- Nephrology	147	138	94%	8	5%	•	•	1	1%	
- Oncology	13	9	69%	2	15%	•	•	2	15%	
- Pulmonary disease	21	18	86%	2	10%		•	1	5%	
- Pulmonary disease and critical care medicine	138	133	96%	5	4%		·	•		
- Rheumatology	111	107	96%	4	4%	•	·			
- Sleep medicine	74	66	89%	6	8%	•	·	2	3%	
- Transplant hepatology	36	30	83%	6	17%	•		•		
Medical genetics	49	46	94%	1	2%			2	4%	
- Molecular genetic pathology	34	31	91%	3	9%	•	·			
- Medical biochemical genetics	11	7	64%	3	27%			1	9%	
Neurological surgery	102	98	96%	3	3%	1	1%			
- Endovascular surgical neuroradiology	2	1	50%	1	50%					

### Accreditation Statues of Currently Accredited Programs, by Specialty and Subspecialty (continued)

	Accreditation Status									
	Total	Full Accreditation		Initial Accreditation		Probation / Warning		Fut Withd		
Specialty	Programs	#	%	#	%	#	%	#	%	
Neurology	130	125	96%	5	4%					
- Child neurology	70	68	97%	2	3%					
<ul> <li>Clinical neurophysiology</li> </ul>	95	91	96%	4	4%	•				
<ul> <li>Endovascular surgical neuroradiology</li> </ul>	2	2	100%	•		•				
- Neuromuscular medicine	34	25	74%	9	26%				-	
<ul> <li>Neurodevelopmental disabilities</li> </ul>	9	8	89%					1	11%	
- Vascular neurology	75	66	88%	9	12%				-	
Nuclear medicine	50	46	92%	1	2%			3	6%	
Obstetrics and gynecology	243	240	99%	2	1%	1	0%			
- Female pelvic medicine and reconstructive surgery	44			44	100%					
Ophthalmology	117	116	99%			1	1%			
- Ophthalmic plastic and reconstructive surgery	5			5	100%					
Orthopaedic surgery	154	152	99%	2	1%					
- Adult reconstructive orthopaedics	21	20	95%					1	5%	
- Foot and ankle orthopaedics	8	7	88%		.		.	1	13%	
- Hand surgery	60	57	95%	3	5%		.			
- Musculoskeletal oncology	11	11	100%				.			
- Orthopaedic sports medicine	96	89	93%	5	5%			2	2%	
<ul> <li>Orthopaedic surgery of the spine</li> </ul>	17	16	94%	1	6%		.			
- Orthopaedic trauma	10	10	100%							
- Pediatric orthopaedics	24	21	88%	2	8%			1	4%	
Otolaryngology	105	103	98%	2	2%					
- Neurotology	18	17	94%	1	6%					
- Pediatric otolaryngology	19	8	42%	11	58%					
Pathology-anatomic and clinical	143	139	97%	1	1%	1	1%	2	1%	
<ul> <li>Blood banking/transfusion medicine</li> </ul>	48	44	92%	3	6%			1	2%	
- Chemical pathology	2	2	100%							
- Cytopathology	92	89	97%	3	3%					
- Forensic pathology	34	34	100%	Ū	0,0	•			-	
- Hematology	85	80	94%	4	5%	•		1	1%	
- Medical microbiology	13	11	85%	2	15%	•		•	. , 0	
- Neuropathology	33	31	94%	2	6%					
- Pediatric pathology	27	22	81%	5	19%	-		-	-	
- Selective pathology	69	63	91%	5	7%			1	1%	
Pediatrics	199	191	96%	4	2%	2	1%	2	1%	
- Adolescent medicine	28	26	93%	2	7%	2		2	170	
- Child abuse pediatrics	22	3	14%	19	86%	•		•		
- Neonatal-perinatal medicine	97	95	98%	1	1%	•	:	1	1%	
- Pediatric cardiology	55	52	95%	3	5%	•			170	
<ul> <li>Pediatric cardiology</li> <li>Pediatric critical care medicine</li> </ul>	62	60	97%	2	3%	•	•	•	•	
<ul> <li>Pediatric chical care medicine</li> <li>Pediatric emergency medicine</li> </ul>	51	48	97 % 94%	2	5 % 6%	•	•	•		
<ul> <li>Pediatric emergency medicine</li> <li>Pediatric endocrinology</li> </ul>	67	40 67	94 <i>%</i> 100%	5	0 /0	•	•	•		
<ul> <li>Pediatric endocrinology</li> <li>Pediatric gastroenterology</li> </ul>	57	55	96%	2	4%	•	•	•		
<ul> <li>Pediatric gastroenterology</li> <li>Pediatric hematology/oncology</li> </ul>	68	55 64	90% 94%	2	4%	•	•	1	1%	
<ul> <li>Pediatric rientatology/oncology</li> <li>Pediatric infectious diseases</li> </ul>	60 61	64 60	94% 98%		4% 2%	•	•	I	I 70	
<ul> <li>Pediatric infectious diseases</li> <li>Pediatric nephrology</li> </ul>	40	60 39	98% 98%	1 1	2% 3%	•	•	•	•	

### Accreditation Statues of Currently Accredited Programs, by Specialty and Subspecialty (continued)

				A	ccreditatio	on Status			
	Tatal	Fi Accred		Ini Accrec		Probation / Warning		Futu Withdr	
Specialty	Total Programs	#	%	#	%	#	%	#	%
- Pediatric pulmonology	50	47	94%	3	6%				
- Pediatric rheumatology	33	29	88%	4	12%		.		
- Pediatric sports medicine	14	10	71%	4	29%		.		
- Developmental-behavioral pediatrics	36	32	89%	3	8%		.	1	3%
- Pediatric transplant hepatology	6	4	67%	2	33%				
Physical medicine and rehabilitation	77	76	99%	1	1%				
- Neuromuscular medicine	1	1	100%						
- Pediatric rehabilitation	16	12	75%	4	25%				
- Spinal cord injury medicine	18	18	100%				.		
- Sports medicine	12	6	50%	6	50%		.		
Plastic surgery	71	68	96%	2	3%	1	1%		
Plastic surgery - integrated	49	38	78%	11	22%				
- Craniofacial surgery	7	4	57%	3	43%				
- Hand surgery	16	13	81%	2	13%			1	6%
Preventive medicine	73	65	89%	5	7%	1	1%	2	3%
- Medical toxicology	2	2	100%		. , .		. , .	_	0,0
- Undersea and hyperbaric medicine	2	- 1	50%	1	50%				
Psychiatry	184	178	97%	4	2%	1	1%	1	1%
- Addiction psychiatry	45	43	96%	2	4%	•		•	170
- Child and adolescent psychiatry	124	121	98%	2	2%	•		1	1%
- Forensic psychiatry	36	35	97%	1	3%	•	•	'	170
- Geriatric psychiatry	55	52	95%	3	5%	•	•		
- Psychosomatic medicine	53	45	85%	7	13%	•	•	1	2%
Radiation oncology	87	81	93%	3	3%	1	1%	2	2%
Radiology-diagnostic	186	183	93 <i>%</i> 98%	5	570	1	170	3	2%
- Abdominal radiology	10	103	100%	•	•	•	•	3	2 /0
<ul> <li>Endovascular surgical neuroradiology</li> </ul>	3	3	100%	•	•	•	•	•	•
	14	13	93%	1	7%	•	•		•
- Musculoskeletal radiology	85					•	•		•
- Neuroradiology		83	98%	2	2% 5%	•	•	•	•
- Nuclear radiology	19	18	95%	1	5%	•	•	•	•
- Pediatric radiology	46	46	100%			•	•	•	•
- Vascular and interventional radiology	92	91	99%	1	1%			•	•
Surgery	250	238	95%	7	3%	5	2%	•	•
- Complex general surgical oncology	16			16	100%	•	•	•	•
- Hand surgery	1	1	100%					•	•
- Pediatric surgery	44	37	84%	6	14%	1	2%		
- Surgical critical care	107	97	91%	10	9%	•	·		
- Vascular surgery	104	99	95%	5	5%	•			
- Vascular surgery - integrated	42	24	57%	18	43%			÷	
Thoracic surgery	66	58	88%	4	6%	3	5%	1	2%
- Congenital cardiac surgery	11	8	73%	3	27%		•		
Thoracic surgery - integrated	18	7	39%	10	56%	·	•	1	6%
Urology	123	118	96%	5	4%	•		•	
<ul> <li>Female pelvic medicine and reconstructive surgery</li> </ul>	9	•	.	9	100%	•	·	•	•
- Pediatric urology	25	21	84%	4	16%		•	•	
Transitional year	108	104	96%	2	2%			2	2%
Internal medicine/Pediatrics	79	78	99%				.	1	1%

### Number of Newly Accredited Programs during the Academic Year, by Specialty and Subspecialty

Specialty	Number of Programs	New Accreditations	Percent of Specialty	Percent of All New Accreditations
OVERALL	9,265	316	3.4%	100.0%
Allergy and immunology	73	1	1.4%	0.3%
Anesthesiology	132	1	0.8%	0.3%
<ul> <li>Adult cardiothoracic anesthesiology</li> </ul>	58	2	3.4%	0.6%
- Critical care medicine	13	12	92.3%	3.8%
<ul> <li>Obstetric anesthesiology</li> </ul>	51	2	3.9%	0.6%
- Pain medicine	97	6	6.2%	1.9%
- Pediatric anesthesiology	46			
Colon and rectal surgery	55	3	5.5%	0.9%
Dermatology	114			
- Dermatopathology	53	1	1.9%	0.3%
- Procedural dermatology	54	9	16.7%	2.8%
Emergency medicine	160	1	0.6%	0.3%
- Emergency medical services	10	10	100.0%	3.2%
- Medical toxicology	27			
- Pediatric emergency medicine	20			
- Sports medicine	4			
- Undersea and hyperbaric medicine	6			
Family medicine	460	13	2.8%	4.1%
- Geriatric medicine	41			
- Hospice and palliative medicine	89	10	11.2%	3.2%
- Sports medicine	113	7	6.2%	2.2%
Internal medicine	385	6	1.6%	1.9%
- Advanced heart failure and transplant cardiology	25	25	100.0%	7.9%
- Cardiovascular disease	187	2	1.1%	0.6%
- Clinical cardiac electrophysiology	103	2	1.9%	0.6%
- Critical care medicine	34	-	1.070	0.070
<ul> <li>Endocrinology, diabetes, and metabolism</li> </ul>	132	3	2.3%	0.9%
- Gastroenterology	160	2	1.3%	0.6%
- Geriatric medicine	100	1	1.0%	0.3%
- Hematology	3	•	1.070	0.070
<ul> <li>Hematology and oncology</li> </ul>	135	2	1.5%	0.6%
- Infectious disease	133	3	2.0%	0.9%
- Interventional cardiology	141	3 4	2.8%	1.3%
- Nephrology	141	6	2.0 <i>%</i> 4.1%	1.3%
- Oncology	13	0	4.170	1.9%
	21	1	4.8%	0.3%
- Pulmonary disease				
- Pulmonary disease and critical care medicine	138	1	0.7%	0.3%
- Rheumatology	111	•		
- Sleep medicine	74	•		
- Transplant hepatology	36	1	2.8%	0.3%
Medical genetics	49	1	2.0%	0.3%
- Molecular genetic pathology	34	1	2.9%	0.3%
- Medical biochemical genetics	11			
Neurological surgery - Endovascular surgical neuroradiology	102 2	1	1.0%	0.3%

Note: Only new accreditations occurring during the academic year are counted in this table. Highlighted specialties represent specialties that lead to initial board certification, classified as GME pipeline. Asterisks (\*) indicate specialties and subspecialties added within the last five years.

### Number of Newly Accredited Programs during the Academic Year, by Specialty and Subspecialty (continued)

Specialty	Number of Programs	New Accreditations	Percent of Specialty	Percent of All Accreditatio
Neurology	130	2	1.5%	0.6%
- Child neurology	70	2	2.9%	0.6%
- Clinical neurophysiology	95	1	1.1%	0.3%
- Endovascular surgical neuroradiology	2			
- Neuromuscular medicine	34	4	11.8%	1.3%
<ul> <li>Neurodevelopmental disabilities</li> </ul>	9			
- Vascular neurology	75	3	4.0%	0.9%
Nuclear medicine	50	1	2.0%	0.3%
Obstetrics and gynecology	243	2	0.8%	0.6%
- Female pelvic medicine and reconstructive surgery	44	44	100.0%	13.9%
Ophthalmology	117			
<ul> <li>Ophthalmic plastic and reconstructive surgery</li> </ul>	5			
Orthopaedic surgery	154	1	0.6%	0.3%
<ul> <li>Adult reconstructive orthopaedics</li> </ul>	21			
<ul> <li>Foot and ankle orthopaedics</li> </ul>	8			
- Hand surgery	60	•		
<ul> <li>Musculoskeletal oncology</li> </ul>	11	•		
<ul> <li>Orthopaedic sports medicine</li> </ul>	96	3	3.1%	0.9%
<ul> <li>Orthopaedic surgery of the spine</li> </ul>	17	•		
- Orthopaedic trauma	10	•		
- Pediatric orthopaedics	24	2	8.3%	0.6%
Otolaryngology	105	•	•	•
- Neurotology	18	1	5.6%	0.3%
- Pediatric otolaryngology	19	4	21.1%	1.3%
Pathology-anatomic and clinical	143	1	0.7%	0.3%
- Blood banking/transfusion medicine	48	1	2.1%	0.3%
- Chemical pathology	2			
- Cytopathology	92	1	1.1%	0.3%
- Forensic pathology	34			
- Hematology	85	2	2.4%	0.6%
- Medical microbiology	13	÷		
- Neuropathology	33	1	3.0%	0.3%
- Pediatric pathology	27 69	2 3	7.4% 4.3%	0.6% 0.9%
- Selective pathology	199	3 1	4.3% 0.5%	0.3%
Pediatrics - Adolescent medicine		_		
Child abuse pediatrics	28 22	2 8	7.1% 36.4%	0.6% 2.5%
Neonatal-perinatal medicine	97	8 1	1.0%	0.3%
Pediatric cardiology	55	1	1.8%	0.3%
Pediatric critical care medicine	55 62	I	1.0 /0	0.5%
Pediatric emergency medicine	51	2	3.9%	0.6%
<ul> <li>Pediatric enlegency medicine</li> <li>Pediatric endocrinology</li> </ul>	67	۲	5.370	0.076
Pediatric gastroenterology	57	1	1.8%	0.3%
<ul> <li>Pediatric gastroenerology</li> <li>Pediatric hematology/oncology</li> </ul>	68	3	4.4%	0.9%
<ul> <li>Pediatric infectious diseases</li> </ul>	61	1	1.6%	0.3%
- Pediatric nephrology	40	1	2.5%	0.3%

Note: Only new accreditations occurring during the academic year are counted in this table. Highlighted specialties represent specialties that lead to initial board certification, classified as GME pipeline. Asterisks (\*) indicate specialties and subspecialties added within the last five years.

### Number of Newly Accredited Programs during the Academic Year, by Specialty and Subspecialty (continued)

Specialty	Number of Programs	New Accreditations	Percent of Specialty	Percent of All New Accreditations
- Pediatric pulmonology	50	1	2.0%	0.3%
- Pediatric rheumatology	33	3	9.1%	0.9%
- Pediatric sports medicine	14	1	7.1%	0.3%
<ul> <li>Developmental-behavioral pediatrics</li> </ul>	36	2	5.6%	0.6%
<ul> <li>Pediatric transplant hepatology</li> </ul>	6	1	16.7%	0.3%
Physical medicine and rehabilitation	77	1	1.3%	0.3%
- Neuromuscular medicine	1			
- Pediatric rehabilitation	16			
- Spinal cord injury medicine	18			
- Sports medicine	12	1	8.3%	0.3%
Plastic surgery	71	1	1.4%	0.3%
Plastic surgery - integrated	49	4	8.2%	1.3%
- Craniofacial surgery	7	2	28.6%	0.6%
- Hand surgery	16	1	6.3%	0.3%
Preventive medicine	73	•	0.070	0.070
- Medical toxicology	2	•	•	
- Undersea and hyperbaric medicine	2	•	•	•
Psychiatry	184	2	1.1%	0.6%
- Addiction psychiatry	45	-	1.170	0.070
<ul> <li>Child and adolescent psychiatry</li> </ul>	124	•		•
- Forensic psychiatry	36	•	•	
- Geriatric psychiatry	55	1	1.8%	0.3%
<ul> <li>Benance psychiatry</li> <li>Psychosomatic medicine</li> </ul>	53	2	3.8%	0.5%
	87	2	3.0%	0.0%
Radiation oncology Radiology-diagnostic	186	•	•	•
- Abdominal radiology	10	•	•	•
<ul> <li>Addominal radiology</li> <li>Endovascular surgical neuroradiology</li> </ul>	3	•	•	•
	14	1	7.1%	0.3%
- Musculoskeletal radiology			1.1%	
- Neuroradiology	85	1	1.2%	0.3%
- Nuclear radiology	19	•	•	
- Pediatric radiology	46			
- Vascular and interventional radiology	92	1	1.1%	0.3%
Surgery	250	3	1.2%	0.9%
- Complex general surgical oncology	16	16	100.0%	5.1%
- Hand surgery	1			
- Pediatric surgery	44	2	4.5%	0.6%
- Surgical critical care	107	6	5.6%	1.9%
- Vascular surgery	104	2	1.9%	0.6%
- Vascular surgery - integrated	42	6	14.3%	1.9%
Thoracic surgery	66	•		
- Congenital cardiac surgery	11	1	9.1%	0.3%
Thoracic surgery - integrated	18	1	5.6%	0.3%
Urology	123	2	1.6%	0.6%
- Female pelvic medicine and reconstructive surgery	9	9	100.0%	2.8%
	05			
<ul> <li>Pediatric urology</li> <li>Transitional year</li> </ul>	25 108	•	•	•

Note: Only new accreditations occurring during the academic year are counted in this table. Highlighted specialties represent specialties that lead to initial board certification, classified as GME pipeline. Asterisks (\*) indicate specialties and subspecialties added within the last five years.

### Number of Programs with a Withdrawn Accreditation Status during the Academic Year, by Specialty and Subspecialty

Number of         Acceleration         Period to Au           OVERALL         9,265         36         0.4%         100.0%           Allergy and immunology         73         .         .         .           Anesthesiology         132         1         0.8%         2.8%           Adult cardiohoracic anesthesiology         58         .         .         .           - Critical care medicine         51         .         .         .           - Pain medicine         97         .         .         .           - Pain medicine         97         .         .         .           - Polisticir anesthesiology         46         .         .         .           - Detraticational surgery         55         .         .         .           - Detratopathology         53         .         .         .           - Productic methology         53         .         .         .           - Productic methology         53         .         .         .           - Productic methology         10         .         .         .           - Productic methology         27         1         3.7%         2.8%           - Productic		Number of	A	Deveent of	Demonstraf All
OVERALL         9,265         36         0.4%         100.0%           Allergy and immunology         73         .         .         .           Ansthesiology         132         1         0.8%         .2.%           Child cardiothoracic anesthesiology         58         .         .         .           Child cardiothoracic anesthesiology         13         .         .         .           Obstatric anesthesiology         14         1         0.9%         2.8%           Colon and rectal surgery         55         .         .         .           Demmatology         114         1         0.9%         2.8%           Dematology         53         .         .         .         .           Dematology         54         .         .         .         .           Dematology         53         .         .         .         .         .           Dematology         54         .	Specialty	Number of Programs	Accreditation Withdrawn	Percent of Specialty	Percent of All Withdrawn
Aller grand immunology       73					
- Adult cardiothoracic anesthesiology       58       -       -         - Obstetric anesthesiology       13       -       -         - Distetric anesthesiology       46       -       -         - Pediatic anesthesiology       46       -       -         - Dematology       46       -       -         - Dematology       55       -       -         - Dematology       53       -       -         - Dematology       53       -       -         - Procedural dematology       54       -       -         - Dematopathology       53       -       -         - Procedural dematology       54       -       -         - Brengrenoy medical services       10       -       -         - Emergrenoy medical services       10       -       -         - Sports medicine       20       -       -       -         - Sports medicine       6       -       -       -         - Hospice and palliative medicine       89       -       -       -         - Sports medicine       13       1       0.9%       2.8%         - Advanced heart failure and transplant cardiology       25       -	Allergy and immunology				
- Adult cardiothoracic anesthesiology       58       -       -         - Obstetric anesthesiology       13       -       -         - Distetric anesthesiology       46       -       -         - Pediatic anesthesiology       46       -       -         - Dematology       46       -       -         - Dematology       55       -       -         - Dematology       53       -       -         - Dematology       53       -       -         - Procedural dematology       54       -       -         - Dematopathology       53       -       -         - Procedural dematology       54       -       -         - Brengrenoy medical services       10       -       -         - Emergrenoy medical services       10       -       -         - Sports medicine       20       -       -       -         - Sports medicine       6       -       -       -         - Hospice and palliative medicine       89       -       -       -         - Sports medicine       13       1       0.9%       2.8%         - Advanced heart failure and transplant cardiology       25       -	0, 0,	132		0.8%	2.8%
- Critical care medicine         51         .         .           - Obstetric anesthesiology         13         .         .           - Pedi medicine         97         .         .           - Peditatic anesthesiology         46         .         .           - Dermatolationgy         114         1         0.9%         2.8%           - Dermatopathology         53         .         .         .           - Procedural dermatology         54         .         .         .           - Emergency medical services         10         .         .         .           - Medical toxicology         27         1         3.7%         2.8%           - Emergency medicine         6         .         .         .           - Undersea and hyperbaric medicine         6         .         .         .           - Hospice and paliative medicine         89         .         .         .           - Sports medicine         13         1         0.9%         2.8%           Internal medicine         365         1         0.3%         2.8%           Cardiovascular disease         187         .         .         .           - Chrical carde medicine		58			
- Pain medicine         97         .         .         .           - Pediatric anesthesiology         46         .         .           - Dermatology         53         .         .           - Dermatopathology         53         .         .           - Procedural dermatology         54         .         .           - Emergency medicine         160         .         .           - Emergency medical services         10         .         .           - Procedural dermatology         27         1         3.7%         2.8%           - Pediatric emergency medicine         20         .         .         .           - Sports medicine         4         .         .         .         .           - Geriatric medicine         49         .         .         .         .           - Sports medicine         13         1         0.9%         2.8%           - Advanced heart faiture and transplant cardiology         25         .         .         .           - Cardiovasourd disease         187         .         .         .           - Cardiovasourd disease         187         .         .         .           - Cardiovasourd disease <td></td> <td>51</td> <td></td> <td></td> <td></td>		51			
Pediatric anesthesiology       46	- Obstetric anesthesiology	13			
Colon and rectal surgery       55	- Pain medicine	97			
Dematology         114         1         0.9%         2.8%           - Dematopathology         53         .         .           - Procedural dematology         54         .         .           Emergency medicine         160         .         .         .           - Emergency medicine services         10         .         .         .           - Medical loxicology         27         1         3.7%         2.8%           - Pediatric mergency medicine         20         .         .         .           - Sports medicine         4         .         .         .         .           - Undersea and hyperbaric medicine         41         .         .         .         .           - Hospice and palliative medicine         89         .         .         .         .         .           - Cardiovascular disease         187         .         .         .         .         .           - Cirical cardiae electrophysiology         103         .         .         .         .         .           - Cirical cardiae electrophysiology         160         .         .         .         .         .           - Cirical cardiae electrophysiology	- Pediatric anesthesiology	46			
- Dermatopathology       53       .       .         - Procedural dermatology       54       .       .         - Procedural dermatology       64       .       .         - Emergency medicine       10       .       .         - Medical toxicogy       27       1       3.7%       2.8%         - Pediatric emergency medicine       20       .       .       .         - Sports medicine       4       .       .       .         - Undersea and hyperbaric medicine       41       .       .       .         - Barnity medicine       89       .       .       .         - Hospice and palliative medicine       13       1       0.9%       2.8%         Internal medicine       385       1       0.3%       2.8%         Internal medicine       385       1       0.3%       2.8%         - Cardiovascular disease       187       .       .       .         - Cificical cardiac electrophysiology       103       .       .       .         - Cificical care medicine       34       .       .       .         - Cificical care medicine       34       .       .       .         - Cificical	Colon and rectal surgery	55			
- Procedural dermatology       54	Dermatology	114	1	0.9%	2.8%
Emergency medicine       160       .       .         - Emergency medical services       10       .       .         Medical toxicology       27       1       3.7%       2.8%         Pediatric emergency medicine       20       .       .       .         Sports medicine       4       .       .       .         Undersea and hyperbaric medicine       6       .       .       .         Family medicine       89       .       .       .       .         Sports medicine       89       .       .       .       .         Sports medicine       385       1       0.3%       2.8%         Internal medicine       385       1       0.3%       2.8%         Internal medicine       385       1       0.3%       2.8%         Cardioxacular disease       187       .       .       .         Cardioxacular diseases       187       .       .       .         Cardioxacular disease       187       .       .       .         Gardioxacular disease       187       .       .       .         Gardioxacular disease       147       .       .       .	- Dermatopathology	53			
- Emergency medical services       10       .	- Procedural dermatology	54			
- Medical toxicology       27       1       3.7%       2.8%         - Pediatric emergency medicine       20       .       .       .         - Sports medicine       6       .       .       .         - Undersea and hyperbaric medicine       6       .       .       .         - Geriatric medicine       40       2       0.4%       5.6%         - Hospice and palliative medicine       89       .       .       .         - Sports medicine       113       1       0.9%       2.8%         - Advanced heart failure and transplant cardiology       25       .       .       .         - Cardiovascular disease       187       .       .       .       .         - Cinical cardiac electrophysiology       103       .       .       .       .         - Cinical cardiac electrophysiology       160       .       .       .       .       .         - Geriatric medicine       147       .       .       .       .       .       .         - Hematology       135       .       .       .       .       .       .       .         - Interventional cardiology       131       1       0.7%       2.8% <td>Emergency medicine</td> <td>160</td> <td></td> <td></td> <td></td>	Emergency medicine	160			
- Medical toxicology       27       1       3.7%       2.8%         - Pediatric emergency medicine       20       .       .       .         - Sports medicine       6       .       .       .         - Undersea and hyperbaric medicine       6       .       .       .         - Geriatric medicine       40       2       0.4%       5.6%         - Hospice and palliative medicine       89       .       .       .         - Sports medicine       113       1       0.9%       2.8%         - Advanced heart failure and transplant cardiology       25       .       .       .         - Cardiovascular disease       187       .       .       .       .         - Cinical cardiac electrophysiology       103       .       .       .       .         - Cinical cardiac electrophysiology       160       .       .       .       .       .         - Geriatric medicine       147       .       .       .       .       .       .         - Hematology       135       .       .       .       .       .       .       .         - Interventional cardiology       131       1       0.7%       2.8% <td></td> <td>10</td> <td></td> <td></td> <td></td>		10			
Sports medicine         4         .            Undersea and hyperbaric medicine         6             Family medicine         460         2         0.4%         5.6%           Geriatric medicine         41              Hospice and palliative medicine         89              Sports medicine         113         1         0.9%         2.8%           Internal medicine         385         1         0.3%         2.8%           Advanced heart failure and transplant cardiology         25             Cardiovascular disease         187             Cilnical cardiac electrophysiology         103             Cilcical care medicine         34             Castroenterology         160             Hematology         3             Infectious disease         147             Infectious disease         114             Infectious disease         11         0.7%         2.8%		27	1	3.7%	2.8%
- Undersea and hyperbaric medicine       6       .       .         Family medicine       460       2       0.4%       5.6%         - Geriatric medicine       41       .       .       .         - Hospice and palliative medicine       89       .       .       .         - Sports medicine       113       1       0.9%       2.8%         Internal medicine       385       1       0.3%       2.8%         - Advanced heart failure and transplant cardiology       25       .       .       .         - Cardiovascular disease       187       .       .       .       .         - Cinical cardiac electrophysiology       103       .       .       .       .       .         - Cinical card metabolism       132       . <td>- Pediatric emergency medicine</td> <td>20</td> <td></td> <td></td> <td></td>	- Pediatric emergency medicine	20			
Family medicine       460       2       0.4%       5.6%         Geriatric medicine       41       .       .       .         Hospice and palliative medicine       89       .       .       .         Sports medicine       113       1       0.9%       2.8%         Internal medicine       385       1       0.3%       2.8%         - Advanced heart failure and transplant cardiology       25       .       .       .         - Cardiovascular disease       187       .       .       .       .         - Clinical cardiac electrophysiology       103       .       .       .       .       .         - Critical care medicine       34       .       .       .       .       .       .         - Gastroenterology       160       .       .       .       .       .       .       .       .         - Hematology       3       .	- Sports medicine	4			
- Geriatric medicine       41       .       .       .         - Hospice and pallitive medicine       89       .       .       .         - Sports medicine       113       1       0.9%       2.8%         Internal medicine       385       1       0.3%       2.8%         - Advanced heart failure and transplant cardiology       25       .       .       .         - Cardiovascular disease       187       .       .       .         - Cinical cardiac electrophysiology       103       .       .       .         - Cinical cardiac electrophysiology       103       .       .       .         - Cinical cardiac electrophysiology       103       .       .       .         - Cinical care medicine       34       .       .       .       .         - Gastroenterology       160       .       .       .       .         - Hematology       3       .       .       .       .       .         - Infectious disease       147       .       .       .       .       .         - Infectious disease       147       1       0.7%       2.8%       .       .       .         - Nephrology	- Undersea and hyperbaric medicine	6			
- Hospice and palliative medicine       89       .          - Sports medicine       113       1       0.9%       2.8%         Internal medicine       385       1       0.3%       2.8%         - Advanced heart failure and transplant cardiology       25       .       .          - Cardiovascular disease       187       .           - Clinical cardiac electrophysiology       103            - Cirtical care medicine       34            - Gastroenterology       160            - Gastroenterology       160            - Hematology       3            - Hematology       135            - Interventional cardiology       147       1       0.7%       2.8%         - Pulmonary disease       21       1       4.8%       2.8%         - Pulmonary disease and critical care medicine       138           - Sleep medicine       74       2       2.7%       5.6%         - Transplant hepatology		460	2	0.4%	5.6%
Sports medicine         113         1         0.9%         2.8%           Internal medicine         385         1         0.3%         2.8%           Advanced heart failure and transplant cardiology         25         .         .         .           C Cardiovascular disease         187         .         .         .           C Cirtical cardiac electrophysiology         103         .         .         .           C Critical care medicine         34         .         .         .         .           C Gastroenterology         160         .         .         .         .         .           G Gastroenterology         160         .         .         .         .         .         .           Hematology         3         .         .         .         .         .         .           Interventional cardiology         135         .         .         .         .         .           Interventional cardiology         147         1         0.7%         2.8%         .           Interventional cardiology         133         2         15.4%         .         .           Oncology         133         2         15.4%         . <td>- Geriatric medicine</td> <td>41</td> <td></td> <td></td> <td></td>	- Geriatric medicine	41			
Sports medicine       113       1       0.9%       2.8%         Internal medicine       385       1       0.3%       2.8%         Advanced heart failure and transplant cardiology       25       .       .       .         Cardiovascular disease       187       .       .       .         Clinical cardiac electrophysiology       103       .       .       .         Critical care medicine       34       .       .       .       .         Castroenterology       160       .       .       .       .       .         Gastroenterology       104       .	<ul> <li>Hospice and palliative medicine</li> </ul>	89			
- Advanced heart failure and transplant cardiology       25       .       .       .         - Cardiovascular disease       187       .       .       .         - Clinical cardiac electrophysiology       103       .       .       .         - Critical care medicine       34       .       .       .         - Endocrinology, diabetes, and metabolism       132       .       .       .         - Gastroenterology       160       .       .       .       .         - Hematology       3       .       .       .       .       .         - Infectious disease       147       .       .       .       .       .         - Infectious disease       147       1       0.7%       2.8%       .       .       .         - Oncology       133       2       15.4%       .       .       .       .         - Pulmonary disease       21       1       4.8%       2.8%       .       .       .         - Pulmonary disease and critical care medicine       138       .       .       .       .       .         - Sleep medicine       74       2       2.7%       5.6%       .       .       .		113	1	0.9%	2.8%
- Cardiovascular disease       187       .       .         - Clinical cardiac electrophysiology       103       .       .         - Critical care medicine       34       .       .         - Endocrinology, diabetes, and metabolism       132       .       .         - Gastroenterology       160       .       .       .         - Geriatric medicine       104       .       .       .         - Hematology       3       .       .       .       .         - Hematology and oncology       135       .       .       .       .         - Infectious disease       147       .       .       .       .       .         - Nephrology       13       2       15.4%       .       .       .       .         - Oncology       13       2       15.4%       . <td>Internal medicine</td> <td>385</td> <td>1</td> <td>0.3%</td> <td>2.8%</td>	Internal medicine	385	1	0.3%	2.8%
- Clinical cardiac electrophysiology       103       .       .         - Critical care medicine       34       .       .         - Endocrinology, diabetes, and metabolism       132       .       .         - Gastroenterology       160       .       .         - Geriatric medicine       104       .       .         - Hematology       3       .       .       .         - Hematology and oncology       135       .       .       .         - Infectious disease       147       .       .       .         - Interventional cardiology       141       .       .       .         - Nephrology       133       2       15.4%       .         - Pulmonary disease       21       1       4.8%       2.8%         - Pulmonary disease and critical care medicine       138       .       .       .         - Rheumatology       111       .       .       .       .         - Sleep medicine       74       2       2.7%       5.6%         - Transplant hepatology       36       .       .       .         - Medical genetics       14       9.1%       2.8%         - Medical biochemical genetics <td>- Advanced heart failure and transplant cardiology</td> <td>25</td> <td></td> <td></td> <td></td>	- Advanced heart failure and transplant cardiology	25			
- Critical care medicine       34       .       .         - Endocrinology, diabetes, and metabolism       132       .       .         - Gastroenterology       160       .       .         - Geriatric medicine       104       .       .         - Hematology       3       .       .       .         - Hematology and oncology       135       .       .       .         - Infectious disease       147       .       .       .         - Interventional cardiology       141       .       .       .         - Nephrology       13       2       15.4%       .       .         - Nephrology       133       2       15.4%       .       .       .         - Pulmonary disease       21       1       4.8%       2.8%       .	- Cardiovascular disease	187			
- Endocrinology, diabetes, and metabolism       132       .       .         - Gastroenterology       160       .       .         - Geriatric medicine       104       .       .         - Hematology       3       .       .       .         - Hematology and oncology       135       .       .       .         - Infectious disease       147       .       .       .         - Interventional cardiology       141       .       .       .         - Nephrology       13       2       15.4%       .         - Oncology       13       2       15.4%       .         - Pulmonary disease and critical care medicine       138       .       .       .         - Rheumatology       11       .       .       .       .         - Sleep medicine       74       2       2.7%       5.6%         - Transplant hepatology       36       .       .       .         - Medical genetics       49       2       4.1%       5.6%         - Medical genetic pathology       34       .       .       .         - Medical biochemical genetics       11       1       9.1%       2.8% <td>- Clinical cardiac electrophysiology</td> <td>103</td> <td></td> <td></td> <td></td>	- Clinical cardiac electrophysiology	103			
- Gastroenterology       160       .       .       .         - Geriatric medicine       104       .       .       .         - Hematology       3       .       .       .         - Hematology and oncology       135       .       .       .         - Infectious disease       147       .       .       .         - Interventional cardiology       141       .       .       .         - Nephrology       147       1       0.7%       2.8%         - Oncology       13       2       15.4%       .         - Pulmonary disease       21       1       4.8%       2.8%         - Pulmonary disease and critical care medicine       138       .       .       .         - Rheumatology       111       .       .       .       .         - Sleep medicine       74       2       2.7%       5.6%         - Transplant hepatology       36       .       .       .         - Medical genetics       49       2       4.1%       5.6%         - Medical biochemical genetics       11       1       9.1%       2.8%	- Critical care medicine	34			
- Geriatric medicine       104       .       .         - Hematology       3       .       .         - Hematology and oncology       135       .       .         - Infectious disease       147       .       .         - Interventional cardiology       141       .       .         - Interventional cardiology       141       .       .         - Nephrology       147       1       0.7%       2.8%         - Oncology       13       2       15.4%       .         - Pulmonary disease       21       1       4.8%       2.8%         - Pulmonary disease and critical care medicine       138       .       .       .         - Rheumatology       111       .       .       .       .         - Sleep medicine       74       2       2.7%       5.6%         - Transplant hepatology       36       .       .       .         - Medical genetics       49       2       4.1%       5.6%         - Medical biochemical genetics       11       1       9.1%       2.8%	- Endocrinology, diabetes, and metabolism	132			
- Hematology       3       .       .       .         - Hematology and oncology       135       .       .       .         - Infectious disease       147       .       .       .         - Interventional cardiology       141       .       .       .         - Nephrology       141       .       .       .       .         - Nephrology       141       .       .       .       .         - Oncology       13       2       15.4%       .       .         - Oncology       13       2       15.4%       .       .         - Pulmonary disease       21       1       4.8%       2.8%         - Pulmonary disease and critical care medicine       138       .       .       .         - Rheumatology       111       .       .       .       .         - Sleep medicine       74       2       2.7%       5.6%         - Transplant hepatology       36       .       .       .         - Molecular genetic pathology       34       .       .       .         - Medical biochemical genetics       11       1       9.1%       2.8%	- Gastroenterology	160			
- Hematology and oncology       135           - Infectious disease       147           - Interventional cardiology       141           - Nephrology       141           - Oncology       147       1       0.7%       2.8%         - Oncology       13       2       15.4%          - Pulmonary disease       21       1       4.8%       2.8%         - Pulmonary disease and critical care medicine       138           - Rheumatology       111            - Sleep medicine       74       2       2.7%       5.6%         - Transplant hepatology       36           - Molecular genetic pathology       34           - Medical biochemical genetics       11       1       9.1%       2.8%         Neurological surgery       102	- Geriatric medicine	104			
- Infectious disease       147       .       .       .         - Interventional cardiology       141       .       .       .         - Nephrology       147       1       0.7%       2.8%         - Oncology       13       2       15.4%       .         - Pulmonary disease       21       1       4.8%       2.8%         - Pulmonary disease and critical care medicine       138       .       .       .         - Rheumatology       111       .       .       .       .         - Sleep medicine       74       2       2.7%       5.6%         - Transplant hepatology       36       .       .       .         - Molecular genetic pathology       34       .       .       .         - Medical biochemical genetics       11       1       9.1%       2.8%         Neurological surgery       102       .       .       .	- Hematology	3			
- Interventional cardiology       141       .       .       .         - Nephrology       147       1       0.7%       2.8%         - Oncology       13       2       15.4%       .         - Pulmonary disease       21       1       4.8%       2.8%         - Pulmonary disease and critical care medicine       138       .       .       .         - Rheumatology       111       .       .       .       .         - Sleep medicine       74       2       2.7%       5.6%         - Transplant hepatology       36       .       .       .         Medical genetics       49       2       4.1%       5.6%         - Molecular genetic pathology       34       .       .       .         Medical biochemical genetics       11       1       9.1%       2.8%	- Hematology and oncology	135			
Nephrology         147         1         0.7%         2.8%           Oncology         13         2         15.4%         .           Pulmonary disease         21         1         4.8%         2.8%           Pulmonary disease and critical care medicine         138         .         .         .           Rheumatology         111         .         .         .         .           Sleep medicine         74         2         2.7%         5.6%           Transplant hepatology         36         .         .         .           Medical genetics         49         2         4.1%         5.6%           Medical genetics pathology         34         .         .         .           Medical genetics pathology         34         .         .         .           Medical genetics liochemical genetics         11         1         9.1%         2.8%	- Infectious disease	147			
- Oncology       13       2       15.4%       .         - Pulmonary disease       21       1       4.8%       2.8%         - Pulmonary disease and critical care medicine       138       .       .       .         - Rheumatology       111       .       .       .       .         - Sleep medicine       74       2       2.7%       5.6%         - Transplant hepatology       36       .       .       .         Medical genetics       49       2       4.1%       5.6%         - Molecular genetic pathology       34       .       .       .         - Medical genetics       11       1       9.1%       2.8%         - Medical biochemical genetics       11       1       9.1%       2.8%	- Interventional cardiology	141			
- Pulmonary disease       21       1       4.8%       2.8%         - Pulmonary disease and critical care medicine       138       .       .       .         - Rheumatology       111       .       .       .       .         - Sleep medicine       74       2       2.7%       5.6%         - Transplant hepatology       36       .       .       .         Medical genetics       49       2       4.1%       5.6%         - Molecular genetic pathology       34       .       .       .         - Medical biochemical genetics       11       1       9.1%       2.8%	- Nephrology	147	1	0.7%	2.8%
Pulmonary disease and critical care medicine138Rheumatology111Sleep medicine7422.7%5.6%Transplant hepatology36Medical genetics4924.1%5.6%Molecular genetic pathology34Medical biochemical genetics1119.1%2.8%Neurological surgery102	- Oncology	13	2	15.4%	
- Pulmonary disease and critical care medicine138 Rheumatology111 Sleep medicine7422.7%5.6%- Transplant hepatology36Medical genetics4924.1%5.6%- Molecular genetic pathology34 Medical biochemical genetics1119.1%2.8%Neurological surgery102	- Pulmonary disease	21	1	4.8%	2.8%
- Sleep medicine       74       2       2.7%       5.6%         - Transplant hepatology       36       .       .       .         Medical genetics       49       2       4.1%       5.6%         - Molecular genetic pathology       34       .       .       .         - Medical biochemical genetics       11       1       9.1%       2.8%         Neurological surgery       102       .       .       .	- Pulmonary disease and critical care medicine	138			
Transplant hepatology36Medical genetics4924.1%5.6%Molecular genetic pathology34Medical biochemical genetics1119.1%2.8%Neurological surgery102	- Rheumatology	111			
Medical genetics         49         2         4.1%         5.6%           - Molecular genetic pathology         34         .         .         .           - Medical biochemical genetics         11         1         9.1%         2.8%           Neurological surgery         102         .         .         .	- Sleep medicine	74	2	2.7%	5.6%
- Molecular genetic pathology34 Medical biochemical genetics1119.1%2.8%Neurological surgery102	- Transplant hepatology	36	·		
- Medical biochemical genetics1119.1%2.8%Neurological surgery102	Medical genetics	49	2	4.1%	5.6%
- Medical biochemical genetics1119.1%2.8%Neurological surgery102	- Molecular genetic pathology	34	•		
		11	1	9.1%	2.8%
- Endovascular surgical neuroradiology 2 .	Neurological surgery	102	•		
	- Endovascular surgical neuroradiology	2	•		

Note: Only withdrawn statuses effective during the academic year are counted. Programs with a withdrawn status after 6/30/2013 are excluded. Highlighted specialties represent specialties that lead to initial board certification, classified as the GME pipeline.

### Number of Programs with a Withdrawn Accreditation Status during the Academic Year, by Specialty and Subspecialty (continued)

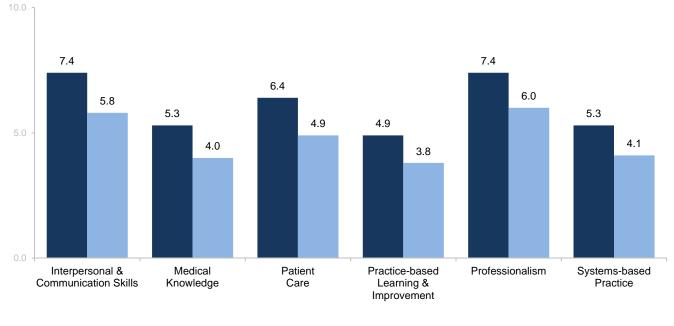
Number of Specially         Accretitation Programs         Percent of All Specially           Neurology         130         .         .         .           Child neurophysiology         95         .         .         .           Clinical neurophysiology         95         .         .         .           Neurodevelopmental disabilities         99         .         .         .           Neurodevelopmental disabilities         99         .         .         .           Vascular medicine         50         3         6.0%         8.3%           Obstetrics and geneology         243         .         .         .           Ophthalmology         117         .         .         .           Ophthalmology         164         .         .         .           Ophthalmology         165         .         .         .           Ophthalmology         160         .         .         .           Ophthalmology					
Neurology         130         . <td< th=""><th>Specialty</th><th></th><th></th><th></th><th></th></td<>	Specialty				
- Chinical neurophysiology       96       .       .         - Clinical neurophysiology       95       .       .         - Endovascular surgical neurophysiology       2       .       .         - Neurowenoular medicine       34       .       .         - Neuromenoular medicine       50       3       0.0%       8.3%         - Neuropervology       75       .       .       .         - Neuropervology       75       .       .       .         - Semale pelvic medicine and reconstructive surgery       44       .       .       .         - Ophthalmology       017       .       .       .       .         - Ophthalmology       154       .       .       .       .         - Adult reconstructive surgery       154       .       .       .       .         - Adult reconstructive surgery       161       .					
- Clinical neurophysiology       96       .       .         - Endovascular surgical neuroradiology       2       .       .         - Neurodevelopmental disabilities       9       .       .         - Vascular neurology       75       .       .         - Vascular neurology       76       .       .         - Standar medicine       50       3       6.0%       8.3%         Obstatrics and gynecology       243       .       .       .         - Formale policy medicine and reconstructive surgery       44       .       .       .         - Ophthalmio patis and reconstructive surgery       154       .       .       .       .         - Adult reconstructive orthopaedics       28       1       12.5%       .       .         - Hand surgery       60       .       .       .       .       .         - Musculoskeletal oncology       11       .       .       .       .       .         - Orthopaedic surgery of the spine       17       .       .       .       .       .         - Orthopaedic surgery of the spine       18       1       0.7%       .       .       .         - Neurotology       18					
- Endovascular surgical neuronadiology2 Neurodevolution medicine34 Nourodevolution medicine9 Vascular neurology75 Vascular neurology243 Female pelvic medicine and reconstructive surgery44 Ophthalmiology117 Ophthalmiology117 Ophthalmic plastic and reconstructive surgery5 Ophthalmic plastic and reconstructive surgery60 Adult reconstructive orthopaedics21 Fort and ankie orthopaedics81- Torbapaedic surgery60 Musculoaskeletal encology11 Orthopaedic surgery endicine96 Orthopaedic surgery 105 Orthopaedic surgery 105 Neurochogy18 Neurochogy13 Neurochogy13 Chanalongy13 Chanalogy13 Selboch bankingtranstusion medicine141.0.7%- Selboch patholigy13 Chanalogy13 Chanalopy13 Chanalopy11.0.%2.8%- Selective pathology13 Chanalogy13 Chanalopy141.0.%- Selective pathology13 Chanalopy11.0.%2.8%- Pediatric critical care medicine<					
Permittal disabilities9Vascular neurology75Vascular neurology243Obstaturics and gynecology243 Female pelvic medicine and reconstructive surgery44 Ophthalmicology117 Ophthalmicology1164 Ophthalmicology1164 Adult reconstructive orthopaedics21 Foot and ankle orthopaedics8112.5%2.8% Musculoskeletal oncology11<		2			
Vascular neutology75	- Neuromuscular medicine	34			
Nuclear medicine         50         3         6.0%         8.3%           Obstetries and gynecology         243         .         .         .           - Premale pelvice medicine and reconstructive surgery         117         .         .         .           - Ophthalmology         117         .         .         .         .           - Ophthalmologitic medicine and reconstructive surgery         5         .         .         .           - Ophthalmic plastic and reconstructive surgery         154         .         .         .           - Adult reconstructive orthopaedics surgery         60         .         .         .           - Hand surgery         60         .         .         .         .           - Orthopaedic surgery         60         .         .         .         .           - Orthopaedic surgery         60         .         .         .         .           - Orthopaedic surgery         11         .         .         .         .           - Orthopaedic surgery of the spine         17         .         .         .         .           - Orthopaedic trauma         10         .         .         .         .         .	- Neurodevelopmental disabilities	9			
Obstetrics and gynecology         243         .         .           - Female pelvic medicine and reconstructive surgery         44         .         .           Ophthalmicoplastic and reconstructive surgery         164         .         .           Ophthalmicoplastic and reconstructive surgery         154         .         .           Adult reconstructive onthopaedics         21         .         .           Foot and ankle orthopaedics         8         1         12.5%         2.8%           Hand surgery         60         .         .         .           Orthopaedic sports medicine         96         .         .         .           Orthopaedic surgery of the spine         17         .         .         .           Orthopaedic trauma         10         .         .         .           Pediatric orthopaedics         24         .         .         .           Neurotology         19         .         .         .         .           Pediatric otolaryngology         19         .         .         .         .           Neurotology         33         .         .         .         .         .           Pediatric otolaryngology         13	- Vascular neurology	75			
- Female pelvic medicine and reconstructive surgery       14	Nuclear medicine	50	3	6.0%	8.3%
Ophthalmology         117         .         .           • Ophthalmic plastic and reconstructive surgery         5         .         .           • Adult reconstructive orthopaedics         21         .         .           • Adult reconstructive orthopaedics         8         1         12.5%         2.8%           • Hand surgery         60         .         .         .         .           • Orthopaedic surgery of the spine         11         .         .         .         .           • Orthopaedic surgery of the spine         17         .         .         .         .         .           • Orthopaedic surgery of the spine         10         .         .         .         .         .           • Orthopaedic surgery of the spine         10         .         .         .         .         .           • Orthopaedic surgery of the spine         10         .	Obstetrics and gynecology	243			
• Ophthalmic plastic and reconstructive surgery         5         .         .           • Adult reconstructive orthopaedics         21         .         .           • Foot and ankle orthopaedics         8         1         12.5%         2.8%           • Hand surgery         60         .         .         .           • Otthopaedic sorts medicine         96         .         .         .           • Otthopaedic surgery of the spine         17         .         .         .           • Orthopaedic trauma         10         .         .         .         .           • Ottopaedic surgery of the spine         17         .         .         .         .           • Orthopaedics         24         .         .         .         .         .           • Pediatric othopaedics         24         .         .         .         .         .           • Pediatric othopaedics         24         .         .         .         .         .           • Pediatric othopaedics         24         .         .         .         .         .           • Pediatric othopaedics         18         1         0.7%         2.8%         .         .         .	- Female pelvic medicine and reconstructive surgery	44			
Orthopaedic surgery         154         .           - Adult reconstructive orthopaedics         21         .         .           - Foot and ankle orthopaedics         8         1         12.5%         2.8%           - Hand surgery         60         .         .         .           - Musculoskeletal oncology         11         .         .         .           Orthopaedic sports medicine         96         .         .         .           Orthopaedic surgery of the spine         17         .         .         .           Orthopaedic surgery of the spine         17         .         .         .           Orthopaedic surgery of the spine         17         .         .         .           Orthopaedic trauma         10         .         .         .         .           Orthopaedic trauma         10         . <td>Ophthalmology</td> <td>117</td> <td>•</td> <td></td> <td></td>	Ophthalmology	117	•		
- Adult reconstructive orthopaedics       21       .       .         - Foot and ankle orthopaedics       8       1       12.5%       2.8%         - Hand surgery       60       .       .       .         - Musculoskeletal oncology       01       .       .       .         - Orthopaedic sports medicine       96       .       .       .         - Orthopaedic sports medicine       96       .       .       .         - Orthopaedic trauma       10       .       .       .       .         - Pediatric orthopaedics       24       .       .       .       .         - Neurotology       18       .       .       .       .       .         - Neurotology       19       .       .       .       .       .       .         - Neurotology       2       .       .       .       .       .       .       .       .       .       .         - Rotobanking/transfusion medicine       48       1       2.1%       .       .       .       .       .       .       .       .       .       .       .       .       .       .       .       .       .       .	<ul> <li>Ophthalmic plastic and reconstructive surgery</li> </ul>	5			
Foot and ankle orthopaedics8112.5%2.8%- Hand surgery60 Musculoskeletal oncology11 Orthopaedic sports medicine96 Orthopaedic sports medicine96 Orthopaedic trauma10 Pediatric orthopaedics24Ottolaryngology18 Neurotology18 Pathology-anatomic and clinical1310.7%2.8%- Blood banking/transfusion medicine4812.1%2.8%- Cytopathology2 Forensic pathology32 Neuropathology33 Neuropathology33 Selective pathology33 Adolescent medicine28 Adolescent medicine9711.0%2.8%- Pediatric cardiology55 Adolescent medicine9711.0%2.8%- Pediatric cardiology55 Pediatric cardiology55 Pediatric cardiology67 Pediatric cardiology <t< td=""><td>Orthopaedic surgery</td><td>154</td><td>•</td><td></td><td></td></t<>	Orthopaedic surgery	154	•		
Hand surgery       60       .       .         Musculoskeletal oncology       11       .       .         Orthopaedic sports medicine       96       .       .         Orthopaedic surgery of the spine       17       .       .         Orthopaedic trauma       10       .       .       .         Pediatric orthopaedics       24       .       .       .         Neurotology       18       .       .       .         Pediatric otolaryngology       19       .       .       .         Pediatric otolaryngology       19       .       .       .         Pathology-anatomic and clincial       143       1       0.7%       2.8%         Blood banking/transfusion medicine       48       1       2.1%       2.8%         Forensic pathology       92       .       .       .         Forensic pathology       33       .       .       .         Pediatric pathology       33       .       .       .         Pediatric pathology       69       1       1.4%       2.8%         Pediatric pathology       69       1       1.4%       2.8%         Pediatric pathology       .	- Adult reconstructive orthopaedics	21	•		
- Musculoskeletal oncology       11       .       .       .         - Orthopaedic surgery of the spine       17       .       .         - Orthopaedic trauma       10       .       .         - Orthopaedic trauma       10       .       .         - Pediatric orthopaedics       24       .       .         - Neurotology       105       .       .         - Neurotology       18       .       .       .         - Pediatric otalaryngology       19       .       .       .         - Pediatric otalaryngology       19       .       .       .         - Pediatric otalaryngology       19       .       .       .       .         - Blood banking/transfusion medicine       48       1       2.1%       2.8%         - Chomical pathology       2       .       .       .       .         - Forensic pathology       28       1       1.2%       2.8%         - Medical microbiology       33       .       .       .         - Neuropathology       27       .       .       .         - Adolescent medicine       28       .       .       .         - Adolescent medicine	- Foot and ankle orthopaedics	8	1	12.5%	2.8%
• Orthopaedic sports medicine       96       .          • Orthopaedic surgery of the spine       17           • Orthopaedic trauma       10           • Pediatric orthopaedics       24           • Detiditic orthopaedics       24           • Neurotology       105           • Neurotology       18           • Pediatric orthopaedics       43       1       0.7%       2.8%         • Detidatic orthology-anatomic and clinical       143       1       0.7%       2.8%         • Blood banking/transfusion medicine       48       1       2.1%       2.8%         • Orthopaedic pathology       22            • Cytopathology       34            • Dediatric pathology       33            • Neuropathology       27            • Neuropathology       69       1       1.4%       2.8%         • Pediatric pathology       22            • Adolescent med	- Hand surgery	60			
• Orthopaedic surgery of the spine       17       .       .         • Orthopaedic trauma       10       .       .         • Pediatric orthopaedics       24       .       .         • Neurotology       105       .       .         • Neurotology       18       .       .       .         • Pediatric orthopaedicinal       143       1       0.7%       2.8%         • Blood banking/transfusion medicine       48       1       2.1%       2.8%         • Cytopathology       92       .       .       .         • Cytopathology       92       .       .       .         • Cytopathology       92       .       .       .       .         • Cytopathology       92       .       .       .       .       .         • Hematology       33       .       .       .       .       .       .         • Medical microbiology       33       .       .       .       .       .       .         • Medical microbiology       13       .       .       .       .       .       .         • Neuropathology       28       1       1.4%       2.8%       .       .<	<ul> <li>Musculoskeletal oncology</li> </ul>	11			
Orthopaedic trauma       10       .       .         Pediatric orthopaedics       24       .       .         Otdaryngology       105       .       .         Otdaryngology       105       .       .         Pediatric otolaryngology       19       .       .         Pediatric otolaryngology       143       1       0.7%       2.8%         Pediatric otolaryngology       2       .       .       .         Pathology-anatomic and clinical       143       1       0.7%       2.8%         Othomical pathology       2       .       .       .         Cytopathology       29       .       .       .         Forensic pathology       34       .       .       .         Forensic pathology       33       .       .       .         Pediatrics       199       .       .       .         Pediatrics       22       .       .       .         Adolescent medicine       28       .       .       .         Selective pathology       55       .       .       .         Pediatric cardiology       55       .       .       .         Ne	- Orthopaedic sports medicine	96			
Pediatric orthopaedics       24       .       .         Otolaryngology       105       .       .         Pediatric otolaryngology       18       .       .         Pediatric otolaryngology       19       .       .         Pathology-anatomic and clinical       18       1       0.7%       2.8%         Pathology-anatomic and clinical       48       1       2.1%       2.8%         Chemical pathology       2       .       .       .         Forensic pathology       2       .       .       .         Forensic pathology       2       .       .       .         Pediatric otobology       3       .       .       .         Neuropathology       33       .       .       .         Neuropathology       33       .       .       .         Pediatrics       199       .       .       .         Adolescent medicine       28       .       .       .         Selective pathology       55       .       .       .         Pediatric cardiology       55       .       .       .         Neonatal-perinatal medicine       62       .       . <td< td=""><td>- Orthopaedic surgery of the spine</td><td>17</td><td></td><td></td><td></td></td<>	- Orthopaedic surgery of the spine	17			
Otolaryngology         105         .         .           - Neurotology         18         .         .         .           - Pediatric otolaryngology         19         .         .         .           Pathology-anatomic and clinical         143         1         0.7%         2.8%           Blood banking/transfusion medicine         48         1         2.1%         2.8%           - Chemical pathology         2         .         .         .           - Cytopathology         92         .         .         .           - Forensic pathology         34         .         .         .           - Hematology         85         1         1.2%         2.8%           - Medical microbiology         13         .         .         .           - Neuropathology         27         .         .         .           - Pediatric pathology         69         1         1.4%         2.8%           Pediatrics         199         .         .         .           - Adolescent medicine         22         .         .         .           - Neonatal-perinatal medicine         97         1         1.0%         2.8%	- Orthopaedic trauma	10			
Neurotology         18         .         .           Pediatric otolaryngology         19         .         .           Pathology-anatomic and clinical         143         1         0.7%         2.8%           Blood banking/transfusion medicine         48         1         2.1%         2.8%           Chemical pathology         2         .         .         .           Cytopathology         92         .         .         .           Forensic pathology         34         .         .         .           Hematology         85         1         1.2%         2.8%           Medical microbiology         13         .         .         .           Neuropathology         33         .         .         .           Pediatric pathology         69         1         1.4%         2.8%           Pediatrics         199         .         .         .           Adolescent medicine         97         1         1.0%         2.8%           Pediatric cardiology         55         .         .         .           Pediatric cardiology         55         .         .         .      Pediatric cardiology         67	- Pediatric orthopaedics	24			
- Pediatric otolaryngology       19       .       .         Pathology-anatomic and clinical       143       1       0.7%       2.8%         - Blood banking/transfusion medicine       48       1       2.1%       2.8%         - Chemical pathology       2       .       .       .         - Cytopathology       92       .       .       .         - Forensic pathology       34       .       .       .         - Hematology       33       .       .       .       .         - Medical microbiology       33       .       .       .       .         - Neuropathology       33       .       .       .       .       .         - Pediatric pathology       69       1       1.4%       2.8%       .       .       .         - Neuropathology       33       .	Otolaryngology	105			
Pathology-anatomic and clinical         143         1         0.7%         2.8%           Blood banking/transfusion medicine         48         1         2.1%         2.8%           Chemical pathology         2         .         .         .           Cytopathology         92         .         .         .           Forensic pathology         34         .         .         .           Hematology         85         1         1.2%         2.8%           Medical microbiology         33         .         .         .           Neuropathology         33         .         .         .           Pediatric pathology         69         1         1.4%         2.8%           Pediatrics         199         .         .         .           Child abuse pediatrics         22         .         .         .           Pediatric cardiology         55         .         .         .         .           Pediatric cardiology         55         .         .         .         .           Pediatric cardiology         57         .         .         .         .           Pediatric cardiology         67         . <td< td=""><td>- Neurotology</td><td>18</td><td></td><td></td><td></td></td<>	- Neurotology	18			
Blood banking/transfusion medicine         48         1         2.1%         2.8%           Chemical pathology         2         .         .         .           Cytopathology         92         .         .         .           Forensic pathology         34         .         .         .           Hematology         85         1         1.2%         2.8%           Medical microbiology         13         .         .         .           Pediatric pathology         33         .         .         .           Pediatric pathology         69         1         1.4%         2.8%           Pediatrics         199         .         .         .           Adolescent medicine         28         .         .         .           Child abuse pediatrics         22         .         .         .           Pediatric cardiology         55         .         .         .           Pediatric cardiology         55         .         .         .           Pediatric emergency medicine         51         .         .         .           Pediatric endocrinology         67         .         .         .           Pe	<ul> <li>Pediatric otolaryngology</li> </ul>	19			
- Chemical pathology       2       .       .         - Cytopathology       92       .       .         - Forensic pathology       34       .       .         - Hematology       85       1       1.2%       2.8%         - Medical microbiology       13       .       .       .         - Neuropathology       33       .       .       .         - Pediatric pathology       33       .       .       .         - Selective pathology       69       1       1.4%       2.8%         Pediatric pathology       69       1       1.4%       2.8%         - Adolescent medicine       28       .       .       .         - Adolescent medicine       28       .       .       .         - Neonatal-perinatal medicine       28       .       .       .         - Pediatric cardiology       55       .       .       .         - Pediatric cardiology       55       .       .       .         - Pediatric cardiology       67       .       .       .         - Pediatric cardiology       67       .       .       .         - Pediatric mergency medicine       57       <	Pathology-anatomic and clinical	143	1	0.7%	2.8%
Cytopathology       92       .       .         Forensic pathology       34       .       .         - Hematology       85       1       1.2%       2.8%         - Medical microbiology       13       .       .       .         - Neuropathology       33       .       .       .         - Pediatric pathology       33       .       .       .         - Pediatric pathology       69       1       1.4%       2.8%         Pediatrics       199       .       .       .         - Adolescent medicine       28       .       .       .         - Neonatal-perinatal medicine       10       1.0%       2.8%         - Pediatric cardiology       55       .       .       .         - Pediatric cardiology       67       .       .       .         - Pediatric emergency medicine       51       .       .       .         - Pediatric gastroenterology       57	<ul> <li>Blood banking/transfusion medicine</li> </ul>	48	1	2.1%	2.8%
- Forensic pathology       34       .       .         - Hematology       85       1       1.2%       2.8%         - Medical microbiology       13       .       .       .         - Neuropathology       33       .       .       .         - Pediatric pathology       27       .       .       .         - Pediatric pathology       69       1       1.4%       2.8%         Pediatrics       199       .       .       .         - Adolescent medicine       28       .       .       .         - Child abuse pediatrics       22       .       .       .         - Neonatal-perinatal medicine       97       1       1.0%       2.8%         - Pediatric cardiology       55       .       .       .         - Pediatric cardiology       55       .       .       .         - Pediatric emergency medicine       51       .       .       .         - Pediatric endocrinology       67       .       .       .         - Pediatric gastroenterology       57       .       .       .         - Pediatric percenses       61       1.5%       2.8%	- Chemical pathology	2			
- Hematology       85       1       1.2%       2.8%         - Medical microbiology       13       .       .         - Neuropathology       33       .       .       .         - Pediatric pathology       27       .       .       .         - Selective pathology       69       1       1.4%       2.8%         Pediatrics       199       .       .       .         - Adolescent medicine       28       .       .       .         - Child abuse pediatrics       22       .       .       .         - Neonatal-perinatal medicine       97       1       1.0%       2.8%         - Pediatric cardiology       55       .       .       .         - Pediatric cardiology       55       .       .       .         - Pediatric emergency medicine       61       .       .       .         - Pediatric endocrinology       67       .       .       .         - Pediatric gastroenterology       57       .       .       .         - Pediatric hematology/oncology       68       1       1.5%       2.8%	- Cytopathology	92			
- Medical microbiology13 Neuropathology33 Pediatric pathology27 Selective pathology6911.4%2.8%Pediatrics199 Adolescent medicine28 Child abuse pediatrics22 Neonatal-perinatal medicine9711.0%2.8%- Pediatric cardiology55 Pediatric cardiology55 Pediatric emergency medicine62 Pediatric endocrinology67 Pediatric gastroenterology57 Pediatric petrology/oncology6811.5%2.8%- Pediatric infectious diseases61	<ul> <li>Forensic pathology</li> </ul>	34	•		
- Neuropathology       33       .       .       .         - Pediatric pathology       27       .       .         - Selective pathology       69       1       1.4%       2.8%         Pediatrics       199       .       .       .         - Adolescent medicine       28       .       .       .         - Child abuse pediatrics       22       .       .       .         - Neonatal-perinatal medicine       97       1       1.0%       2.8%         - Pediatric cardiology       55       .       .       .         - Pediatric cardiology       55       .       .       .         - Pediatric endecrinelone       62       .       .       .         - Pediatric endocrinology       67       .       .       .         - Pediatric gastroenterology       67       .       .       .         - Pediatric pediatric infectious diseases       61       1.5%       2.8%	- Hematology	85	1	1.2%	2.8%
Pediatric pathology27Selective pathology6911.4%2.8%Pediatrics199Adolescent medicine28Child abuse pediatrics22Neonatal-perinatal medicine9711.0%2.8%Pediatric cardiology55Pediatric cardiology55Pediatric emergency medicine62Pediatric emergency medicine51Pediatric gastroenterology57Pediatric hematology/oncology6811.5%2.8%Pediatric infectious diseases61	<ul> <li>Medical microbiology</li> </ul>	13			
- Selective pathology       69       1       1.4%       2.8%         Pediatrics       199       .       .         - Adolescent medicine       28       .       .         - Child abuse pediatrics       22       .       .         - Neonatal-perinatal medicine       97       1       1.0%       2.8%         - Pediatric cardiology       55       .       .       .         - Pediatric cardiology       55       .       .       .         - Pediatric emergency medicine       62       .       .       .         - Pediatric emergency medicine       51       .       .       .         - Pediatric gastroenterology       67       .       .       .         - Pediatric personaterology       67       .       .       .         - Pediatric gastroenterology       67       .       .       .         - Pediatric hematology/oncology       68       1       1.5%       2.8%         - Pediatric infectious diseases       61       .       .       .	- Neuropathology	33			
Pediatrics199 Adolescent medicine28 Child abuse pediatrics22 Neonatal-perinatal medicine9711.0%2.8%- Pediatric cardiology55 Pediatric cardiology62 Pediatric emergency medicine62 Pediatric endocrinology67 Pediatric gastroenterology57 Pediatric hematology/oncology6811.5%2.8%- Pediatric infectious diseases61	<ul> <li>Pediatric pathology</li> </ul>	27	•		
- Adolescent medicine28 Child abuse pediatrics22 Neonatal-perinatal medicine9711.0%2.8%- Pediatric cardiology55 Pediatric cardiology62 Pediatric emergency medicine51 Pediatric endocrinology67 Pediatric gastroenterology57 Pediatric hematology/oncology6811.5%2.8%- Pediatric infectious diseases61	- Selective pathology	69	1	1.4%	2.8%
- Child abuse pediatrics22 Neonatal-perinatal medicine9711.0%2.8%- Pediatric cardiology55 Pediatric critical care medicine62 Pediatric emergency medicine51 Pediatric endocrinology67 Pediatric gastroenterology57 Pediatric hematology/oncology6811.5%2.8%- Pediatric infectious diseases61	Pediatrics	199	•		
- Neonatal-perinatal medicine9711.0%2.8%- Pediatric cardiology55 Pediatric critical care medicine62 Pediatric emergency medicine51 Pediatric endocrinology67 Pediatric gastroenterology57 Pediatric hematology/oncology6811.5%2.8%- Pediatric infectious diseases61			•		
<ul> <li>Pediatric cardiology</li> <li>Pediatric critical care medicine</li> <li>Pediatric emergency medicine</li> <li>Pediatric emergency medicine</li> <li>Pediatric endocrinology</li> <li>Pediatric gastroenterology</li> <li>Pediatric hematology/oncology</li> <li>Pediatric infectious diseases</li> <li>61</li> <li></li></ul>			•		
<ul> <li>Pediatric critical care medicine</li> <li>Pediatric emergency medicine</li> <li>Pediatric emergency medicine</li> <li>Pediatric endocrinology</li> <li>Pediatric gastroenterology</li> <li>Pediatric hematology/oncology</li> <li>Pediatric infectious diseases</li> <li>61</li> <li>.</li> </ul>			1	1.0%	2.8%
<ul> <li>Pediatric emergency medicine</li> <li>Pediatric endocrinology</li> <li>Pediatric gastroenterology</li> <li>Pediatric hematology/oncology</li> <li>Pediatric infectious diseases</li> <li>61</li> <li></li></ul>					
<ul> <li>Pediatric endocrinology</li> <li>Pediatric gastroenterology</li> <li>Pediatric hematology/oncology</li> <li>Pediatric infectious diseases</li> <li>67</li> <li>57</li> <li>1.5%</li> <li>2.8%</li> </ul>					
Pediatric gastroenterology57.Pediatric hematology/oncology6811.5%2.8%Pediatric infectious diseases61					
- Pediatric hematology/oncology6811.5%2.8%- Pediatric infectious diseases61					
- Pediatric infectious diseases 61 .					
			1	1.5%	2.8%
- Pediatric nephrology 40					
	<ul> <li>Pediatric nephrology</li> </ul>	40			

Note: Only withdrawn statuses effective during the academic year are counted. Programs with a withdrawn status after 6/30/2013 are excluded. Highlighted specialties represent specialties that lead to initial board certification, classified as the GME pipeline.

### Number of Programs with a Withdrawn Accreditation Status during the Academic Year, by Specialty and Subspecialty (continued)

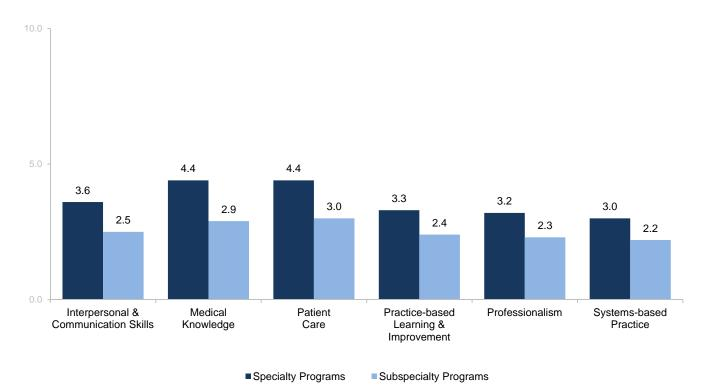
Specialty	Number of Programs	Accreditation Withdrawn	Percent of Specialty	Percent of Al Withdrawn
Pediatric pulmonology	50		opoolaity	·······································
- Pediatric rheumatology	33			
- Pediatric sports medicine	14			
- Developmental-behavioral pediatrics	36	1	2.8%	2.8%
- Pediatric transplant hepatology	6			
Physical medicine and rehabilitation	77			
- Neuromuscular medicine	1			
- Pediatric rehabilitation	16			
- Spinal cord injury medicine	18			
- Sports medicine	12			
Plastic surgery	71			
Plastic surgery - integrated	49			
Craniofacial surgery	7			
Hand surgery	16			
Preventive medicine	73			
Medical toxicology	2			
Undersea and hyperbaric medicine	2			
Psychiatry	184	1	0.5%	2.8%
Addiction psychiatry	45			
Child and adolescent psychiatry	124	1	0.8%	2.8%
Forensic psychiatry	36			
Geriatric psychiatry	55			
Psychosomatic medicine	53	1	1.9%	2.8%
Radiation oncology	87	1	1.1%	2.8%
Radiology-diagnostic	186	2	1.1%	5.6%
Abdominal radiology	10			
<ul> <li>Endovascular surgical neuroradiology</li> </ul>	3			
Musculoskeletal radiology	14			
· Neuroradiology	85			
· Nuclear radiology	19			
Pediatric radiology	46			
Vascular and interventional radiology	92			
Surgery	250			
Complex general surgical oncology	16			
Hand surgery	1			
Pediatric surgery	44			
Surgical critical care	107			
Vascular surgery	104			
Vascular surgery - integrated	42			
Thoracic surgery	66	1	1.5%	2.8%
Congenital cardiac surgery	11			
Thoracic surgery - integrated	18	1	5.6%	2.8%
Jrology	123			
Female pelvic medicine and reconstructive surgery	9			
Pediatric urology	25			
Fransitional year	108	1	0.9%	2.8%
nternal medicine/Pediatrics	79			

Note: Only withdrawn statuses effective during the academic year are counted. Programs with a withdrawn status after 6/30/2013 are excluded. Highlighted specialties represent specialties that lead to initial board certification, classified as the GME pipeline.



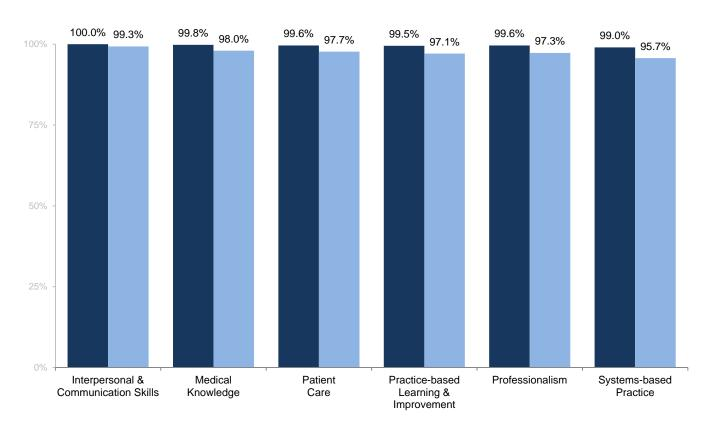
#### Mean Number of Evaluators for Each Competency

Specialty Programs Subspecialty Programs



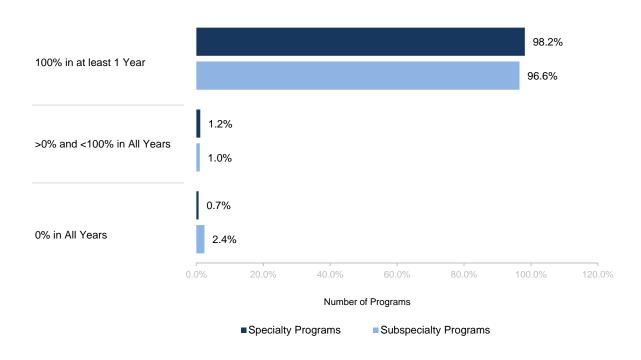
Mean Number of Assessment Methods for Each Competency





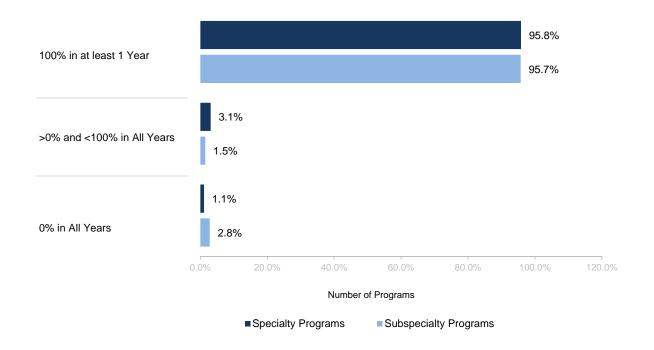
Specialty Programs

Subspecialty Programs



### Percentage of Residents Participating in Patient Safety Programs, by Specialty and Subspecialty

### Percentage of Residents Participating in Interprofessional Clinical Quality Improvement Programs, by Specialty and Subspecialty



### Percentage of Residents Participating in Patient Safety Programs and Interprofessional Clinical Quality Improvement Programs, by Specialty and Subspecialty

		Patier	nt Safety Pro	grams	•	ssional Clinio	•
Specialty	Total	100% in at least 1 Year	>0% and <100% in All Years	0% in All Years	100% in at least 1 Year	>0% and <100% in All Years	0% in All Years
OVERALL	8,820	97.3%	1.1%	1.6%	95.8%	2.2%	2.0%
Allergy and immunology	73	97.3%	1.4%	1.4%	97.3%	1.4%	1.4%
Anesthesiology	131	97.7%	2.3%	0.0%	95.4%	4.6%	0.0%
- Adult cardiothoracic anesthesiology	57	100.0%	0.0%	0.0%	98.2%	1.8%	0.0%
<ul> <li>Critical care medicine</li> </ul>	45	100.0%	0.0%	0.0%	95.6%	4.4%	0.0%
- Obstetric anesthesiology	9	88.9%	11.1%	0.0%	88.9%	11.1%	0.0%
- Pain medicine	93	98.9%	0.0%	1.1%	97.8%	0.0%	2.2%
- Pediatric anesthesiology	45	100.0%	0.0%	0.0%	100.0%	0.0%	0.0%
Colon and rectal surgery	43 53	98.1%	1.9%	0.0%	98.1%	1.9%	0.0%
Dermatology	114	99.1%	0.0%	0.9%	93.0%	1.8%	5.3%
- Dermatopathology	50	99.1%	2.0%	4.0%	93.0 <i>%</i> 88.0%	0.0%	12.0%
<ul> <li>Procedural dermatology</li> </ul>	50 52	94.0 <i>%</i> 100.0%	0.0%	4.0 <i>%</i> 0.0%	100.0%	0.0%	0.0%
Emergency medicine	159	97.5%	1.9%	0.6%	94.3%	4.4%	1.3%
<b>.</b>	8	97.5 <i>%</i> 100.0%	0.0%	0.0%	94.3 <i>%</i> 100.0%	4.4 <i>%</i> 0.0%	0.0%
<ul> <li>Emergency medical services</li> <li>Medical toxicology</li> </ul>	o 21	90.5%	0.0% 4.8%	0.0% 4.8%	85.7%	0.0% 4.8%	0.0% 9.5%
	21	90.5% 95.0%	4.8% 0.0%	4.8% 5.0%	100.0%	4.8% 0.0%	9.5% 0.0%
- Pediatric emergency medicine							
- Sports medicine	4	75.0%	0.0%	25.0%	50.0%	0.0%	50.0%
- Undersea and hyperbaric medicine	4	100.0%	0.0%	0.0%	100.0%	0.0%	0.0%
Family medicine	451	99.6%	0.2%	0.2%	99.3%	0.7%	0.0%
- Geriatric medicine	36	94.4%	2.8%	2.8%	94.4%	2.8%	2.8%
- Hospice and palliative medicine	77	92.2%	2.6%	5.2%	94.8%	2.6%	2.6%
- Sports medicine	106	94.3%	0.9%	4.7%	92.5%	0.9%	6.6%
Internal medicine	381	97.6%	2.1%	0.3%	95.0%	5.0%	0.0%
- Advanced heart failure and transplant cardiology	18	94.4%	0.0%	5.6%	94.4%	0.0%	5.6%
- Cardiovascular disease	186	98.4%	0.5%	1.1%	96.8%	2.2%	1.1%
- Clinical cardiac electrophysiology	85	97.6%	0.0%	2.4%	97.6%	0.0%	2.4%
- Critical care medicine	34	94.1%	2.9%	2.9%	94.1%	2.9%	2.9%
- Endocrinology, diabetes, and metabolism	130	99.2%	0.0%	0.8%	95.4%	1.5%	3.1%
- Gastroenterology	159	98.7%	0.6%	0.6%	98.1%	1.3%	0.6%
- Geriatric medicine	95	100.0%	0.0%	0.0%	95.8%	0.0%	4.2%
- Hematology	3	100.0%	0.0%	0.0%	100.0%	0.0%	0.0%
- Hematology and oncology	134	97.8%	0.7%	1.5%	92.5%	4.5%	3.0%
- Infectious disease	146	96.6%	1.4%	2.1%	97.9%	0.7%	1.4%
<ul> <li>Interventional cardiology</li> </ul>	139	98.6%	0.7%	0.7%	96.4%	0.7%	2.9%
- Nephrology	144	97.9%	2.1%	0.0%	95.1%	3.5%	1.4%
- Oncology	13	92.3%	7.7%	0.0%	92.3%	7.7%	0.0%
- Pulmonary disease	20	95.0%	5.0%	0.0%	95.0%	5.0%	0.0%
<ul> <li>Pulmonary disease and critical care medicine</li> </ul>	137	97.8%	2.2%	0.0%	97.8%	1.5%	0.7%
- Rheumatology	111	98.2%	0.9%	0.9%	95.5%	1.8%	2.7%
- Sleep medicine	72	97.2%	1.4%	1.4%	97.2%	1.4%	1.4%
<ul> <li>Transplant hepatology</li> </ul>	26	96.2%	0.0%	3.8%	96.2%	0.0%	3.8%
Medical genetics	34	94.1%	0.0%	5.9%	88.2%	5.9%	5.9%
<ul> <li>Molecular genetic pathology</li> </ul>	30	90.0%	0.0%	10.0%	93.3%	0.0%	6.7%
<ul> <li>Medical biochemical genetics</li> </ul>	5	100.0%	0.0%	0.0%	100.0%	0.0%	0.0%
Neurological surgery	102	100.0%	0.0%	0.0%	99.0%	0.0%	1.0%
- Endovascular surgical neuroradiology	2	100.0%	0.0%	0.0%	100.0%	0.0%	0.0%

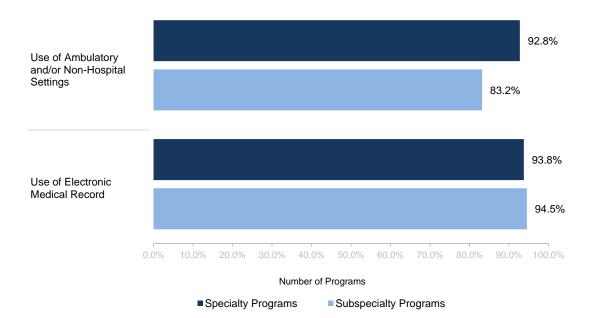
### Percentage of Residents Participating in Patient Safety Programs and Interprofessional Clinical Quality Improvement Programs, by Specialty and Subspecialty (continued)

		Patier	nt Safety Pro	grams	•	ssional Clinio	•
Specialty	Total	100% in at least 1 Year	>0% and <100% in All Years	0% in All Years	100% in at least 1 Year	>0% and <100% in All Years	0% in All Years
Neurology	129	97.7%	2.3%	0.0%	89.1%	8.5%	2.3%
- Child neurology	67	92.5%	0.0%	7.5%	94.0%	1.5%	4.5%
- Clinical neurophysiology	89	91.0%	2.2%	6.7%	87.6%	3.4%	9.0%
- Endovascular surgical neuroradiology	1	100.0%	0.0%	0.0%	0.0%	100.0%	0.0%
- Neuromuscular medicine	27	96.3%	0.0%	3.7%	88.9%	0.0%	11.1%
- Neurodevelopmental disabilities	7	100.0%	0.0%	0.0%	100.0%	0.0%	0.0%
- Vascular neurology	60	95.0%	3.3%	1.7%	96.7%	1.7%	1.7%
Nuclear medicine	48	97.9%	2.1%	0.0%	97.9%	0.0%	2.1%
Obstetrics and gynecology	243	98.4%	0.8%	0.8%	96.3%	3.3%	0.4%
- Female pelvic medicine and reconstructive surgery	29	100.0%	0.0%	0.0%	100.0%	0.0%	0.0%
Ophthalmology	117	97.4%	0.9%	1.7%	94.9%	3.4%	1.7%
- Ophthalmic plastic and reconstructive surgery	5	100.0%	0.0%	0.0%	100.0%	0.0%	0.0%
Orthopaedic surgery	154	99.4%	0.0%	0.6%	96.1%	1.3%	2.6%
- Adult reconstructive orthopaedics	21	95.2%	0.0%	4.8%	95.2%	0.0%	4.8%
- Foot and ankle orthopaedics	7	100.0%	0.0%	0.0%	100.0%	0.0%	0.0%
- Hand surgery	59	91.5%	5.1%	3.4%	84.7%	3.4%	11.9%
- Musculoskeletal oncology	11	100.0%	0.0%	0.0%	100.0%	0.0%	0.0%
- Orthopaedic sports medicine	92	93.5%	1.1%	5.4%	90.2%	1.1%	8.7%
- Orthopaedic surgery of the spine	16	93.8%	0.0%	6.3%	93.8%	0.0%	6.3%
- Orthopaedic surgery of the spine	8	90.0 <i>%</i>	0.0%	0.0%	100.0%	0.0%	0.0%
- Pediatric orthopaedics	22	90.9%	9.1%	0.0%	86.4%	13.6%	0.0%
Otolaryngology	105	99.0%	0.0%	1.0%	97.1%	1.9%	1.0%
- Neurotology	103	100.0%	0.0%	0.0%	94.4%	0.0%	5.6%
<ul> <li>Pediatric otolaryngology</li> </ul>	18	100.0%	0.0%	0.0%	94.4 <i>%</i> 100.0%	0.0%	0.0%
Pathology-anatomic and clinical	143	97.2%	0.7%	2.1%	97.9%	1.4%	0.7%
- Blood banking/transfusion medicine	39	94.9%	0.0%	5.1%	100.0%	0.0%	0.0%
- Chemical pathology	1	94.9 <i>%</i> 100.0%	0.0%	0.0%	100.0%	0.0%	0.0%
- Cytopathology	90	94.4%	1.1%	0.0 <i>%</i> 4.4%	94.4%	1.1%	0.0 <i>%</i> 4.4%
- Forensic pathology	24	54.2%	0.0%	45.8%	70.8%	0.0%	29.2%
- Hematology	84	95.2%	0.0%	4.8%	97.6%	0.0%	23.2%
- Medical microbiology	9	95.2 <i>%</i> 100.0%	0.0%	4.8 <i>%</i> 0.0%	97.0 <i>%</i> 100.0%	0.0%	2.4 <i>%</i> 0.0%
- Neuropathology	9 25	96.0%	0.0%	0.0 <i>%</i> 4.0%	100.0%	0.0%	0.0%
- Neuropathology - Pediatric pathology	25 15	90.0% 100.0%	0.0%	4.0% 0.0%	100.0%	0.0%	0.0%
- Selective pathology	62 199	91.9% 97.5%	4.8% 2.5%	3.2% 0.0%	91.9% 96.0%	4.8% 3.0%	3.2%
Pediatrics - Adolescent medicine							1.0%
	27	100.0%	0.0%	0.0%	100.0%	0.0%	0.0%
- Child abuse pediatrics	19	94.7%	0.0%	5.3%	94.7%	5.3%	0.0%
- Neonatal-perinatal medicine	96	97.9% 06.2%	1.0%	1.0%	99.0%	1.0%	0.0%
- Pediatric cardiology	54	96.3%	1.9%	1.9%	96.3%	1.9%	1.9%
- Pediatric critical care medicine	61	98.4%	0.0%	1.6%	100.0%	0.0%	0.0%
- Pediatric emergency medicine	50	100.0%	0.0%	0.0%	100.0%	0.0%	0.0%
- Pediatric endocrinology	65	100.0%	0.0%	0.0%	100.0%	0.0%	0.0%
- Pediatric gastroenterology	55	98.2%	0.0%	1.8%	96.4%	0.0%	3.6%
- Pediatric hematology/oncology	67	95.5%	1.5%	3.0%	98.5%	1.5%	0.0%
- Pediatric infectious diseases	58	98.3%	0.0%	1.7%	98.3%	0.0%	1.7%
- Pediatric nephrology	36	97.2%	0.0%	2.8%	97.2%	2.8%	0.0%
- Pediatric pulmonology	48	93.8%	0.0%	6.3%	97.9%	0.0%	2.1%

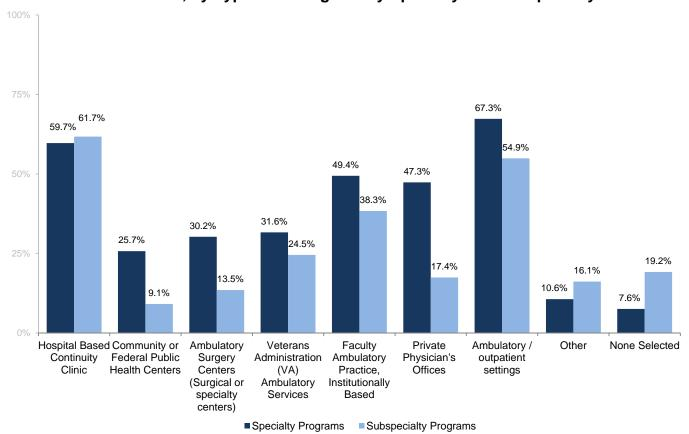
### Percentage of Residents Participating in Patient Safety Programs and Interprofessional Clinical Quality Improvement Programs, by Specialty and Subspecialty (continued)

		Patier	nt Safety Pro	grams		ssional Clini	
Specialty	Total	100% in at least 1 Year	>0% and <100% in All Years	0% in All Years	100% in at least 1 Year	>0% and <100% in All Years	0% in All Years
- Pediatric rheumatology	28	100.0%	0.0%	0.0%	100.0%	0.0%	0.0%
- Pediatric sports medicine	20 14	100.0%	0.0%	0.0%	92.9%	0.0%	0.0 <i>%</i> 7.1%
<ul> <li>Developmental-behavioral pediatrics</li> </ul>	34	100.0%	0.0%	0.0%	92.9 <i>%</i> 100.0%	0.0%	0.0%
- Pediatric transplant hepatology	5	100.0%	0.0%	0.0%	100.0%	0.0%	0.0%
Physical medicine and rehabilitation	77	96.1%	2.6%	1.3%	93.5%	6.5%	0.0%
- Neuromuscular medicine	1	100.0%	0.0%	0.0%	93.3 <i>%</i> 100.0%	0.0%	0.0%
- Pediatric rehabilitation	12	91.7%	0.0%	0.0 <i>%</i> 8.3%	100.0%	0.0%	0.0%
- Spinal cord injury medicine	12	90.9%	0.0%	9.1%	100.0%	0.0%	0.0%
	12	90.9% 83.3%	0.0%	9.1% 16.7%	91.7%	0.0%	0.0% 8.3%
- Sports medicine							
Plastic surgery	71	100.0%	0.0%	0.0%	97.2%	0.0%	2.8%
Plastic surgery - integrated	45	100.0%	0.0%	0.0%	100.0%	0.0%	0.0%
- Craniofacial surgery	5	80.0%	0.0%	20.0%	100.0%	0.0%	0.0%
- Hand surgery	16	100.0%	0.0%	0.0%	93.8%	0.0%	6.3%
Preventive medicine	69	97.1%	2.9%	0.0%	97.1%	1.4%	1.4%
- Medical toxicology	1	100.0%	0.0%	0.0%	100.0%	0.0%	0.0%
- Undersea and hyperbaric medicine	1	100.0%	0.0%	0.0%	100.0%	0.0%	0.0%
Psychiatry	183	96.7%	2.2%	1.1%	92.9%	5.5%	1.6%
- Addiction psychiatry	37	100.0%	0.0%	0.0%	100.0%	0.0%	0.0%
- Child and adolescent psychiatry	124	95.2%	1.6%	3.2%	95.2%	2.4%	2.4%
- Forensic psychiatry	35	94.3%	0.0%	5.7%	91.4%	0.0%	8.6%
- Geriatric psychiatry	41	97.6%	2.4%	0.0%	97.6%	2.4%	0.0%
<ul> <li>Psychosomatic medicine</li> </ul>	32	96.9%	0.0%	3.1%	93.8%	3.1%	3.1%
Radiation oncology	87	97.7%	2.3%	0.0%	95.4%	3.4%	1.1%
Radiology-diagnostic	186	98.4%	1.6%	0.0%	93.5%	5.4%	1.1%
- Abdominal radiology	10	100.0%	0.0%	0.0%	90.0%	10.0%	0.0%
<ul> <li>Endovascular surgical neuroradiology</li> </ul>	3	100.0%	0.0%	0.0%	100.0%	0.0%	0.0%
<ul> <li>Musculoskeletal radiology</li> </ul>	13	92.3%	0.0%	7.7%	84.6%	0.0%	15.4%
- Neuroradiology	78	97.4%	1.3%	1.3%	93.6%	1.3%	5.1%
- Nuclear radiology	13	100.0%	0.0%	0.0%	100.0%	0.0%	0.0%
- Pediatric radiology	37	94.6%	2.7%	2.7%	89.2%	5.4%	5.4%
<ul> <li>Vascular and interventional radiology</li> </ul>	85	98.8%	0.0%	1.2%	95.3%	0.0%	4.7%
Surgery	249	98.8%	0.8%	0.4%	96.4%	2.0%	1.6%
<ul> <li>Complex general surgical oncology</li> </ul>	11	90.9%	0.0%	9.1%	90.9%	0.0%	9.1%
- Hand surgery	1	100.0%	0.0%	0.0%	100.0%	0.0%	0.0%
- Pediatric surgery	44	97.7%	0.0%	2.3%	100.0%	0.0%	0.0%
<ul> <li>Surgical critical care</li> </ul>	96	99.0%	0.0%	1.0%	99.0%	1.0%	0.0%
- Vascular surgery	101	96.0%	3.0%	1.0%	97.0%	2.0%	1.0%
- Vascular surgery - integrated	38	100.0%	0.0%	0.0%	100.0%	0.0%	0.0%
Thoracic surgery	60	100.0%	0.0%	0.0%	100.0%	0.0%	0.0%
<ul> <li>Congenital cardiac surgery</li> </ul>	7	100.0%	0.0%	0.0%	100.0%	0.0%	0.0%
Thoracic surgery - integrated	16	93.8%	0.0%	6.3%	93.8%	0.0%	6.3%
Urology	122	97.5%	0.0%	2.5%	97.5%	1.6%	0.8%
- Female pelvic medicine and reconstructive surgery	8	87.5%	0.0%	12.5%	100.0%	0.0%	0.0%
- Pediatric urology	21	95.2%	0.0%	4.8%	100.0%	0.0%	0.0%
Transitional year	107	96.3%	1.9%	1.9%	87.9%	10.3%	1.9%
Internal medicine/Pediatrics	79	98.7%	0.0%	1.3%	98.7%	1.3%	0.0%

#### Educational Experience of Residents, by Specialty and Subspecialty



Percentage of Programs Using Ambulatory and/or Non-Hospital Settings in the Education of Residents, by Type of Setting and by Specialty and Subspecialty



# Use of Ambulatory and/or Non-Hospital Settings and Use of Electronic Medical Record, by Specialty and Subspecialty

		U	se Ambulat Hospita	ory and/or al Setting	Non-	Use	Electronic	Medical	Record
Specialty	Total	Yes	%	No	%	Yes	%	No	%
OVERALL	9,250	8,086	87.4%	1,155	12.6%	8,712	94.2%	530	5.8%
Allergy and immunology	73	71	97.3%	2	2.7%	71	97.3%	2	2.7%
Anesthesiology	132	117	88.6%	15	11.4%	123	93.2%	9	6.8%
- Adult cardiothoracic anesthesiology	58	15	25.9%	43	74.1%	54	93.1%	4	6.9%
- Critical care medicine	51	2	3.9%	49	96.1%	47	92.2%	4	7.8%
- Obstetric anesthesiology	13	7	53.8%	6	46.2%	12	92.3%	1	7.7%
- Pain medicine	97	90	92.8%	7	7.2%	97	100.0%	0	0.0%
- Pediatric anesthesiology	46	29	63.0%	17	37.0%	45	97.8%	1	2.2%
Colon and rectal surgery	55	53	96.4%	2	3.6%	53	96.4%	2	3.6%
Dermatology	114	113	99.1%	1	0.9%	107	93.9%	7	6.1%
- Dermatopathology	53	41	77.4%	12	22.6%	51	96.2%	2	3.8%
- Procedural dermatology	54	53	98.1%	1	1.9%	45	83.3%	9	16.7%
Emergency medicine	160	105	65.6%	55	34.4%	156	97.5%	4	2.5%
- Emergency medical services	10	10	100.0%	0	0.0%	8	80.0%	2	20.0%
- Medical toxicology	27	26	96.3%	1	3.7%	25	92.6%	2	7.4%
- Pediatric emergency medicine	20	18	90.0%	2	10.0%	20	100.0%	0	0.0%
- Sports medicine	4	4	100.0%	0	0.0%	3	75.0%	1	25.0%
- Undersea and hyperbaric medicine	6	6	100.0%	0	0.0%	6	100.0%	0	0.0%
Family medicine	460	457	99.3%	1	0.2%	417	90.7%	41	8.9%
- Geriatric medicine	41	40	97.6%	0	0.0%	40	97.6%	1	2.4%
- Hospice and palliative medicine	88	88	100.0%	0	0.0%	86	97.7%	2	2.3%
- Sports medicine	112	111	99.1%	1	0.9%	107	95.5%	5	4.5%
Internal medicine	385	383	99.5%	2	0.5%	358	93.0%	27	7.0%
- Advanced heart failure and transplant cardiology	25	24	96.0%	1	4.0%	25	100.0%	0	0.0%
- Cardiovascular disease	187	179	95.7%	8	4.3%	177	94.7%	10	5.3%
- Clinical cardiac electrophysiology	103	99	96.1%	4	3.9%	101	98.1%	2	1.9%
- Critical care medicine	34	6	17.6%	28	82.4%	34	100.0%	0	0.0%
<ul> <li>Endocrinology, diabetes, and metabolism</li> </ul>	132	126	95.5%	6	4.5%	128	97.0%	4	3.0%
- Gastroenterology	160	154	96.3%	6	3.8%	155	96.9%	5	3.1%
- Geriatric medicine	103	103	100.0%	0	0.0%	100	98.1%	2	1.9%
- Hematology	3	3	100.0%	0	0.0%	3	100.0%	0	0.0%
- Hematology and oncology	135	128	94.8%	7	5.2%	128	94.8%	7	5.2%
- Infectious disease	147	146	99.3%	1	0.7%	143	97.3%	4	2.7%
- Interventional cardiology	141	131	92.9%	10	7.1%	133	94.3%	8	5.7%
- Nephrology	146	145	99.3%	1	0.7%	138	94.5%	8	5.5%
- Oncology	13	13	100.0%	0	0.0%	13	100.0%	0	0.0%
- Pulmonary disease	21	21	100.0%	0	0.0%	18	85.7%	3	14.3%
<ul> <li>Pulmonary disease and critical care medicine</li> </ul>	138	133	96.4%	4	0.0 <i>%</i> 2.9%	131	94.9%	6	4.3%
- Rheumatology	111	108	97.3%	3	2.7%	106	95.5%	5	4.5%
- Sleep medicine	74	68	91.9%	6	8.1%	71	95.9%	3	4.1%
- Transplant hepatology	36	33	91.7%	3	8.3%	36	100.0%	0	0.0%
Medical genetics	48	44	91.7%	3	6.3%	45	93.8%	2	4.2%
Molecular genetic pathology	48 34	44 17	50.0%	17	50.0%	33	93.8 <i>%</i> 97.1%	- 1	2.9%
<ul> <li>Molecular genetic pathology</li> <li>Medical biochemical genetics</li> </ul>	54 11	8	50.0% 72.7%	3	50.0% 27.3%	33 11	97.1% 100.0%	0	2.9% 0.0%
_	102	93	91.2%		8.8%	93	91.2%		
Neurological surgery				9				9	8.8%
<ul> <li>Endovascular surgical neuroradiology</li> </ul>	2	2	100.0%	0	0.0%	1	50.0%	1	50.0%

## Use of Ambulatory and/or Non-Hospital Settings and Use of Electronic Medical Record, by Specialty and Subspecialty (continued)

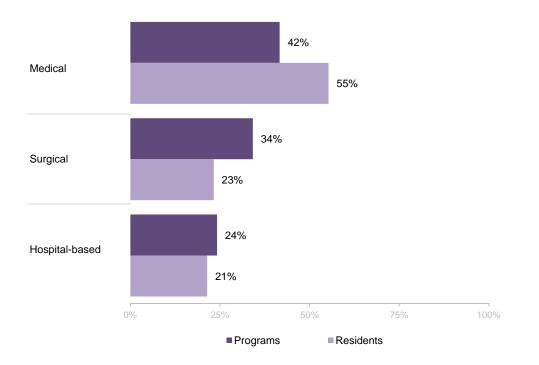
	Tete	Us	e Ambulate Hospita	ory and/ al Setting		Use	Electronic	c Medical	Record
Specialty	Tota I	Yes	%	No	%	Yes	%	No	%
Neurology	130	127	97.7%	3	2.3%	127	97.7%	3	2.3%
- Child neurology	70	67	95.7%	3	4.3%	65	92.9%	5	7.1%
- Clinical neurophysiology	95	85	89.5%	10	10.5%	93	97.9%	2	2.1%
- Endovascular surgical neuroradiology	2	2	100.0%	0	0.0%	2	100.0%	0	0.0%
- Neuromuscular medicine	34	33	97.1%	1	2.9%	31	91.2%	3	8.8%
<ul> <li>Neurodevelopmental disabilities</li> </ul>	9	9	100.0%	0	0.0%	9	100.0%	0	0.0%
- Vascular neurology	75	70	93.3%	5	6.7%	72	96.0%	3	4.0%
Nuclear medicine	50	27	54.0%	23	46.0%	48	96.0%	2	4.0%
Obstetrics and gynecology	243	242	99.6%	1	0.4%	227	93.4%	16	6.6%
- Female pelvic medicine and reconstructive surgery	39	38	97.4%	1	2.6%	38	97.4%	1	2.6%
Ophthalmology	117	113	96.6%	4	3.4%	101	86.3%	16	13.7%
- Ophthalmic plastic and reconstructive surgery	5	5	100.0%	0	0.0%	5	100.0%	0	0.0%
Orthopaedic surgery	154	148	96.1%	6	3.9%	137	89.0%	17	11.0%
- Adult reconstructive orthopaedics	21	16	76.2%	5	23.8%	19	90.5%	2	9.5%
- Foot and ankle orthopaedics	8	8	100.0%	0	0.0%	8	100.0%	0	0.0%
- Hand surgery	60	57	95.0%	3	5.0%	58	96.7%	2	3.3%
- Musculoskeletal oncology	11	9	81.8%	2	18.2%	11	100.0%	0	0.0%
- Orthopaedic sports medicine	96	91	94.8%	5	5.2%	85	88.5%	11	11.5%
- Orthopaedic surgery of the spine	17	15	88.2%	2	11.8%	16	94.1%	1	5.9%
- Orthopaedic trauma	9	8	88.9%	1	11.1%	9	100.0%	0	0.0%
- Pediatric orthopaedics	24	22	91.7%	2	8.3%	23	95.8%	1	4.2%
Otolaryngology	105	99	94.3%	6	5.7%	99	94.3%	6	5.7%
- Neurotology	18	18	100.0%	0	0.0%	17	94.4%	1	5.6%
- Pediatric otolaryngology	19	16	84.2%	3	15.8%	19	100.0%	0	0.0%
Pathology-anatomic and clinical	143	96	67.1%	47	32.9%	135	94.4%	8	5.6%
- Blood banking/transfusion medicine	48	44	91.7%	4	8.3%	45	93.8%	3	6.3%
- Chemical pathology	2	1	50.0%	1	50.0%	2	100.0%	0	0.0%
- Cytopathology	92	53	57.6%	39	42.4%	88	95.7%	4	4.3%
- Forensic pathology	34	22	64.7%	12	35.3%	19	55.9%	15	44.1%
- Hematology	85	27	31.8%	58	68.2%	82	96.5%	3	3.5%
- Medical microbiology	13	3	23.1%	10	76.9%	13	100.0%	0	0.0%
- Neuropathology	33	9	27.3%	24	72.7%	32	97.0%	1	3.0%
- Pediatric pathology	27	8	29.6%	19	70.4%	25	92.6%	2	7.4%
- Selective pathology	69	12	17.4%	57	82.6%	65	94.2%	4	5.8%
Pediatrics	199	199	100.0%	0	0.0%	185	93.0%	14	7.0%
- Adolescent medicine	28	28	100.0%	0	0.0%	28	100.0%	0	0.0%
- Child abuse pediatrics	22	21	95.5%	1	4.5%	19	86.4%	3	13.6%
- Neonatal-perinatal medicine	97	93	95.9%	4	4.1%	91	93.8%	6	6.2%
- Pediatric cardiology	55	52	94.5%	3	5.5%	55	100.0%	0	0.0%
- Pediatric critical care medicine	62	10	16.1%	52	83.9%	58	93.5%	4	6.5%
- Pediatric emergency medicine	51	37	72.5%	14	27.5%	47	92.2%	4	7.8%
- Pediatric endocrinology	67	64	95.5%	3	4.5%	63	94.0%	4	6.0%
- Pediatric gastroenterology	57	51	89.5%	6	10.5%	53	93.0%	4	7.0%
- Pediatric hematology/oncology	68	65	95.6%	3	4.4%	60	88.2%	8	11.8%
- Pediatric infectious diseases	61	60	98.4%	1	1.6%	53	86.9%	8	13.1%
- Pediatric nephrology	40	36	90.0%	4	10.0%	38	95.0%	2	5.0%

# Use of Ambulatory and/or Non-Hospital Settings and Use of Electronic Medical Record, by Specialty and Subspecialty (continued)

		U	se Ambulate Hospita	ory and/o al Setting		Use	e Electronic	: Medica	I Record
Specialty	Total	Yes	%	No	%	Yes	%	No	%
- Pediatric nephrology	40	36	90.0%	4	10.0%	38	95.0%	2	5.0%
- Pediatric pulmonology	50	45	90.0%	5	10.0%	47	94.0%	3	6.0%
- Pediatric rheumatology	33	31	93.9%	2	6.1%	29	87.9%	4	12.1%
- Pediatric sports medicine	14	14	100.0%	0	0.0%	12	85.7%	2	14.3%
- Developmental-behavioral pediatrics	36	36	100.0%	0	0.0%	32	88.9%	4	11.1%
- Pediatric transplant hepatology	6	4	66.7%	2	33.3%	6	100.0%	0	0.0%
Physical medicine and rehabilitation	77	76	98.7%	1	1.3%	73	94.8%	4	5.2%
- Neuromuscular medicine	1	1	100.0%	0	0.0%	1	100.0%	0	0.0%
- Pediatric rehabilitation	16	16	100.0%	0	0.0%	16	100.0%	0	0.0%
- Spinal cord injury medicine	18	17	94.4%	1	5.6%	18	100.0%	0	0.0%
- Sports medicine	12	12	100.0%	0	0.0%	11	91.7%	1	8.3%
Plastic surgery	71	70	98.6%	1	1.4%	71	100.0%	0	0.0%
Plastic surgery - integrated	49	48	98.0%	1	2.0%	47	95.9%	2	4.1%
- Craniofacial surgery	7	4	57.1%	2	28.6%	6	85.7%	0	0.0%
- Hand surgery	16	15	93.8%	1	6.3%	15	93.8%	1	6.3%
Preventive medicine	73	73	100.0%	0	0.0%	68	93.2%	5	6.8%
- Medical toxicology	2	2	100.0%	0	0.0%	2	100.0%	0	0.0%
- Undersea and hyperbaric medicine	2	1	50.0%	1	50.0%	2	100.0%	0	0.0%
Psychiatry	184	181	98.4%	3	1.6%	172	93.5%	12	6.5%
<ul> <li>Addiction psychiatry</li> </ul>	45	43	95.6%	2	4.4%	42	93.3%	3	6.7%
- Child and adolescent psychiatry	124	124	100.0%	0	0.0%	112	90.3%	12	9.7%
- Forensic psychiatry	36	35	97.2%	1	2.8%	27	75.0%	9	25.0%
- Geriatric psychiatry	55	54	98.2%	1	1.8%	53	96.4%	2	3.6%
- Psychosomatic medicine	53	50	94.3%	3	5.7%	51	96.2%	2	3.8%
Radiation oncology	87	73	83.9%	14	16.1%	87	100.0%	0	0.0%
Radiology-diagnostic	186	128	68.8%	58	31.2%	176	94.6%	10	5.4%
- Abdominal radiology	10	6	60.0%	4	40.0%	10	100.0%	0	0.0%
- Endovascular surgical neuroradiology	3	2	66.7%	1	33.3%	3	100.0%	0	0.0%
- Musculoskeletal radiology	14	11	78.6%	3	21.4%	13	92.9%	1	7.1%
- Neuroradiology	85	43	50.6%	42	49.4%	82	96.5%	3	3.5%
- Nuclear radiology	19	6	31.6%	13	68.4%	18	94.7%	1	5.3%
- Pediatric radiology	46	17	37.0%	29	63.0%	45	97.8%	0	0.0%
<ul> <li>Vascular and interventional radiology</li> </ul>	92	60	65.2%	30	32.6%	89	96.7%	1	1.1%
Surgery	250	226	90.4%	24	9.6%	233	93.2%	17	6.8%
- Complex general surgical oncology	13	12	92.3%	1	7.7%	11	84.6%	2	15.4%
- Hand surgery	1	1	100.0%	0	0.0%	1	100.0%	0	0.0%
- Pediatric surgery	44	34	77.3%	10	22.7%	42	95.5%	2	4.5%
- Surgical critical care	106	18	17.0%	88	83.0%	101	95.3%	5	4.7%
- Vascular surgery	42	40	95.2%	2	4.8%	40	95.2%	2	4.8%
- Vascular surgery - integrated	104	95	91.3%	8	7.7%	96	92.3%	8	7.7%
Thoracic surgery	66	61	92.4%	5	7.6%	65	98.5%	1	1.5%
- Congenital cardiac surgery	11	7	63.6%	4	36.4%	11	100.0%	0	0.0%
Thoracic surgery - integrated	18	17	94.4%	1	5.6%	18	100.0%	0	0.0%
Urology	123	120	97.6%	3	2.4%	119	96.7%	4	3.3%
<ul> <li>Female pelvic medicine and reconstructive surgery</li> </ul>	9	8	88.9%	1	11.1%	9	100.0%	0	0.0%
- Pediatric urology	25	23	92.0%	2	8.0%	23	92.0%	2	8.0%
Transitional year	108	108	100.0%	0	0.0%	99	91.7%	9	8.3%
Internal medicine/Pediatrics	79	79	100.0%	0	0.0%	78	98.7%	1	1.3%
		. •		v	5.075				

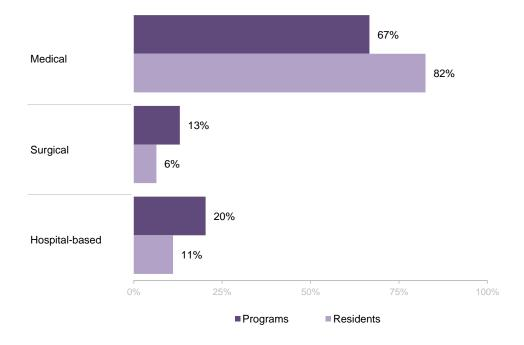
### Percent of Programs and Residents in Specialties, by Specialty Group

Specialty Programs = 4,084 Residents in Specialties = 97,155



### Percent of Programs and Residents in Subspecialties, by Specialty Group

Subspecialty Programs = 5,181 Residents in Subspecialties = 20,562



Note: See the Explanation of Terms for definitions of specialty groups. Beginning in the 2010-2011 Data Resource Book, the specialty of Physical medicine and rehabilitation and its related subspecialties are defined as Medical specialties; in previous versions, they were defined as Hospital-based specialties.

### Total Number of Programs, Years of Accredited Prior Training Required, and Accredited Training Lengths, by Specialty and Subspecialty

	TOLA		f Programs	= 9,200	Accredito	d Training	l anath(c)		
	MIN No. of Prior		1	2	3	d Training 4	5	6	7
Specialty	Years	Total	#	#	#	#	#	#	#
Allergy and immunology	3	73		73					
Anesthesiology	1/0	132			32	100		•	
- Adult cardiothoracic anesthesiology	4	58	58						
Critical care medicine	4	51	51						
Obstetric anesthesiology	3/4	13	13						
Pain medicine	3/4	97	97						
Pediatric anesthesiology	4	46	46						
Colon and rectal surgery	5	55	55						
Dermatology	1/0	114			109	5			
Dermatopathology	4	53	53						
Procedural dermatology	4	54	54						
Emergency medicine	0	160		•	125	35		-	
Emergency medical services	3	100	10						•
Medical toxicology	3	27		27		•		•	•
Pediatric emergency medicine	3	20			20	•	•	•	•
Sports medicine	3	4	4	•	20	•	•	•	•
Undersea and hyperbaric medicine	3	4 6	- 6	•	•	•	•	•	•
Family medicine	0	460		•	460	•	•	•	•
Geriatric medicine		400		•	400	•	•	•	•
	3		41	•	•	•	•	•	•
Hospice and palliative medicine	3	89	89	•	•	•	•	•	•
Sports medicine	3	113	113	•		•	•	•	•
nternal medicine	0	385		•	385	•	•	•	•
Advanced heart failure and transplant	6	25	25	•		•	•	•	•
Cardiovascular disease	3	187	•	•	187	•	•	•	•
Clinical cardiac electrophysiology	6	103	103	•	•	•	•	•	•
Critical care medicine	3	34	•	34	•	•	•	•	•
Endocrinology, diabetes, and metabolism	3	132	•	132	•	•	•	•	•
Gastroenterology	3	160	•	•	160	•	•	•	•
Geriatric medicine	3	104	104	•	•	•	•	•	
Hematology	3	3	•	3	•	•			
Hematology and oncology	3	135	•	•	135	•		•	
Infectious disease	3	147		147					
Interventional cardiology	6	141	141						
Nephrology	3	147		147				•	
Oncology	3	13		13				•	
Pulmonary disease	3	21		21					
Pulmonary disease and critical care medicine	3	138			138				
Rheumatology	3	111		111					
Sleep medicine	3/4/5	74	74						
Transplant hepatology	6	36	36						
Aedical genetics	2/0	49		47		2			
Molecular genetic pathology	4	34	34			-			
Medical biochemical genetics	4	11	11	-	-	-		_	
Neurological surgery	0	102		•	-	-	-	1	101
Endovascular surgical neuroradiology	6	2	2		•	•	•		

Note: Under special circumstances some programs have been granted exceptions to the typical length of accredited training. Highlighted specialties represent specialties that lead to initial board certification, classified as the GME pipeline.

## Total Number of Programs, Years of Accredited Prior Training Required, and Accredited Training Lengths, by Specialty and Subspecialty (continued)

				Total Number of Programs = 9,265 Accredited Training Length(s)						
	MIN No. of Prior		1	2	3	4	5	6	7	
Specialty	Years	Total	#	#	#	#	#	#	#	
Neurology	1/0	130			70	60	-			
- Child neurology	2	70			70					
<ul> <li>Clinical neurophysiology</li> </ul>	4	95	95							
<ul> <li>Endovascular surgical neuroradiology</li> </ul>	5	2	2							
- Neuromuscular medicine	4	34	34		•	•				
<ul> <li>Neurodevelopmental disabilities</li> </ul>	2	9	•		•	9				
· Vascular neurology	4	75	75			•			•	
Nuclear medicine	1	50			50					
Obstetrics and gynecology	0	243				243				
- Female pelvic medicine and reconstructive surgery	4	44			44					
Ophthalmology	1	117			117					
- Ophthalmic plastic and reconstructive surgery	4	5		5						
Orthopaedic surgery	0	154	-		-		154	-		
- Adult reconstructive orthopaedics	5	21	21							
- Foot and ankle orthopaedics	5	8	8							
- Hand surgery	5	60	60							
- Musculoskeletal oncology	5	11	11							
Orthopaedic sports medicine	5	96	96							
Orthopaedic surgery of the spine	5	17	17							
- Orthopaedic trauma	5	10	10							
- Pediatric orthopaedics	5	24	24		-			-		
Otolaryngology	0	105					105			
- Neurotology	5	18		18		-		-		
- Pediatric otolaryngology	5	19	19					-		
Pathology-anatomic and clinical	0	143			1	142				
- Blood banking/transfusion medicine	2	48	48	-			-	-		
- Chemical pathology	2	2	2	•	•	•	•	•	•	
- Cytopathology	2	92	92	•	•	•	•	•	•	
- Forensic pathology	2	34	34	•	•	•	•	•	•	
- Hematology	2	85	85	•	•	•	•	•	•	
- Medical microbiology	4	13	85 13	•	•	•	•	•	•	
- Neuropathology	4	33		33	•	•	•	•	•	
<ul> <li>Pediatric pathology</li> </ul>	2	33 27	27		•	•	•	•	•	
- Selective pathology	2	27 69	27 69	•	•	•	•	•	•	
			09	•		•	•	•	•	
Pediatrics	0	199	•	•	199	•		•	•	
- Adolescent medicine	3	28	•	•	28	•	•	•	•	
Child abuse pediatrics	3	22	•	•	22	•	•	•	•	
Neonatal-perinatal medicine	3	97	•	•	97	•	•	•	•	
Pediatric cardiology	3	55	•	•	55	•	•	•	•	
Pediatric critical care medicine	3	62	•	•	62	•	•	•	•	
Pediatric emergency medicine	3	51	•	•	51	•	•	•	•	
Pediatric endocrinology	3	67	•	•	67	•	•	•	•	
- Pediatric gastroenterology	3	57	•	•	57	•		•	•	
<ul> <li>Pediatric hematology/oncology</li> </ul>	3	68	•	•	68	•	•	•	•	
<ul> <li>Pediatric infectious diseases</li> </ul>	3	61	-	•	61	•	•	•	•	
<ul> <li>Pediatric nephrology</li> </ul>	3	40			40					

Note: Under special circumstances some programs have been granted exceptions to the typical years of accredited training required. Highlighted specialties represent specialties that lead to initial board certification, classified as the GME pipeline.

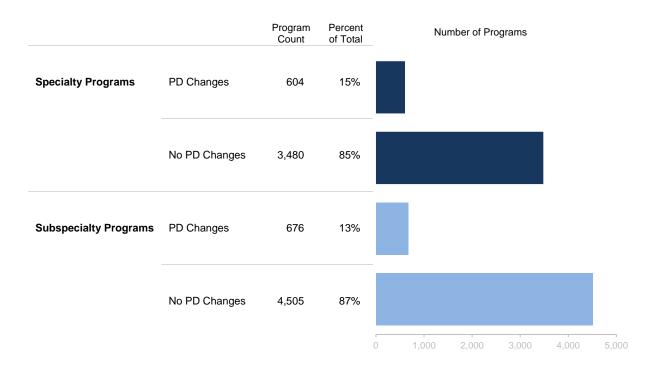
### Total Number of Programs, Years of Accredited Prior Training Required, and Accredited Training Lengths, by Specialty and Subspecialty (continued)

	Total N	lumber of F	Programs	=9,265					
					Accredi	ted Training	g Length(s)		
	MIN No. of Prior		1	2	3	4	5	6	7
Specialty	Years	Total	#	#	#	#	#	#	#
- Pediatric pulmonology	3	50			50				
- Pediatric rheumatology	3	33			33	_			-
- Pediatric sports medicine	3	14	14			_			-
- Developmental-behavioral pediatrics	3	36		_	36	_			_
- Pediatric transplant hepatology	6	6	6						-
Physical medicine and rehabilitation	1/0	77			50	27			
- Neuromuscular medicine	3/4	1	1						
- Pediatric rehabilitation	4	16		16					-
- Spinal cord injury medicine	3/4	18	18			_			_
- Sports medicine	3/4	12	12	-		-	-		-
Plastic surgery	3	71		•	71	•			
Plastic surgery - integrated	0	49	•			•	•	49	•
- Craniofacial surgery	6	7	7		•	•	•		-
- Hand surgery	5	, 16	, 16		•	•	•	•	•
Preventive medicine	1/0	73	3	67	3	•	•	•	•
- Medical toxicology	3	2	3	2	J	•	•	•	•
<ul> <li>Undersea and hyperbaric medicine</li> </ul>	3	2	2	2	•	•	•	•	•
	0		2	•	•		•	•	•
Psychiatry		184			•	183	•	•	•
- Addiction psychiatry	4	45	44	1	•	•	•	•	•
- Child and adolescent psychiatry	3	124		124	•	•	•	•	•
- Forensic psychiatry	4	36	36		•	•	•	•	•
- Geriatric psychiatry	4	55	54	1	•	•	•	•	•
- Psychosomatic medicine	4	53	53	•	•		•	•	•
Radiation oncology	1	87	•	•	•	87	•	•	·
Radiology-diagnostic	1	186	•	•	•	186	•	•	•
- Abdominal radiology	5	10	10	•	•	•	•	•	•
<ul> <li>Endovascular surgical neuroradiology</li> </ul>	5	3	3	•	•	•	•	•	•
<ul> <li>Musculoskeletal radiology</li> </ul>	5	14	14	•	•	•	•	•	•
- Neuroradiology	5	85	85	•	•	•	•	•	•
- Nuclear radiology	5	19	19	•	•	•	•	•	•
<ul> <li>Pediatric radiology</li> </ul>	5	46	46	•	•	•	•	•	•
<ul> <li>Vascular and interventional radiology</li> </ul>	5	92	92			•	•	•	
Surgery	0	250	•				250	•	
<ul> <li>Complex general surgical oncology</li> </ul>	5	16	•	16		•		•	•
- Hand surgery	5	1	1	•		•		•	•
- Pediatric surgery	5	44	•	44			•		•
<ul> <li>Surgical critical care</li> </ul>	3	107	107	•		•			•
- Vascular surgery	5	104		104		•	•		•
<ul> <li>Vascular surgery - integrated</li> </ul>	0	42					84		
Thoracic surgery	5	66		43	23				-
<ul> <li>Congenital cardiac surgery</li> </ul>	7	11	11						
Thoracic surgery - integrated	0	18						18	
Urology	1/2	123				122	1		
- Female pelvic medicine and reconstructive surgery	3/4	9			9				
- Pediatric urology	5	25	25						
Transitional year	0	108	108						
Internal medicine/Pediatrics	0	79				79			

Note: Under special circumstances some programs have been granted exceptions to the typical years of accredited training required. Highlighted specialties represent specialties that lead to initial board certification, classified as the GME pipeline.

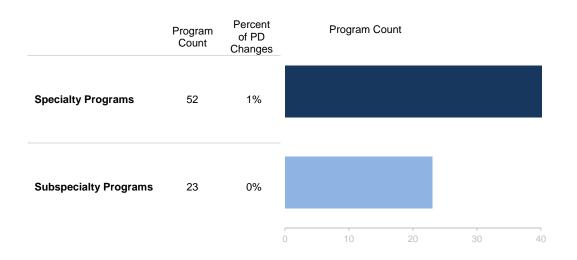


#### ACGME Data Resource Book Academic Year 2012-2013



## Number of Programs with at Least One Program Director Change within the Academic Year

## Number of Programs with at Least One Program Director Change within the Academic Year



### Number of Programs with at Least One Program Director Change within the Academic Year, by Specialty and Subspecialty

Specialty	# of Programs with New Directors	# of Distinct Changes	Total Programs
OVERALL	1,280	1,360	9,265
Allergy and immunology	8	9	73
Anesthesiology	18	19	132
<ul> <li>Adult cardiothoracic anesthesiology</li> </ul>	7	7	58
- Critical care medicine	5	5	51
<ul> <li>Obstetric anesthesiology</li> </ul>	1	1	13
- Pain medicine	11	14	97
<ul> <li>Pediatric anesthesiology</li> </ul>	10	10	46
Colon and rectal surgery	7	7	55
Dermatology	18	18	114
- Dermatopathology	4	5	53
- Procedural dermatology	5	5	54
Emergency medicine	23	26	160
- Emergency medical services	0	0	10
- Medical toxicology	3	3	27
- Pediatric emergency medicine	2	2	20
- Sports medicine	- 1	- 1	4
- Undersea and hyperbaric medicine	0	0	6
Family medicine	72	79	460
- Geriatric medicine	9	10	41
- Hospice and palliative medicine	15	15	79
- Sports medicine	16	16	113
Internal medicine	57	69	385
- Advanced heart failure and transplant cardiology	2	2	25
- Cardiovascular disease	27	30	187
- Clinical cardiac electrophysiology	19	19	103
- Critical care medicine	8	8	34
<ul> <li>Endocrinology, diabetes, and metabolism</li> </ul>	8 17	8 17	132
- Endocrinology, diabetes, and metabolism	25	25	160
		25 16	
- Geriatric medicine	16		104
- Hematology	0	0	3
- Hematology and oncology	21	21	135
- Infectious disease	20	20	147
- Interventional cardiology	10	11	141
- Nephrology	22	22	147
- Oncology	0	0	13
- Pulmonary disease	2	2	21
- Pulmonary disease and critical care medicine	17	18	138
- Rheumatology	14	15	111
- Sleep medicine	9	9	74
- Transplant hepatology	10	10	36
Medical genetics	11	11	49
<ul> <li>Molecular genetic pathology</li> </ul>	4	4	34
<ul> <li>Medical biochemical genetics</li> </ul>	1	2	11
Neurological surgery	17	18	102
<ul> <li>Endovascular surgical neuroradiology</li> </ul>	0	0	2

Note: Highlighted specialties represent specialties that lead to initial board certification, classified as GME pipeline. The number of programs with at least one change is shown in the first column and the number of distinct changes (i.e. a program may register more than one change) is shown in the second column.

### Number of Programs with at Least One Program Director Change within the Academic Year, by Specialty and Subspecialty (continued)

Specialty	# of Programs with New Directors	# of Distinct Changes	Total Programs
Neurology	26	26	130
- Child neurology	8	9	70
- Clinical neurophysiology	14	16	95
- Endovascular surgical neuroradiology	0	0	2
- Neuromuscular medicine	4	5	34
- Neurodevelopmental disabilities	1	1	9
- Vascular neurology	13	13	75
Nuclear medicine	8	8	50
Obstetrics and gynecology	48	52	243
<ul> <li>Female pelvic medicine and reconstructive surgery</li> </ul>	3	3	44
Ophthalmology	20	26	117
Ophthalmic plastic and reconstructive surgery	0	0	5
Orthopaedic surgery	24	24	154
Adult reconstructive orthopaedics	0	0	21
<ul> <li>Foot and ankle orthopaedics</li> </ul>	0 1	0 1	21
			-
- Hand surgery	6	6	60
- Musculoskeletal oncology	1	1	11
- Orthopaedic sports medicine	5	5	96
- Orthopaedic surgery of the spine	3	3	17
- Orthopaedic trauma	1	1	10
- Pediatric orthopaedics	1	1	24
Otolaryngology	11	11	105
- Neurotology	1	1	18
<ul> <li>Pediatric otolaryngology</li> </ul>	0	0	19
Pathology-anatomic and clinical	22	26	143
<ul> <li>Blood banking/transfusion medicine</li> </ul>	5	5	48
<ul> <li>Chemical pathology</li> </ul>	0	0	2
- Cytopathology	13	13	92
<ul> <li>Forensic pathology</li> </ul>	8	9	34
- Hematology	11	11	85
<ul> <li>Medical microbiology</li> </ul>	4	4	13
- Neuropathology	2	2	33
- Pediatric pathology	3	3	27
- Selective pathology	8	8	69
Pediatrics	22	22	199
- Adolescent medicine	2	2	28
- Child abuse pediatrics	2	2	22
- Neonatal-perinatal medicine	13	14	97
- Pediatric cardiology	6	6	55
- Pediatric critical care medicine	9	9	62
- Pediatric emergency medicine	8	8	51
<ul> <li>Pediatric endocrinology</li> </ul>	4	4	67
<ul> <li>Pediatric gastroenterology</li> </ul>	5	5	57
<ul> <li>Pediatric gasticenterology</li> <li>Pediatric hematology/oncology</li> </ul>	3 14	3 14	68
<ul> <li>Pediatric infectious diseases</li> </ul>	6	6	61
	5	5	40

Note: Highlighted specialties represent specialties that lead to initial board certification, classified as GME pipeline. The number of programs with at least one change is shown in the first column and the number of distinct changes (i.e. a program may register more than one change) is shown in the second column.

### Number of Programs with at Least One Program Director Change within the Academic Year, by Specialty and Subspecialty (continued)

Specialty	# of Programs with New Directors	# of Distinct Changes	Total
Specialty Pediatric pulmonology	6	6	Programs 50
Pediatric rheumatology	6	6	33
Pediatric sports medicine	2	2	14
Developmental-behavioral pediatrics	5	5	36
Pediatric transplant hepatology	0	0	6
Physical medicine and rehabilitation	8	8	77
Neuromuscular medicine	0	0	1
Pediatric rehabilitation	1	1	16
Spinal cord injury medicine	3	3	18
Sports medicine	0	0	12
Plastic surgery	8	8	71
Plastic surgery - integrated	2	3	49
Craniofacial surgery	-	1	7
Hand surgery	1	1	16
Preventive medicine	17	19	73
Medical toxicology	0	0	2
Undersea and hyperbaric medicine	1	1	2
Psychiatry	33	37	184
Addiction psychiatry	5	5	45
Child and adolescent psychiatry	28	30	124
Forensic psychiatry	1	1	36
Geriatric psychiatry	7	7	55
Psychosomatic medicine	8	8	53
Radiation oncology	20	24	87
Radiology-diagnostic	18	19	186
Abdominal radiology	1	1	10
Endovascular surgical neuroradiology	0	0	3
Musculoskeletal radiology	2	2	14
Neuroradiology	16	<u>-</u> 17	85
Nuclear radiology	4	4	19
Pediatric radiology	3	3	46
Vascular and interventional radiology	16	17	92
Surgery	41	44	250
Complex general surgical oncology	0	0	16
Hand surgery	1	1	1
Pediatric surgery	6	7	44
Surgical critical care	17	18	107
Vascular surgery	9	9	107
Vascular surgery - integrated	4	4	42
Thoracic surgery	6	7	66
Congenital cardiac surgery	1	1	11
horacic surgery - integrated	2	2	18
Jrology	15	16	123
Female pelvic medicine and reconstructive surgery	0	0	9
Pediatric urology	2	2	25
	2	<b>-</b>	20
ransitional year	10	10	108

Note: Highlighted specialties represent specialties that lead to initial board certification, classified as GME pipeline. The number of programs with at least one change is shown in the first column and the number of distinct changes (i.e. a program may register more than one change) is shown in the second column.

#### ACGME Data Resource Book Academic Year 2012-2013

### Mean Length in Years of Past Program Director Tenure, by Specialty

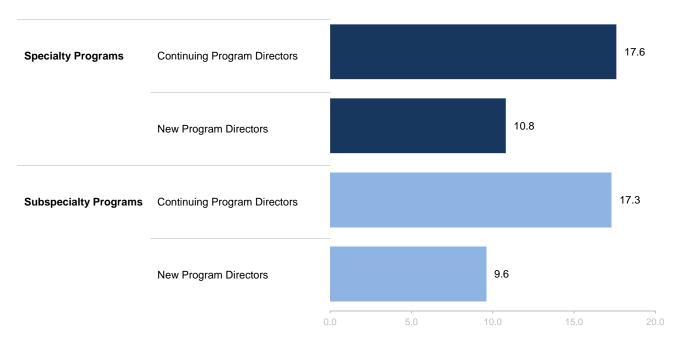
Overall	mean =	: 7.1

	# of Changes	Median	Mean	Mean Length of Tenure
ergy and immunology	72	6.7	9.9	
esthesiology	205	4.8	5.9	
lon and rectal surgery	48	7.2	8.0	
rmatology	154	5.0	7.4	
ergency medicine	182	5.8	7.1	
nily medicine	599	5.0	6.6	
ernal medicine	480	5.7	7.2	
ernal medicine/Pediatrics	101	6.2	7.2	
dical genetics	58	4.9	7.8	
urological surgery	138	6.2	8.3	
urology	174	5.0	7.1	
clear medicine	65	6.5	11.2	
stetrics and gynecology	383	4.4	5.8	
hthalmology	167	5.0	6.5	
hopaedic surgery	214	5.5	7.6	
blaryngology	149	5.7	8.5	
hology-anatomic and clinical	198	6.0	8.0	
diatrics	246	5.9	8.0	
vsical medicine and rehabilitation	91	4.8	6.3	
stic surgery	88	7.7	9.3	
stic surgery - integrated	14	5.1	6.4	
eventive medicine	94	4.5	5.8	
/chiatry	272	4.4	6.9	
diation oncology	141	4.0	5.2	
diology-diagnostic	288	4.1	6.2	
rgery	375	5.5	7.1	
pracic surgery	94	6.1	8.3	
pracic surgery - integrated	5	1.3	7.6	
insitional year	138	5.0	7.1	
blogy	139	6.4	9.3	
scular surgery - integrated	20	2.3	3.8	
			(	0 5

Note: Data are based upon program director turnovers since 7/1/2003.

15





Mean Years Taught in Specialty

Note: 'Years teaching in specialty' is from program directors' self-report. New program directors are appointed in the current academic year.

### Mean Number of Hours per Week Spent by Program Directors in Key Areas, by Specialty

	Total Hours Average	
Allergy and immunology	44.3	8.9 16.8 12.0 6.6
Anesthesiology	53.3	18.5 <b>26.0 3.4 5.4</b>
Colon and rectal surgery	46.9	8.2 29.4 4.2 5.1
Dermatology	38.6	11.0 18.1 4.6 5.0
Emergency medicine	45.7	18.6 16.7 3.8 6.6
Family medicine	40.2	21.2 12.9 <mark>1.8</mark> 4.3
Internal medicine	45.2	22.1 12.2 2.9 7.9
Medical genetics	38.2	8.5 14.4 11.1 4.2
Neurological surgery	61.0	10.4         35.8         7.8         7.0
Neurology	40.0	14.2 <b>16.5 4.4 4.9</b>
Nuclear medicine	50.8	8.9         27.9         6.9         7.0
Obstetrics and gynecology	44.8	19.9 <b>17.5</b> 2.4 4.9
Ophthalmology	40.8	11.5 22.3 3.3 3.7
Orthopaedic surgery	51.5	11.3 30.2 4.4 5.6
Otolaryngology	51.1	11.2 30.6 4.0 5.2
Pathology-anatomic and clinical	40.3	15.3 <b>15.9 3.2 5.9</b>
Pediatrics	46.9	25.7 12.8 2.5 6.0
Physical medicine and rehabilitation	42.5	14.0 <b>21.5 2.6 4.3</b>
Plastic surgery	55.3	12.0 32.7 4.1 6.4
Plastic surgery - integrated	61.2	14.4 35.1 4.8 6.9
Preventive medicine	34.2	15.2 5.2 7.1 6.8
Psychiatry	35.8	19.7 <b>9.3 2.5 4.3</b>
Radiation oncology	43.9	7.8 24.4 6.2 5.5
Radiology-diagnostic	48.0	12.2 <b>28.1 2.6</b> 5.2
Surgery	58.3	19.1 27.4 4.6 7.2
Vascular surgery - integrated	61.0	9.5 36.2 7.5 8.0
Thoracic surgery	65.1	13.4 36.7 7.4 7.7
Thoracic surgery - integrated	68.7	15.0 38.0 7.2 8.5
Urology	53.9	10.3 32.1 5.3 6.2
Transitional year	34.6	14.2 <b>13.4 1.7 5.2</b>
Internal medicine/Pediatrics	43.6	19.4 15.6 3.1 5.6
	(	25 50

#### ACGME Data Resource Book Academic Year 2012-2013

### Mean Number of Core Faculty, by Specialty

	MIN	MAX	Mean	Mean Number of Core Faculty
Allergy and immunology	1	27	5.7	
Anesthesiology	10	247	47.5	
Colon and rectal surgery	1	24	4.9	
Dermatology	1	22	8.4	
Emergency medicine	5	77	15.8	
Family medicine	1	81	11.2	
Internal medicine	3	58	14.0	
Medical genetics	1	18	5.9	
Neurological surgery	3	34	12.0	
Neurology	1	62	18.7	
Nuclear medicine	1	30	6.3	
Obstetrics and gynecology	2	66	18.9	
Ophthalmology	2	52	14.9	
Orthopaedic surgery	1	66	21.5	
Otolaryngology	5	28	15.0	
Pathology-anatomic and clinical	1	85	17.9	
Pediatrics	3	73	24.4	
Physical medicine and rehabilitation	1	43	14.5	
Plastic surgery	3	32	10.9	
Plastic surgery - integrated	2	85	17.8	
Preventive medicine	1	19	5.2	
Psychiatry	2	47	14.8	
Radiation oncology	3	25	8.1	
Radiology-diagnostic	9	128	29.0	
Surgery	3	110	28.6	
Vascular surgery - integrated	1	69	13.6	
Thoracic surgery	4	31	11.7	
Thoracic surgery - integrated	3	27	11.9	
Urology	2	30	11.9	
Transitional year	1	43	11.4	
Internal medicine/Pediatrics	1	19	5.0	
				0 5 10 15 20 25 30 35 40

Note: Core faculty in specialty programs include faculty, other than program directors, who devote at least 15 hours per week to resident education and administration. Core faculty should also evaluate the competency domains, work closely with and support the program director, assist in developing and implementing evaluation systems, and teach and advise residents.

#### ACGME Data Resource Book Academic Year 2012-2013

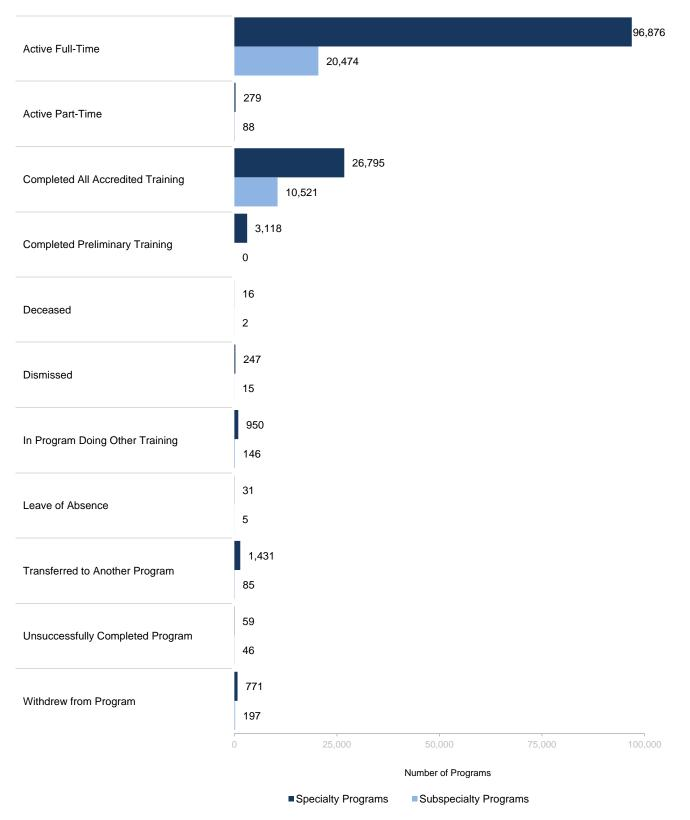
### Mean Number of Hours per Week Core Faculty Spent in Key Areas, by Specialty

	Total Hours					
Allergy and immunology	32.2	3.8	12.7	11.8 3.9		
Anesthesiology	39.2	3.5		30.2	<mark>2.6</mark> 2.9	
Colon and rectal surgery	37.3	2.7		27.7 3.4	3.5	
Dermatology	29.8	3.9	18.6	4.2 3.1		
Emergency medicine	40.0	9.3		20.8 5.	0 5.0	
Family medicine	27.7	5.0	19.3	1. <mark>0</mark> 2.5		
nternal medicine	31.8	6.9	16	.7 2.7 5.5		
Medical genetics	34.5	5.3	15.6	10.2 3.	3	
Neurological surgery	48.4	6.1		29.	5 7.2	5.6
Neurology	35.1	5.9	15.9	8.7 4	.5	
Nuclear medicine	38.3	3.8		24.8 5.1	4.5	
Obstetrics and gynecology	29.4	3.4	20	).7 <mark>2.4</mark> 2.8		
Ophthalmology	32.8	4.6	1	20.6 4.8 2.8		
Orthopaedic surgery	35.5	3.0		26.5 2.6	3.3	
Otolaryngology	42.9	5.6		27.6	5.3 4.3	
Pathology-anatomic and clinical	29.9	4.1	17.2	<b>4.1</b> 4.5		
Pediatrics	30.3	4.7	19.1	<mark>2.7</mark> 3.9		
Physical medicine and rehabilitation	31.4	3.4	23	3.9 1. <mark>7</mark> 2.4		
Plastic surgery	41.3	4.6		27.9	4.3 4.5	
Plastic surgery - integrated	42.3	5.9		26.7	4.5 5.2	
Preventive medicine	30.4	8.7	10.6	<b>6.2</b> 5.0		
Psychiatry	26.8	6.1	14.6	<mark>3.3</mark> 2.8		
Radiation oncology	35.1	3.5		22.1 5.4 4	.2	
Radiology-diagnostic	41.6	3.9		30.1	3.5 4.1	
Surgery	45.0	6.6		28.5	4.9 5	.0
Vascular surgery - integrated	50.4	7.5		3	30.4 6.6	5.9
Thoracic surgery	52.1	6.9			31.6	7.6 6.0
Thoracic surgery - integrated	57.8	7.5			34.5	7.5
Urology	41.1	4.9		26.5	5.6 4.2	
Transitional year	30.7	5.5	19.2	1.6 4.4		
Internal medicine/Pediatrics	36.6	9.9		18.9 3.1	4.7	
		0		<sup>25</sup> Mean	Number of	Hours 50
	Admin	istration	Clinical S		Resea	

Note: Core faculty in specialty programs include faculty, other than program directors, who devote at least 15 hours per week to resident education and administration. Core faculty should also evaluate the competency domains, work closely with and support the program director, assist in developing and implementing evaluation systems, and teach and advise residents.



### Number of Residents, by Status



Note: For the statuses Completed All Accredited Training, Completed Preliminary Training, Unsuccessfully Completed Program, Transferred, Withdrew, Dismissed, and Deceased, the resident left or completed the program between 9/1/2011 and 8/31/2012. All other statuses reflect the current academic year (7/1/2012 through 6/30/2013).

### Number of Residents, by Specialty and Subspecialty, Resident Year, and Position Type

		Resident Year									
		1		2		3		4	5	6	7
		Cat	Prel	Cat	Prel	Cat	Prel	Cat	Cat	Cat	Cat
Specialty	Number	#	#	#	#	#	#	#	#	#	#
OVERALL	117,717	39,782	3,529	33,021	398	29,331	43	8,991	2,291	219	112
Allergy and immunology	289	147		142			•				-
Anesthesiology	5,848	1,310		1,667		1,660		1,211			
- Adult cardiothoracic anesthesiology	165	165									
- Critical care medicine	131	131									•
- Obstetric anesthesiology	19	19									-
- Pain medicine	305	305									
- Pediatric anesthesiology	185	185									
Colon and rectal surgery	90	90									
Dermatology	1,240	408		422		399		11			
- Dermatopathology	85	85									
- Procedural dermatology	58	58									
Emergency medicine	5,590	1,799		1,730		1,678		383			
- Emergency medical services	8	8									
- Medical toxicology	55	28		27							
- Pediatric emergency medicine	80	36		28		16					
- Sports medicine	9	9									
- Undersea and hyperbaric medicine	7	7									-
Family medicine	10,060	3,456		3,408		3,196					
- Geriatric medicine	64	64									
- Hospice and palliative medicine	182	182									
- Sports medicine	181	181									
Internal medicine	23,597	7,274	2,111	7,192	20	7,000					
- Advanced heart failure and transplant cardiology	35	35									
- Cardiovascular disease	2,548	914		854		780					
- Clinical cardiac electrophysiology	150	150									
- Critical care medicine	199	121		78							
- Endocrinology, diabetes, and metabolism	581	293		288							
- Gastroenterology	1,428	480		495		453					
- Geriatric medicine	256	256									
- Hematology	20	10		10							
- Hematology and oncology	1,552	532		527		493					
- Infectious disease	751	377		374							
- Interventional cardiology	302	302									
- Nephrology	900	476		424							
- Oncology	85	46		39							
- Pulmonary disease	83	43		40							
<ul> <li>Pulmonary disease and critical care medicine</li> </ul>	1,489	531		498		460					
<ul> <li>Rheumatology</li> </ul>	424	221		203							•
- Sleep medicine	154	154									•
- Transplant hepatology	32	32									
Medical genetics	79	36		37	•	3		3			
- Molecular genetic pathology	44	44	•			Ŭ					
<ul> <li>Medical biochemical genetics</li> </ul>	6	6		•		· ·		:			•
Neurological surgery	1,212	202	·	198		197	•	185	152	166	112
<ul> <li>Endovascular surgical neuroradiology</li> </ul>	3	3	•			107	•				112

Note: Highlighted specialties represent specialties that lead to initial board certification, classified as the GME pipeline. 'Cat' = categorical resident positions 'Prel' = preliminary resident positions.

#### ACGME Data Resource Book Academic Year 2012-2013

# Number of Residents, by Specialty and Subspecialty, Resident Year, and Position Type (continued)

						Residen	nt Year				
		1		2		3		4	5	6	7
		Cat	Prel	Cat	Prel	Cat	Prel	Cat	Cat	Cat	Cat
Specialty	Number	#	#	#	#	#	#	#	#	#	#
Neurology	2,139	631		645		629		234			
- Child neurology	308	112		108		88					
- Clinical neurophysiology	238	238									
- Endovascular surgical neuroradiology	2	2									
- Neuromuscular medicine	45	45									
- Neurodevelopmental disabilities	18	3		3		8		4			
- Vascular neurology	94	94		· .							
Nuclear medicine	120	45		41		34					
Obstetrics and gynecology	4,993	1,265	21	1,248		1,224		1,235			
<ul> <li>Female pelvic medicine and reconstructive surgery</li> </ul>	75	27		26		22					<u>.</u>
Ophthalmology	1,417	469		469		479					
<ul> <li>Ophthalmic plastic and reconstructive surgery</li> </ul>	5	3		2							
Orthopaedic surgery	3,523	716		724		710		697	676		_
- Adult reconstructive orthopaedics	42	42									-
- Foot and ankle orthopaedics	17	17									
- Hand surgery	128	128									
- Musculoskeletal oncology	16	16									
- Orthopaedic sports medicine	223	223									
- Orthopaedic surgery of the spine	32	32									
- Orthopaedic trauma	16	16		•		•					•
- Pediatric orthopaedics	35	35				•					
Otolaryngology	1,472	313		299		294		288	278		
- Neurotology	28	13		15		201			210		
- Pediatric otolaryngology	20	24				•		•			
Pathology-anatomic and clinical	2,340	619	•	611	•	595	•	515	•	•	•
- Blood banking/transfusion medicine	50	50	•	011		000	•				•
- Chemical pathology		00	·	•	•	•	•	•			•
- Cytopathology	139	139	•	•		•	•	•			
- Forensic pathology	33	33	•	•		•	•	•	•	•	•
- Hematology	133	133	•	•	•	•	•	•	•	·	•
	9		•	•	·	•	•	•	•	•	•
- Medical microbiology		9	•		•	•	•	•	•	•	•
- Neuropathology	40	21		19	•	•	•	•	•	•	•
- Pediatric pathology	18	18	•	•	·	•		•	•	•	•
- Selective pathology	151	151					•		•	•	•
Pediatrics	8,669	2,977	55	2,898	31	2,708	•	•	·	•	•
- Adolescent medicine	77	34	•	20	•	23		•	•	•	•
- Child abuse pediatrics	31	10		11		10	•	•	•		•
- Neonatal-perinatal medicine	661	232	•	230	•	199	•	•	•	•	•
- Pediatric cardiology	401	139	•	131	•	131	·	•	•	•	•
- Pediatric critical care medicine	410	154	•	138	•	118	•	•	·	•	•
- Pediatric emergency medicine	331	122		114	•	95		•	•	•	-
- Pediatric endocrinology	253	85		80		88		•	·	•	•
- Pediatric gastroenterology	269	92	•	93		84	•	•	•	•	•
- Pediatric hematology/oncology	442	156	-	149		137	•	•	•	•	•
- Pediatric infectious diseases	185	62	-	60		63	•	•	•	•	•
- Pediatric nephrology	122	45	•	35		42	•	· -	·	•	•

Note: Highlighted specialties represent specialties that lead to initial board certification, classified as the GME pipeline. 'Cat' = categorical resident positions 'Prel' = preliminary resident positions.

## Number of Residents, by Specialty and Subspecialty, Resident Year, and Position Type (continued)

		Resident Year									
		1		2 3				4	5	6	7
		Cat	Prel	Cat	Prel	Cat	Prel	Cat	Cat	Cat	Cat
Specialty	Number	#	#	#	#	#	#	#	#	#	#
- Pediatric pulmonology	160	57		50		53					
- Pediatric rheumatology	73	28		25		20					•
Pediatric sports medicine	22	20	•	20				•			•
<ul> <li>Developmental-behavioral pediatrics</li> </ul>	99	33		31		35		·			•
- Pediatric transplant hepatology	4	4						•	•		•
Physical medicine and rehabilitation	1,250	348	•	390	•	384	·	128	•	•	•
- Neuromuscular medicine	1,230	1	•	030	·	504	•	120	•	•	•
- Pediatric rehabilitation	18	11		7			•				•
- Spinal cord injury medicine	13	13	•	1			•	·	•	•	·
- Sports medicine	13	13		•	•	•	•	•	•	•	•
-	346	149		134	•	63	•	•	•	•	•
Plastic surgery		149	•		•	71	•			51	·
Plastic surgery - integrated	431		·	79	•	/ 1	•	66	63	51	•
- Craniofacial surgery	5	5	·	•	·	•	•	•	•	•	•
- Hand surgery	22	22	•		•		·	·	•	•	·
Preventive medicine	344	194	·	145	·	5	•	•	•	•	•
- Medical toxicology	3	2	·	1	·	•	•	•	•	•	•
- Undersea and hyperbaric medicine	2	2					•				
Psychiatry	5,034	1,355	•	1,362	•	1,336	•	981			•
- Addiction psychiatry	67	64		3			•		•	•	·
<ul> <li>Child and adolescent psychiatry</li> </ul>	855	453	•	402	•		•	•	•	•	•
- Forensic psychiatry	70	70	•	•	·						
- Geriatric psychiatry	67	67	•	-	·		•		•	•	·
<ul> <li>Psychosomatic medicine</li> </ul>	53	53									
Radiation oncology	676	192		171	•	172	•	141	•	•	
Radiology-diagnostic	4,652	1,193		1,153		1,151		1,155			
<ul> <li>Abdominal radiology</li> </ul>	49	49			· .						
<ul> <li>Endovascular surgical neuroradiology</li> </ul>	7	7									
<ul> <li>Musculoskeletal radiology</li> </ul>	32	32		•					•	•	•
- Neuroradiology	252	252		•					•	•	•
- Nuclear radiology	16	16		-							
- Pediatric radiology	92	92									
- Vascular and interventional radiology	244	244									
Surgery	7,590	1,188	1,342	1,223	347	1,214	43	1,128	1,105		
<ul> <li>Complex general surgical oncology</li> </ul>	73	35		38							•
- Hand surgery	7	7		-							
- Pediatric surgery	80	40		40							
- Surgical critical care	194	194									
- Vascular surgery	243	127		116							
- Vascular surgery - integrated	135	44		33		27		20	11		
Thoracic surgery	213	93		91		29					
<ul> <li>Congenital cardiac surgery</li> </ul>	7	7		-							
Thoracic surgery - integrated	63	21		16		13		8	3	2	
Urology	1,131	302		287		277		262	3		
<ul> <li>Female pelvic medicine and reconstructive surgery</li> </ul>	20	6		10		4					
- Pediatric urology	22	22			.						
Transitional year	1,184	1,184									
Internal medicine/Pediatrics	1,428	367		364		361		336			

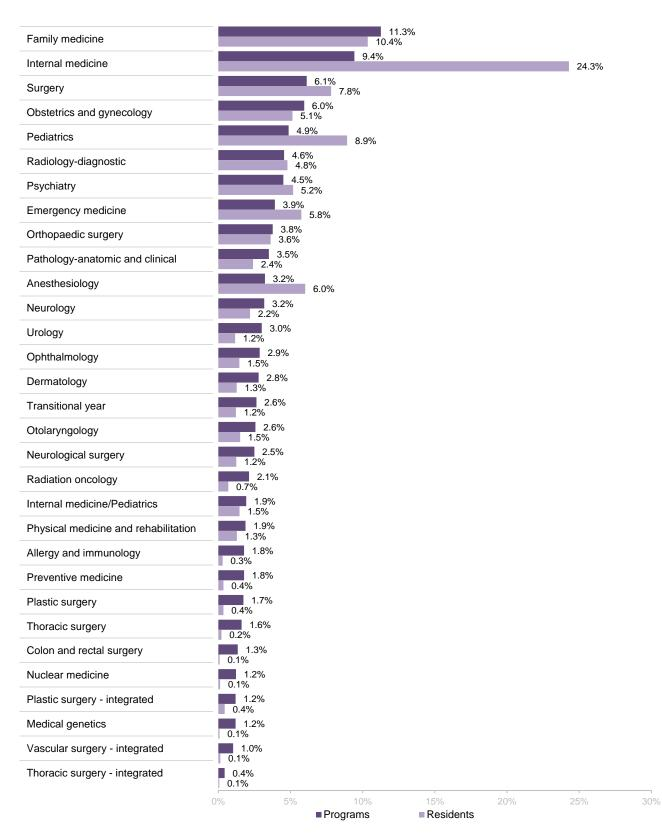
Note: Highlighted specialties represent specialties that lead to initial board certification, classified as the GME pipeline. 'Cat' = categorical resident positions 'Prel' = preliminary resident positions.

#### ACGME Data Resource Book Academic Year 2012-2013

#### Mean Number of Residents per Program, by Specialty

	Ν	Median	MIN	MAX	Mean	Mean Number of Resider
lergy and immunology	73	4	1	9	4	
nesthesiology	132	40	0	117	44.3	
colon and rectal surgery	55	1	0	5	1.6	1
Permatology	114	10	3	26	10.9	
mergency medicine	160	34	0	72	34.9	
amily medicine	460	21	0	65	21.9	
nternal medicine	385	51	0	180	61.3	
ternal medicine/Pediatrics	79	16	4	49	18.1	
ledical genetics	49	1	0	8	1.6	1
leurological surgery	102	12	1	27	11.9	
leurology	130	15.5	0	50	16.5	
luclear medicine	50	2	0	8	2.4	
bstetrics and gynecology	243	19	3	79	20.5	
phthalmology	117	11	3	27	12.1	
rthopaedic surgery	154	21	4	62	22.9	
tolaryngology	105	14	2	26	14	
athology-anatomic and clinical	143	15	2	37	16.4	
ediatrics	199	37	5	128	43.6	
nysical medicine and rehabilitation	77	15	2	42	16.2	
astic surgery	71	5	1	12	4.9	
astic surgery - integrated	49	10	0	18	8.8	
reventive medicine	73	4	0	28	4.7	
sychiatry	184	25	0	74	27.4	
adiation oncology	87	7	2	30	7.8	
adiology-diagnostic	186	22.5	3	71	25	
urgery	250	28	0	78	30.4	
noracic surgery	66	2.5	0	11	3.2	
noracic surgery - integrated	18	3	0	11	3.5	
ransitional year	108	10	0	29	11	
rology	123	8	0	20	9.2	
ascular surgery - integrated	42	3	0	10	3.2	-

#### Percentage of Programs and Residents in Each Specialty



Note: The percentages represent the number of programs/on duty residents in each specialty divided by all programs/on duty residents in specialty programs.

#### Number of Part-Time Residents, by Specialty and Subspecialty

	Total	Number of Part-Time	Percentage of the Part-Time Residents who are in this	Percentage of All Residents in this Specialty who are
Specialty	Residents	Residents	Specialty	Part-Time
OVERALL	117,717	367	100.0%	0.3%
Allergy and immunology	289	2	0.5%	0.7%
Anesthesiology	5,848	14	3.8%	0.2%
- Adult cardiothoracic anesthesiology	165	2	0.5%	1.2%
- Critical care medicine	131	•	•	•
- Obstetric anesthesiology	19	•	•	•
- Pain medicine	305	•	•	•
- Pediatric anesthesiology	185	·		•
Colon and rectal surgery	90			
Dermatology	1,240	6	1.6%	0.5%
- Dermatopathology	85	1	0.3%	1.2%
- Procedural dermatology	58	•		
Emergency medicine	5,590	20	5.4%	0.4%
- Emergency medical services	8			
- Medical toxicology	55			
- Pediatric emergency medicine	80			
- Sports medicine	9			
- Undersea and hyperbaric medicine	7			
Family medicine	10,060	29	7.9%	0.3%
- Geriatric medicine	64	2	0.5%	3.1%
- Hospice and palliative medicine	182	3	0.8%	1.6%
- Sports medicine	181	4	1.1%	2.2%
Internal medicine	23,597	48	13.1%	0.2%
- Advanced heart failure and transplant cardiology	35			
- Cardiovascular disease	2,548	7	1.9%	0.3%
- Clinical cardiac electrophysiology	150			
- Critical care medicine	199			
- Endocrinology, diabetes, and metabolism	581	1	0.3%	0.2%
- Gastroenterology	1,428	2	0.5%	0.1%
- Geriatric medicine	256	1	0.3%	0.4%
- Hematology	20			
- Hematology and oncology	1,552	2	0.5%	0.1%
- Infectious disease	751	2	0.5%	0.3%
- Interventional cardiology	302		•	•
- Nephrology	900	•		•
- Oncology	85		•	•
- Pulmonary disease	83		•	•
- Pulmonary disease and critical care medicine	1,489	3	0.8%	0.2%
- Rheumatology	424			
- Sleep medicine	154			
- Transplant hepatology	32			
Medical genetics	79			
- Molecular genetic pathology	44			
<ul> <li>Medical biochemical genetics</li> </ul>	6			
Neurological surgery	1,212	4	1.1%	0.3%
- Endovascular surgical neuroradiology	3	•		

## Number of Part-Time Residents, by Specialty and Subspecialty (continued)

	Total	Number of Part-Time	Percentage of the Part-Time Residents who are in this	Percentage of All Residents in this Specialty who are
Specialty	Residents	Residents	Specialty	Part-Time
Neurology	2,139	5	1.4%	0.2%
- Child neurology	308	3	0.8%	1.0%
- Clinical neurophysiology	238	1	0.3%	0.4%
- Endovasc surgical neuroradiology	2	•		
- Neuromuscular medicine	45	2	0.5%	4.4%
<ul> <li>Neurodevelopmental disabilities</li> </ul>	18	•		
- Vascular neurology	94	2	0.5%	2.1%
Nuclear medicine	120	•		
Obstetrics and gynecology	4,993	12	3.3%	0.2%
<ul> <li>Female pelvic medicine and reconstructive surgery</li> </ul>	75	•		
Ophthalmology	1,417	2	0.5%	0.1%
<ul> <li>Ophthalmic plastic and reconstructive surgery</li> </ul>	5			<u> </u>
Orthopaedic surgery	3,523	4	1.1%	0.1%
<ul> <li>Adult reconstructive orthopaedics</li> </ul>	42			
<ul> <li>Foot and ankle orthopaedics</li> </ul>	17			
- Hand surgery	128			
- Musculoskeletal oncology	16			
- Orthopaedic sports medicine	223			
- Orthopaedic surgery of the spine	32			
- Orthopaedic trauma	16			
- Pediatric orthopaedics	35			
Otolaryngology	1,472	4	1.1%	0.3%
- Neurotology	28			
- Pediatric otolaryngology	24			
Pathology-anatomic and clinical	2,340	7	1.9%	0.3%
- Blood banking/transfusion medicine	50			
- Chemical pathology				
- Cytopathology	139	1	0.3%	0.7%
- Forensic pathology	33			
- Hematology	133	2	0.5%	1.5%
- Medical microbiology	9	-		
- Neuropathology	40		•	·
- Pediatric pathology	18	•	•	·
- Selective pathology	151	2	0.5%	1.3%
Pediatrics	8,669	17	4.6%	0.2%
- Adolescent medicine	77	1	0.3%	1.3%
- Child abuse pediatrics	31		0.578	1.570
- Neonatal-perinatal medicine	661	3	0.8%	0.5%
- Pediatric cardiology				
6,	401	1	0.3%	0.2%
- Pediatric critical care medicine	410	1	0.3%	0.2%
- Pediatric emergency medicine	331	2	0.5%	0.6%
- Pediatric endocrinology	253	2	0.5%	0.8%
- Pediatric gastroenterology	269	•	•	
- Pediatric hematology/oncology	442	4	1.1%	0.9%
- Pediatric infectious diseases	185	2	0.5%	1.1%
- Pediatric nephrology	122	1	0.3%	0.8%

#### Number of Part-Time Residents, by Specialty and Subspecialty (continued)

	Total	Number of Part-Time	Percentage of the Part-Time Residents who are in this	Percentage of All Residents in this Specialty who are
Specialty	Residents	Residents	Specialty	Part-Time
- Pediatric pulmonology	160			
- Pediatric rheumatology	73	2	0.5%	2.7%
- Pediatric sports medicine	22			
- Developmental-behavioral pediatrics	99	2	0.5%	2.0%
- Pediatric transplant hepatology	4			
Physical medicine and rehabilitation	1,250	2	0.5%	0.2%
- Neuromuscular medicine	1			
- Pediatric rehabilitation	18			
- Spinal cord injury medicine	13			
- Sports medicine	13			
Plastic surgery	346	2	0.5%	0.6%
Plastic surgery - integrated	431			
- Craniofacial surgery	5			
- Hand surgery	22			
Preventive medicine	344	1	0.3%	0.3%
- Medical toxicology	3			
- Undersea and hyperbaric medicine	2			
Psychiatry	5,034	31	8.4%	0.6%
- Addiction psychiatry	67	3	0.8%	4.5%
- Child and adolescent psychiatry	855	11	3.0%	1.3%
- Forensic psychiatry	70	2	0.5%	2.9%
- Geriatric psychiatry	67	- 1	0.3%	1.5%
- Psychosomatic medicine	53	2	0.5%	3.8%
Radiation oncology	676	-	0.070	0.070
Radiology-diagnostic	4,652	12	3.3%	0.3%
- Abdominal radiology	4,052	12	5.576	0.37
<ul> <li>Endovasc surgical neuroradiology</li> </ul>	49 7	•	•	
	32	•	•	•
- Musculoskeletal radiology			0.20/	
- Neuroradiology	252 16	1	0.3% 0.3%	0.4% 6.3%
- Nuclear radiology	92	1	0.3%	0.3%
- Pediatric radiology				
- Vascular and interventional radiology	244	1	0.3%	0.4%
Surgery	7,590	42	11.4%	0.6%
- Complex general surgical oncology	73	•		
- Hand surgery	7	•	•	
- Pediatric surgery	80	•	•	
- Surgical critical care	194			
- Vascular surgery	243	2	0.5%	0.8%
- Vascular surgery - integrated	135	•	•	•
Thoracic surgery	213	•	•	•
- Congenital cardiac surgery	7	•	•	•
Thoracic surgery - integrated	63	•	•	
Urology	1,131	3	0.8%	0.3%
- Female pelvic medicine and reconstructive surgery	20			
- Pediatric urology	22	•		•
Transitional year	1,184	3	0.8%	0.3%
Internal medicine/Pediatrics	1,428	9	2.5%	0.6%

#### Number of Residents Completing a Program, by Specialty and Subspecialty

Specialty	Total Residents	Number of Completing Residents	Residents Completed Preliminary Training	Residents Completing All Accredited Training	Percentage of the Residents Completing All Accredited Training
OVERALL	117,717	40,434	3,118	37,316	100.0%
Allergy and immunology	289	145		145	0.4%
Anesthesiology	5,848	1,585		1,585	4.2%
- Adult cardiothoracic anesthesiology	165	165		165	0.4%
- Critical care medicine	131	113		113	0.3%
- Obstetric anesthesiology	19	1		1	0.0%
- Pain medicine	305	317		317	0.8%
- Pediatric anesthesiology	185	195		195	0.5%
Colon and rectal surgery	90	87		87	0.2%
Dermatology	1,240	389		389	1.0%
- Dermatopathology	85	85		85	0.2%
- Procedural dermatology	58	48		48	0.1%
Emergency medicine	5,590	1,576		1,576	4.2%
- Emergency medical services	8			,	0.0%
- Medical toxicology	55	19	-	19	0.1%
- Pediatric emergency medicine	80	30		30	0.1%
- Sports medicine	9	7	•	7	0.0%
- Undersea and hyperbaric medicine	5 7	5	•	5	0.0%
Family medicine	10,060	3,189	•	3,189	8.5%
- Geriatric medicine	64	62	•	62	0.2%
<ul> <li>Hospice and palliative medicine</li> </ul>	182	173		173	0.5%
- Sports medicine	181	168		168	0.5%
Internal medicine	23,597	8,902	1,849	7,053	18.9%
<ul> <li>Advanced heart failure and transplant cardiology</li> </ul>	35	13	1,049	13	0.0%
- Cardiovascular disease	2,548	824	•	824	2.2%
- Clinical cardiac electrophysiology	2,348	153	•	153	0.4%
Critical cardiac electrophysiology     Critical care medicine	199	118	·	118	0.4%
	581	282	·	282	0.3%
- Endocrinology, diabetes, and metabolism			•		
- Gastroenterology	1,428	449	•	449	1.2%
- Geriatric medicine	256	275	•	275	0.7%
- Hematology	20	13		13	0.0%
- Hematology and oncology	1,552	480	•	480	1.3%
- Infectious disease	751	365		365	1.0%
Interventional cardiology	302	291		291	0.8%
- Nephrology	900	454		454	1.2%
- Oncology	85	56	•	56	0.2%
- Pulmonary disease	83	36	•	36	0.1%
- Pulmonary disease and critical care medicine	1,489	475	•	475	1.3%
- Rheumatology	424	208	·	208	0.6%
- Sleep medicine	154	148		148	0.4%
- Transplant hepatology	32	25		25	0.1%
Medical genetics	79	33		33	0.1%
- Molecular genetic pathology	44	42		42	0.1%
- Medical biochemical genetics	6	5		5	0.0%
Neurological surgery	1,212	144		144	0.4%
<ul> <li>Endovascular surgical neuroradiology</li> </ul>	3	1		1	0.0%

Note: Counts reflect residents completing a program between 9/1/2011 and 8/31/2012. Highlighted specialties represent specialties that lead to initial board certification, classified as GME pipeline.

#### Number of Residents Completing a Program, by Specialty and Subspecialty (continued)

Specialty	Total Residents	Number of Completing Residents	Residents Completed Preliminary Training	Residents Completing All Accredited Training	Percentage of the Residents Completing All Accredited Training
Neurology	2,139	602	· · ·	602	1.6%
- Child neurology	308	97		97	0.3%
- Clinical neurophysiology	238	227		227	0.6%
- Endovascular surgical neuroradiology	2	4		4	0.0%
- Neuromuscular medicine	45	41		41	0.1%
<ul> <li>Neurodevelopmental disabilities</li> </ul>	18	5		5	0.0%
- Vascular neurology	94	80		80	0.2%
Nuclear medicine	120	56		56	0.2%
Obstetrics and gynecology	4,993	1,232	14	1,218	3.3%
- Female pelvic medicine and reconstructive surgery	75	· .		· .	0.0%
Ophthalmology	1,417	474		474	1.3%
- Ophthalmic plastic and reconstructive surgery	5	3		3	0.0%
Orthopaedic surgery	3,523	669	·	669	1.8%
- Adult reconstructive orthopaedics	42	39		39	0.1%
- Foot and ankle orthopaedics	17	18		18	0.0%
- Hand surgery	128	129		129	0.3%
- Musculoskeletal oncology	16	14	·	14	0.0%
- Orthopaedic sports medicine	223	214		214	0.6%
- Orthopaedic surgery of the spine	32	37	·	37	0.1%
- Orthopaedic trauma	16	17	•	17	0.0%
- Pediatric orthopaedics	35	34	•	34	0.1%
Otolaryngology	1,472	289	•	289	0.8%
- Neurotology	28	13	•	13	0.0%
- Pediatric otolaryngology	20	23		23	0.1%
Pathology-anatomic and clinical	2,340	603	•	603	1.6%
- Blood banking/transfusion medicine	50	48	•	48	0.1%
- Chemical pathology	50	40	•	40	0.0%
- Cytopathology	139	135	•	135	0.0%
- Forensic pathology	33	44	•	44	0.4%
- Hematology	133	130	•	130	0.1%
- Medical microbiology	9	5	•	5	0.0%
- Neuropathology	9 40	21	•	21	0.0%
- Pediatric pathology	18	20	•	20	0.1%
	-		•		
- Selective pathology Pediatrics	151	147	43	147	0.4% 7.1%
- Adolescent medicine	8,669 77	2,700 22	43	2,657 22	0.1%
			•		
- Child abuse pediatrics	31 661	3 214	•	3 214	0.0% 0.6%
- Neonatal-perinatal medicine			•		
<ul> <li>Pediatric cardiology</li> <li>Pediatric critical care medicine</li> </ul>	401	116		116	0.3%
	410	132		132	0.4%
- Pediatric emergency medicine	331	102		102	0.3%
- Pediatric endocrinology	253	74		74	0.2%
- Pediatric gastroenterology	269	84		84	0.2%
- Pediatric hematology/oncology	442	133		133	0.4%
- Pediatric infectious diseases	185	61	•	61	0.2%
- Pediatric nephrology	122	43		43	0.1%

Note: Counts reflect residents completing a program between 9/1/2011 and 8/31/2012. Highlighted specialties represent specialties that lead to initial board certification, classified as GME pipeline.

#### Number of Residents Completing a Program, by Specialty and Subspecialty (continued)

Specialty	Total Residents	Number of Completing Residents	Residents Completed Preliminary Training	Residents Completing All Accredited Training	Percentage of the Residents Completing All Accredited Training
- Pediatric pulmonology	160	46		46	0.1%
- Pediatric rheumatology	73	31		31	0.1%
- Pediatric sports medicine	22	19		19	0.1%
- Developmental-behavioral pediatrics	99	20		20	0.1%
- Pediatric transplant hepatology	4	5		5	0.0%
Physical medicine and rehabilitation	1,250	405		405	1.1%
- Neuromuscular medicine	1	1		1	0.0%
- Pediatric rehabilitation	18	10		10	0.0%
<ul> <li>Spinal cord injury medicine</li> </ul>	13	15		15	0.0%
- Sports medicine	13	15		15	0.0%
Plastic surgery	346	140		140	0.4%
Plastic surgery - integrated	431	55		55	0.1%
- Craniofacial surgery	5	3		3	0.0%
- Hand surgery	22	20		20	0.1%
Preventive medicine	344	185		185	0.5%
- Medical toxicology	3	3		3	0.0%
- Undersea and hyperbaric medicine	2	4		4	0.0%
Psychiatry	5,034	1,006	•	1,006	2.7%
- Addiction psychiatry	67	64	•	64	0.2%
<ul> <li>Child and adolescent psychiatry</li> </ul>	855	382	•	382	1.0%
- Forensic psychiatry	70	70		70	0.2%
- Geriatric psychiatry	67	68	•	68	0.2%
- Psychosomatic medicine	53	79		79	0.2%
Radiation oncology	676	160	•	160	0.2%
Radiology-diagnostic	4,652	1,149	•	1,149	3.1%
- Abdominal radiology	4,032	43	•	43	0.1%
<ul> <li>Endovascular surgical neuroradiology</li> </ul>	49 7	45		43	0.0%
<ul> <li>Musculoskeletal radiology</li> </ul>	32	36		36	0.0%
- Neuroradiology	252	244	•	244	0.7%
- Nuclear radiology	16	16		16	0.0%
- Pediatric radiology	92	92	•	92	0.2%
<ul> <li>Vascular and interventional radiology</li> </ul>	244	228	•	228	0.2%
	7,590	2,308	1,212	1,096	2.9%
Surgery - Complex general surgical oncology	7,590	2,300	1,212	1,090	0.0%
	73	10	•	10	0.0%
<ul><li>Hand surgery</li><li>Pediatric surgery</li></ul>	80	35	•	35	0.0%
• •			•		
- Surgical critical care	194 242	183	•	183	0.5%
- Vascular surgery	243	121	•	121	0.3%
- Vascular surgery - integrated	135	2	•	2	0.0%
Thoracic surgery	213	90		90	0.2%
- Congenital cardiac surgery	7	8	•	8	0.0%
Thoracic surgery - integrated	63		·		
Urology	1,131	258	•	258	0.7%
- Female pelvic medicine and reconstructive surgery	20	1	•	1	0.0%
- Pediatric urology	22	15		15	0.0%
Transitional year	1,184	1,146		1,146	3.1%
Internal medicine/Pediatrics	1,428	334		334	0.9%

Note: Counts reflect residents completing a program between 9/1/2011 and 8/31/2012. Highlighted specialties represent specialties that lead to initial board certification, classified as GME pipeline.

#### Number of Residents Not Graduating from a Program, by Specialty and Subspecialty

					Resident Stat	us	
	# Residents Not	% in Specialty Not	Deceased	Dismissed	Transferred	Unsuccessfully Completed Program	Withdrew
Specialty	Graduating	Graduating	#	#	#	#	#
OVERALL	2,869	2.4%	18	262	1,516	105	968
Allergy and immunology	3	1.0%			-		3
Anesthesiology	94	1.6%	2	11	32	2	47
<ul> <li>Adult cardiothoracic anesthesiology</li> </ul>	0	0.0%					•
Critical care medicine	4	3.1%				1	3
Obstetric anesthesiology	0	0.0%					
Pain medicine	5	1.6%				1	4
Pediatric anesthesiology	0	0.0%					
Colon and rectal surgery	0	0.0%	•			•	
Dermatology	4	0.3%		1	1	1	1
- Dermatopathology	1	1.2%				1	
Procedural dermatology	0	0.0%					
Emergency medicine	57	1.0%	1	11	20	1	24
Emergency medical services	0	0.0%					
Medical toxicology	0	0.0%					
Pediatric emergency medicine	2	2.5%					2
Sports medicine	0	0.0%					
Undersea and hyperbaric medicine	0	0.0%					
Family medicine	296	2.9%	1	46	112	10	127
Geriatric medicine	4	6.3%				1	3
Hospice and palliative medicine	2	1.1%					2
Sports medicine	2	1.1%		1			1
nternal medicine	376	1.6%	1	50	197	8	120
Advanced heart failure and transplant cardiology	0	0.0%					
Cardiovascular disease	32	1.3%		3	13	1	15
Clinical cardiac electrophysiology	3	2.0%				1	2
Critical care medicine	8	4.0%			7		1
Endocrinology, diabetes, and metabolism	6	1.0%			1		5
Gastroenterology	7	0.5%	•	1	1	3	2
Geriatric medicine	9	3.5%	•		2	1	6
Hematology	3	15.0%	•		3		
Hematology and oncology	21	1.4%	•		12	1	8
Infectious disease	8	1.1%			2	1	5
Interventional cardiology	1	0.3%				1	
Nephrology	15	1.7%			2		13
Oncology	6	7.1%	1		4	1	
Pulmonary disease	1	1.2%			1		
Pulmonary disease and critical care medicine	18	1.2%		1	6	1	10
Rheumatology	6	1.4%			1		5
Sleep medicine	2	1.3%					2
Transplant hepatology	0	0.0%					
Medical genetics	6	7.6%			2		4
Molecular genetic pathology	0	0.0%					
Medical biochemical genetics	0	0.0%					
Neurological surgery	32	2.6%	•	5	11	1	15
Endovascular surgical neuroradiology	0	0.0%					

# Number of Residents Not Graduating from a Program, by Specialty and Subspecialty (continued)

					Resident Sta	tus	
	# Residents Not	% in Specialty Not	Deceased	Dismissed	Transferred	Unsuccessfully Completed Program	Withdrew
Specialty	Graduating	Graduating	#	#	#	#	#
Neurology	52	2.4%		3	28		21
- Child neurology	4	1.3%	•	1	1		2
- Clinical neurophysiology	3	1.3%	•				3
- Endovascular surgical neuroradiology	0	0.0%	•				
- Neuromuscular medicine	0	0.0%	•				
- Neurodevelopmental disabilities	2	11.1%	•		1		1
- Vascular neurology	1	1.1%	•		•		1
Nuclear medicine	9	7.5%	•		6	•	3
Obstetrics and gynecology	139	2.8%	1	13	71	1	53
- Female pelvic medicine and reconstructive surgery	0	0.0%	•		•		•
Ophthalmology	21	1.5%	·	1	9	•	11
<ul> <li>Ophthalmic plastic and reconstructive surgery</li> </ul>	0	0.0%	•		•	•	
Orthopaedic surgery	29	0.8%	•	5	5	2	17
<ul> <li>Adult reconstructive orthopaedics</li> </ul>	0	0.0%					
<ul> <li>Foot and ankle orthopaedics</li> </ul>	0	0.0%					
- Hand surgery	0	0.0%	•				·
<ul> <li>Musculoskeletal oncology</li> </ul>	0	0.0%	•	•	•	•	•
- Orthopaedic sports medicine	0	0.0%	•	·	•	•	•
- Orthopaedic surgery of the spine	0	0.0%	•	•	•	•	
- Orthopaedic trauma	0	0.0%	•	•	•	•	
- Pediatric orthopaedics	1	2.9%	•	•		1	
Otolaryngology	13	0.9%	•	4	3	•	6
- Neurotology	0	0.0%	•				·
- Pediatric otolaryngology	0	0.0%	•				
Pathology-anatomic and clinical	95	4.1%	•	12	56	2	25
- Blood banking/transfusion medicine	0	0.0%	•	·			•
- Chemical pathology	0	0.0%	•		•		
- Cytopathology	4	2.9%	•	1	•	1	2
- Forensic pathology	0	0.0%	•		•	•	
- Hematology	0	0.0%	•	•	•	•	•
- Medical microbiology	2	0.0% 5.0%			•	•	2
<ul><li>Neuropathology</li><li>Pediatric pathology</li></ul>	2 1	5.6%	•	·	•	•	2
- Selective pathology	3	2.0%	•	1	1	1	
Pediatrics	211	2.4%	3	16	130	9	53
- Adolescent medicine	211	2.4%	5		1	5	1
- Child abuse pediatrics	0	0.0%	•	·	I		I
Neonatal-perinatal medicine	21	3.2%		1	6		14
- Pediatric cardiology	13	3.2%		•	4		9
<ul> <li>Pediatric critical care medicine</li> </ul>	16	3.9%		•	•	3	13
<ul> <li>Pediatric emergency medicine</li> </ul>	6	1.8%				U U	6
<ul> <li>Pediatric endocrinology</li> </ul>	6	2.4%		•	•	•	6
<ul> <li>Pediatric gastroenterology</li> </ul>	3	1.1%				1	2
<ul> <li>Pediatric hematology/oncology</li> </ul>	8	1.8%		1	1	•	6
			•	•		•	0
- Pediatric infectious diseases	5	2.7%			1		4

#### ACGME Data Resource Book Academic Year 2012-2013

# Number of Residents Not Graduating from a Program, by Specialty and Subspecialty (continued)

					Resident Stat	us	
	#	% in				Unsuccessfully	
	Residents	Specialty	Deeeeed	Dismissed	Transferred	Completed	Withdrew
Specialty	Not Graduating	Not Graduating	Deceased #	#	#	Program #	withdrew #
Pediatric pulmonology	2	1.3%			· ·		2
- Pediatric rheumatology	1	1.4%			1		
- Pediatric sports medicine	0	0.0%					
- Developmental-behavioral pediatrics	4	4.0%			1	2	1
- Pediatric transplant hepatology	0	0.0%					
Physical medicine and rehabilitation	23	1.8%		4	8		11
- Neuromuscular medicine	0	0.0%					
- Pediatric rehabilitation	1	5.6%					1
- Spinal cord injury medicine	0	0.0%					
- Sports medicine	0	0.0%					
Plastic surgery	3	0.9%			1		2
Plastic surgery - integrated	2	0.5%		1			1
- Craniofacial surgery	0	0.0%					
- Hand surgery	0	0.0%					
Preventive medicine	18	5.2%		5	3	2	8
- Medical toxicology	1	33.3%	•	0	Ū	-	1
Undersea and hyperbaric medicine	0	0.0%					
Psychiatry	496	9.9%	3	28	413	4	48
- Addiction psychiatry		3.0%	5	1	415	Ŧ	-+0
Child and adolescent psychiatry	34	4.0%	-	1	9	10	14
- Forensic psychiatry	1	4.0%	•	I	5	10	14
	1	1.4 %	•			I	1
- Geriatric psychiatry	0	0.0%	•	•	·	•	1
- Psychosomatic medicine	9	1.3%	•	·	5	•	4
Radiation oncology	9 86		•	2		2	
Radiology-diagnostic	0	1.8% 0.0%	•	2	54		28
- Abdominal radiology			•	•	·	•	•
Endovascular surgical neuroradiology	0	0.0%	•	·	•	•	•
- Musculoskeletal radiology	0	0.0%	•	·			
- Neuroradiology	4	1.6%			1	2	1
- Nuclear radiology	1	6.3%				1	
- Pediatric radiology	0	0.0%					
- Vascular and interventional radiology	6	2.5%	-			3	3
Surgery	366	4.8%	4	21	215	8	118
- Complex general surgical oncology	0	0.0%					
- Hand surgery	0	0.0%				•	
- Pediatric surgery	1	1.3%		1			
- Surgical critical care	6	3.1%	•		1	5	
- Vascular surgery	6	2.5%	1	1		•	4
- Vascular surgery - integrated	2	1.5%	•	1	1	•	
Thoracic surgery	8	3.8%	•	1	3	•	4
- Congenital cardiac surgery	0	0.0%	•	•	•	•	•
Thoracic surgery - integrated	2	3.2%		1	1		
Urology	14	1.2%		·	7	1	6
- Female pelvic medicine and reconstructive surgery	0	0.0%					
- Pediatric urology	0	0.0%					
Transitional year	30	2.5%		2	22		6
Internal medicine/Pediatrics	28	2.0%		3	15	5	5

#### Number of Residents Entering GME and the GME Pipeline, by Specialty

		PGY1 Residents	PGY1 Residents with No	PGY1 Residents with No Prior	Entering	Entering Pipeline
Specialty	PGY1 Residents	as % of Total	Prior Training	Training as % of Total	Pipeline Residents	Residents as % of Total
OVERALL	27,687	100.0%	26,881	100.0%	26,974	100.0%
Anesthesiology	923	3.3%	888	3.3%	1,310	4.9%
Dermatology					408	1.5%
Emergency medicine	1,799	6.5%	1,663	6.2%	1,799	6.7%
Family medicine	3,456	12.5%	3,339	12.4%	3,456	12.8%
Internal medicine	9,385	33.9%	9,208	34.3%	7,274	27.0%
Medical genetics	1	0.0%			36	0.1%
Neurological surgery	202	0.7%	197	0.7%	202	0.7%
Neurology	276	1.0%	246	0.9%	631	2.3%
Nuclear medicine					45	0.2%
Obstetrics and gynecology	1,286	4.6%	1,259	4.7%	1,265	4.7%
Ophthalmology					469	1.7%
Orthopaedic surgery	716	2.6%	695	2.6%	716	2.7%
Otolaryngology	313	1.1%	307	1.1%	313	1.2%
Pathology-anatomic and clinical	619	2.2%	565	2.1%	619	2.3%
Pediatrics	3,032	11.0%	2,996	11.1%	2,977	11.0%
Physical medicine and rehabilitation	77	0.3%	76	0.3%	348	1.3%
Plastic surgery					149	0.6%
Plastic surgery - integrated	101	0.4%	91	0.3%	101	0.4%
Preventive medicine					194	0.7%
Psychiatry	1,355	4.9%	1,313	4.9%	1,355	5.0%
Radiation oncology					192	0.7%
Radiology-diagnostic					1,193	4.4%
Surgery	2,530	9.1%	2,438	9.1%	1,188	4.4%
Vascular surgery - integrated	44	0.2%	40	0.1%	44	0.2%
Thoracic surgery - integrated	21	0.1%	19	0.1%	21	0.1%
Urology	•				302	1.1%
Transitional year <sup>1</sup>	1,184	4.3%	1,178	4.4%		
Internal medicine/Pediatrics	367	1.3%	363	1.4%	367	1.4%

<sup>1</sup>Transitional year is not classified as a pipeline specialty.

Note: Pipeline programs are programs within specialties that lead to initial board certification. 'Entering pipeline residents' are residents in pipeline specialties in year 1 (excluding prelim).

Postgraduate year 1 (PGY1) residents are those in positions that are available immediately after completion of medical school. PGY1 residents with no prior training are those PGY1 residents for whom we have no records in an ACGME-accredited training program during the previous ten academic years (since 2002-2003).

#### ACGME Data Resource Book Academic Year 2012-2013

## Number of Residents, by Medical School Type

Total Residents = 117,717

		Percent	Resident Count	Number of Residents
Specialty Programs	Canadian Medical School	0.1%	76	
	International Medical School	24.6%	23,946	
	Osteopathic Medical School	8.6%	8,399	
	US LCME-Accredited	66.6%	64,732	
	US Medical School Unknown	0.0%	2	
Subspecialty Programs	Canadian Medical School	0.6%	114	
	International Medical School	36.2%	7,434	
	Osteopathic Medical School	5.8%	1,197	
	US LCME-Accredited	57.4%	11,811	
	US Medical School Unknown	0.0%	6	
				0 20,000 40,000 60,000 80,000

# Number of Residents, by Medical School Type and Specialty and Subspecialty

						Medical Sc	hool Typ	be			
		Cana Medi Scho	ical	al International		Osteop Medical		US LO Accre Medical	dited	US Me Scho Unkno	ool
Specialty	Total Residents	#	%	#	%	#	%	#	%	#	%
OVERALL	117,717	190	0%	31,380	27%	9,596	8%	76,543	65%	8	0%
Allergy and immunology	289	2	1%	58	20%	12	4%	217	75%	0	0%
Anesthesiology	5,848	4	0%	713	12%	527	9%	4,603	79%	1	0%
- Adult cardiothoracic anesthesiology	165	2	1%	18	11%	12	7%	133	81%	0	0%
- Critical care medicine	131	0	0%	15	11%	8	6%	108	82%	0	0%
- Obstetric anesthesiology	19	0	0%	3	16%	0	0%	16	84%	0	0%
- Pain medicine	305	0	0%	61	20%	39	13%	205	67%	0	0%
- Pediatric anesthesiology	185	1	1%	26	14%	10	5%	148	80%	0	0%
Colon and rectal surgery	90	2	2%	19	21%	3	3%	66	73%	0	0%
Dermatology	1,240	0	0%	49	4%	18	1%	1,173	95%	0	0%
- Dermatopathology	85	2	2%	10	12%	1	1%	72	85%	0	0%
- Procedural dermatology	58	0	0%	1	2%	3	5%	54	93%	0	0%
Emergency medicine	5,590	2	0%	394	7%	675	12%	4,519	81%	0	0%
- Emergency medical services	. 8	0	0%	0	0%	1	12%	7	88%	0	0%
- Medical toxicology	55	0	0%	7	13%	6	11%	42	76%	0	0%
- Pediatric emergency medicine	80	0	0%	14	18%	8	10%	58	73%	0	0%
- Sports medicine	9	0	0%	1	11%	3	33%	5	56%	0	0%
- Undersea and hyperbaric medicine	7	0	0%	3	43%	0	0%	4	57%	0	0%
Family medicine	10,060	2	0%	3,583	36%	1,840	18%	4,635	46%	0	0%
- Geriatric medicine	64	0	0%	31	48%	7	11%	26	41%	0	0%
- Hospice and palliative medicine	182	1	1%	61	34%	16	9%	104	57%	0	0%
- Sports medicine	181	0	0%	50	28%	35	19%	96	53%	0	0%
Internal medicine	23,597	26	0%	10,214	43%	1,754	7%	11,603	49%	0	0%
- Advanced heart failure and transplant cardiology	35	2	6%	7	20%	2	6%	24	69%	0	0%
- Cardiovascular disease	2,548	6	0%	991	39%	108	4%	1,442	57%	1	0%
- Clinical cardiac electrophysiology	150	0	0%	63	42%	4	3%	82	55%	1	1%
- Critical care medicine	199	2	1%	120	60%	11	6%	66	33%	0	0%
- Endocrinology, diabetes, and metabolism	581	3	1%	290	50%	20	3%	268	46%	0	0%
- Gastroenterology	1,428	3	0%	437	31%	67	5%	921	64%	0	0%
- Geriatric medicine	256	1	0%	165	64%	15	6%	75	29%	0	0%
- Hematology	20	0	0%	7	35%	1	5%	12	60%	0	0%
- Hematology and oncology	1,552	4	0%	654	42%	70	5%	824	53%	0	0%
- Infectious disease	751	2	0%	362	48%	41	5%	346	46%	0	0%
- Interventional cardiology	302	1	0%	136	45%	18	6%	147	49%	0	0%
- Nephrology	900	1	0%	597	66%	44	5%	258	29%	0	0%
- Oncology	85	1	1%	52	61%	6	7%	26	31%	0	0%
- Pulmonary disease	83	0	0%	76	92%	3	4%	4	5%	0	0%
<ul> <li>Pulmonary disease and critical care medicine</li> </ul>	1,489	5	0%	657	44%	99	7%	728	49%	0	0%
- Rheumatology	424	0	0%	193	46%	37	9%	194	46%	0	0%
- Sleep medicine	154	3	2%	81	53%	6	4%	64	42%	0	0%
- Transplant hepatology	32	2	6%	4	13%	1	3%	25	78%	0	0%
Medical genetics	79	0	0%	31	39%	0	0%	48	61%	0	0%
- Molecular genetic pathology	44	1	2%	17	39%	4	9%	40 22	50%	0	0%
<ul> <li>Molecular genetic pathology</li> <li>Medical biochemical genetics</li> </ul>	6	0	2 %	3	50%	4 0	0%	3	50 <i>%</i>	0	0%
Neurological surgery	1,212	0	0%	119	10%	6	0%	1,087	90%	0	0%
<ul> <li>Endovascular surgical neuroradiology</li> </ul>	3	0	0%	0	0%	0	0%	3	100%	0	0%

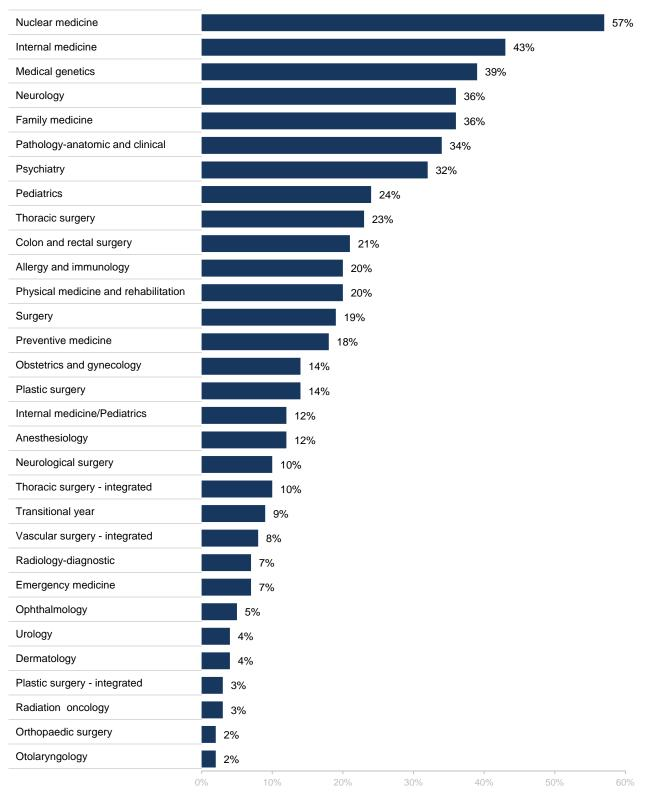
#### Number of Residents, by Medical School Type and Specialty and Subspecialty (continued)

						Medical Sc	hool Typ	e			
		Cana Med Sch	ical	Interna Medical	tional	Osteop Medical	bathic	US Lo Accre Medical	dited	US Me Scho Unkno	ool
Specialty	Total Residents	#	%	#	%	#	%	#	%	#	%
Neurology	2,139	2	0%	767	36%	192	9%	1,178	55%	0	0%
- Child neurology	308	0	0%	104	34%	10	3%	194	63%	0	0%
- Clinical neurophysiology	238	2	1%	75	32%	20	8%	141	59%	0	0%
- Endovascular surgical neuroradiology	2	0	0%	1	50%	0	0%	1	50%	0	0%
- Neuromuscular medicine	45	2	4%	15	33%	0	0%	28	62%	0	0%
<ul> <li>Neurodevelopmental disabilities</li> </ul>	18	0	0%	2	11%	0	0%	16	89%	0	0%
- Vascular neurology	94	1	1%	38	40%	7	7%	48	51%	0	0%
Nuclear medicine	120	1	1%	68	57%	5	4%	46	38%	0	0%
Obstetrics and gynecology	4,993	2	0%	700	14%	520	10%	3,771	76%	0	0%
<ul> <li>Female pelvic medicine and reconstructive surgery</li> </ul>	75	3	4%	16	21%	3	4%	53	71%	0	0%
Ophthalmology	1,417	1	0%	74	5%	16	1%	1,326	94%	0	0%
- Ophthalmic plastic and reconstructive surgery	5	0	0%	0	0%	0	0%	5	100%	0	0%
Orthopaedic surgery	3,523	0	0%	81	2%	32	1%	3,410	97%	0	0%
- Adult reconstructive orthopaedics	42	3	7%	11	26%	2	5%	26	62%	0	0%
- Foot and ankle orthopaedics	17	0	0%	0	0%	0	0%	17	100%	0	0%
- Hand surgery	128	3	2%	5	4%	4	3%	116	91%	0	0%
<ul> <li>Musculoskeletal oncology</li> </ul>	16	1	<b>2</b> % 6%	1	6%	1	6%	13	81%	0	0%
<ul> <li>Orthopaedic sports medicine</li> </ul>	223	4	2%	18	8%	21	9%	180	81%	0	0%
<ul> <li>Orthopaedic surgery of the spine</li> </ul>	32	0	0%	10	34%	3	9%	18	56%	0	0%
- Orthopaedic trauma	16	2	13%	1	6%	1	6%	12	75%	0	0%
- Pediatric orthopaedics	35	1	3%	9	26%	1	3%	24	69%	0	0%
Otolaryngology	1,472	1	0%	25	2%	5	0%	1,441	98%	0	0%
- Neurotology	28	1	4%	1	4%	0	0%	26	93%	0	0%
- Pediatric otolaryngology	24	0	0%	1	4%	0	0%	23	96%	0	0%
Pathology-anatomic and clinical	2,340	1	0%	790	34%	175	7%	1,374	59%	0	0%
- Blood banking/transfusion medicine	50	0	0%	16	32%	3	6%	31	62%	0	0%
- Chemical pathology	0	0	070	0	0270	0	070	0	0270	0	070
- Cytopathology	139	2	1%	53	38%	6	4%	78	56%	0	0%
- Forensic pathology	33	1	3%	5	15%	4	12%	23	70%	0	0%
- Hematology	133	0	0%	55	41%	1	1%	76	57%	1	1%
- Medical microbiology	9	1	11%	2	22%	0	0%	6	67%	0	0%
- Neuropathology	40	1	3%	18	45%	1	3%	20	50%	0	0%
- Pediatric pathology	18	1	6%	7	39%	1	6%	20	50%	0	0%
- Selective pathology	151	4	3%	, 67	44%	7	5%	71	47%	2	1%
Pediatrics	8,669	8	0%	2,051	24%	933	11%	5,677	65%	0	0%
- Adolescent medicine	77	0	0%	13	17%	5	6%	59	77%	0	0%
- Child abuse pediatrics	31	0	0%	2	6%	1	3%	28	90%	0	0%
- Neonatal-perinatal medicine	661	0	0%	235	36%	47	7%	379	57%	0	0%
- Pediatric cardiology	401	2	0%	95	24%	23	6%	281	70%	0	0%
<ul> <li>Pediatric cardiology</li> <li>Pediatric critical care medicine</li> </ul>	410	0	0%	131	32%	32	8%	201	60%	0	0%
<ul> <li>Pediatric emergency medicine</li> </ul>	331	5	2%	44	13%	30	9%	252	76%	0	0%
<ul> <li>Pediatric emergency medicine</li> <li>Pediatric endocrinology</li> </ul>	253	0	2% 0%	44 82	32%	30 19	9% 8%	152	60%	0	0%
<ul> <li>Pediatric endocrinology</li> <li>Pediatric gastroenterology</li> </ul>	253 269	2	0% 1%	82	32% 30%	19	6%	152	63%	0	0%
<ul> <li>Pediatric gastroenterology</li> <li>Pediatric hematology/oncology</li> </ul>	209 442	2 1	0%	02 126	30% 29%	19	4%	295	67%	1	0%
- i culatile nematology/oncology		I		120		19	470	290	07 70	1	070
<ul> <li>Pediatric infectious diseases</li> </ul>	185	1	1%	52	28%	8	4%	124	67%	0	0%

# Number of Residents, by Medical School Type and Specialty and Subspecialty (continued)

						Medical So	chool Typ	е			
		Cana Medi Sch	ical	Interna Medical		Osteo Medical		US LO Accre Medical	dited	US Me Scho Unkno	loc
Specialty	Total Residents	#	%	#	%	#	%	#	%	#	%
- Pediatric pulmonology	160	2	1%	59	37%	11	7%	88	55%	0	0%
- Pediatric rheumatology	73	0	0%	17	23%	3	4%	53	73%	0	0%
- Pediatric sports medicine	22	0	0%	4	18%	1	5%	17	77%	0	0%
- Developmental-behavioral pediatrics	99	0	0%	25	25%	8	8%	66	67%	0	0%
- Pediatric transplant hepatology	4	0	0%	1	25%	0	0%	3	75%	0	0%
Physical medicine and rehabilitation	1,250	1	0%	250	20%	348	28%	651	52%	0	0%
- Neuromuscular medicine	1	0	0%	0	0%	1	100%	0	0%	0	0%
- Pediatric rehabilitation	18	0	0%	1	6%	6	33%	11	61%	0	0%
- Spinal cord injury medicine	13	0	0%	3	23%	2	15%	8	62%	0	0%
- Sports medicine	13	0	0%	2	15%	1	8%	10	77%	0	0%
Plastic surgery	346	1	0%	47	14%	5	1%	293	85%	0	0%
Plastic surgery - integrated	431	0	0%	14	3%	3	1%	414	96%	0	0%
- Craniofacial surgery	5	0	0%	0	0%	0	0%	5	100%	0	0%
- Hand surgery	22	2	9%	0	0%	1	5%	19	86%	0 0	0%
Preventive medicine	344	4	1%	62	18%	30	9%	248	72%	0	0%
- Medical toxicology	3	0	0%	0	0%	0	0%	3	100%	0	0%
- Undersea and hyperbaric medicine	2	0	0%	0	0%	0	0%	2	100%	0	0%
Psychiatry	5,034	4	0%	1,625	32%	569	11%	2,836	56%	0	0%
- Addiction psychiatry	67	4 0	0%	25	37%	2	3%	40	60%	0	0%
- Child and adolescent psychiatry	855	0	0%	312	36%	86	10%	457	53%	0	0%
- Forensic psychiatry	70	0	0%	15	21%	4	6%	437 51	73%	0	0%
- Geriatric psychiatry	67	1	1%	32	48%	4	6%	30	45%	0	0%
<ul> <li>Psychosomatic medicine</li> </ul>	53	0	0%	32 20	40 % 38%	4	2%	30	43 <i>%</i> 60%	0	0%
-	676	0	0%	20 19	30 %	7	2 // 1%	650	96%	0	0%
Radiation oncology	4,652	2	0%	342	3% 7%	220	5%	4,088	90% 88%	0	0%
Radiology-diagnostic	4,652									0	
- Abdominal radiology	-	3	6%	15	31%	1	2%	30	61%	-	0%
- Endovascular surgical neuroradiology	7	0	0%	2	29%	0	0%	5	71%	0	0%
- Musculoskeletal radiology	32	1	3%	4	13%	3	9%	24	75%	0	0%
- Neuroradiology	252	4	2%	59	23%	11	4%	178	71%	0	0%
- Nuclear radiology	16	0	0%	5	31%	0	0%	11	69%	0	0%
- Pediatric radiology	92	0	0%	21	23%	7	8%	64	70%	0	0%
- Vascular and interventional radiology	244	0	0%	41	17%	6	2%	197	81%	0	0%
Surgery	7,590	4	0%	1,449	19%	253	3%	5,884	78%	0	0%
- Complex general surgical oncology	73	1	1%	14	19%	1	1%	57	78%	0	0%
- Hand surgery	7	0	0%	3	43%	2	29%	2	29%	0	0%
- Pediatric surgery	80	0	0%	3	4%	0	0%	77	96%	0	0%
- Surgical critical care	194	5	3%	29	15%	17	9%	143	74%	0	0%
- Vascular surgery	243	2	1%	53	22%	13	5%	175	72%	0	0%
- Vascular surgery - integrated	135	0	0%	11	8%	1	1%	123	91%	0	0%
Thoracic surgery	213	3	1%	48	23%	14	7%	147	69%	1	0%
- Congenital cardiac surgery	7	0	0%	2	29%	0	0%	5	71%	0	0%
Thoracic surgery - integrated	63	0	0%	6	10%	2	3%	55	87%	0	0%
Urology	1,131	1	0%	50	4%	13	1%	1,067	94%	0	0%
- Female pelvic medicine and reconstructive surgery	20	3	15%	1	5%	1	5%	15	75%	0	0%
- Pediatric urology	22	3	14%	1	5%	0	0%	18	82%	0	0%
Transitional year	1,184	0	0%	112	9%	117	10%	955	81%	0	0%
Internal medicine/Pediatrics	1,428	2	0%	175	12%	104	7%	1,147	80%	0	0%

#### Specialties Organized by Largest Percentages of Residents Who Are International Medical Graduates (IMG)



Percentage of Residents Who Are IMG

# Number of Residents, by Specialty and Subspecialty and Sex

					S	ex			
	Total	Total	Fem	nale	Ма	le	Not Rep	oorted	
Specialty	Programs	Residents	#	%	#	%	#	%	
OVERALL	9,265	117,717	51,262	44%	59,990	51%	6,465	5%	
Allergy and immunology	73	289	177	61%	95	33%	17	6%	
Anesthesiology	132	5,848	1,993	34%	3,646	62%	209	4%	
Adult cardiothoracic anesthesiology	58	165	41	25%	117	71%	7	4%	
Critical care medicine	51	131	43	33%	82	63%	6	5%	
Obstetric anesthesiology	13	19	10	53%	8	42%	1	5%	
Pain medicine	97	305	66	22%	232	76%	7	2%	
Pediatric anesthesiology	46	185	99	54%	71	38%	15	8%	
Colon and rectal surgery	55	90	29	32%	58	64%	3	3%	
Dermatology	114	1,240	776	63%	435	35%	29	2%	
Dermatopathology	53	85	49	58%	36	42%			
Procedural dermatology	54	58	26	45%	32	55%			
Emergency medicine	160	5,590	2,053	37%	3,275	59%	262	5%	
Emergency medical services	10	8	3	38%	5	63%			
Medical toxicology	27	55	23	42%	28	51%	4	7%	
Pediatric emergency medicine	20	80	52	65%	28	35%			
Sports medicine	4	9	3	33%	6	67%			
Undersea and hyperbaric medicine	6	7	2	29%	5	71%			
Family medicine	460	10,060	5,480	54%	4,414	44%	166	2%	
Geriatric medicine	41	64	35	55%	28	44%	1	2%	
Hospice and palliative medicine	89	182	106	58%	71	39%	5	3%	
Sports medicine	113	181	58	32%	122	67%	1	1%	
nternal medicine	385	23,597	9,085	39%	11,803	50%	2,709	11%	
Advanced heart failure and transplant cardiology	25	35	15	43%	20	57%	2,100	,	
Cardiovascular disease	187	2,548	546	21%	1,963	77%	39	2%	
Clinical cardiac electrophysiology	107	150	15	10%	134	89%	1	1%	
Critical care medicine	34	199	57	29%	135	68%	7	4%	
Endocrinology, diabetes, and metabolism	132	581	386	25% 66%	187	32%	8	1%	
Gastroenterology	160	1,428	493	35%	915	64%	20	1%	
Geriatric medicine	100	256	495 156	61%	96	38%	4	2%	
Hematology	3	20	10	50%	90 10	50%		270	
Hematology and oncology	135		719	30 <i>%</i> 46%	805	50 <i>%</i> 52%	28	2%	
Infectious disease	135	1,552 751	368	40% 49%	362	52% 48%	20 21	3%	
	147	302	26	49% 9%	302 271		5	2%	
Interventional cardiology						90% 5.8%			
Nephrology	147	900	364	40%	521	58%	15	2%	
Oncology	13	85	39	46%	43	51%	3	4%	
Pulmonary disease	21	83	20	24%	63	76%		40	
Pulmonary disease and critical care medicine	138	1,489	487	33%	981	66%	21	1%	
Rheumatology	111	424	262	62%	153	36%	9	2%	
Sleep medicine	74	154	57	37%	92	60%	5	3%	
Transplant hepatology	36	32	14	44%	18	56%	•		
Aedical genetics	49	79	50	63%	29	37%	•		
Molecular genetic pathology	34	44	21	48%	23	52%	•		
Medical biochemical genetics	11	6	4	67%	2	33%			
leurological surgery	102	1,212	196	16%	996	82%	20	2%	

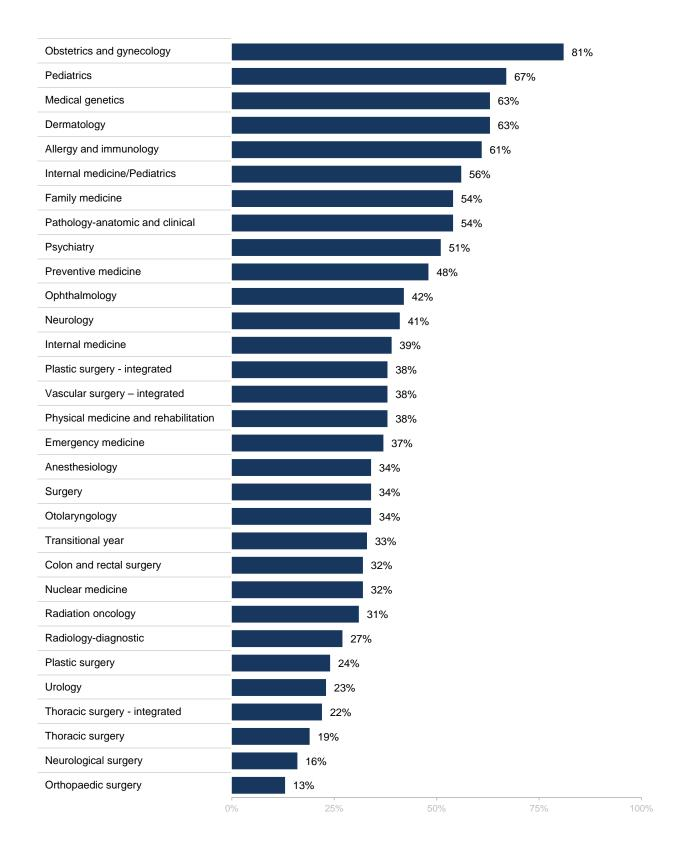
#### Number of Residents, by Specialty and Subspecialty and Sex (continued)

					Sex			
	Total	Total	Fei	male	Ма	le	Not Re	ported
Specialty	Programs	Residents	#	%	#	%	#	%
Neurology	130	2,139	884	41%	1,040	49%	215	10%
- Child neurology	70	308	184	60%	119	39%	5	2%
- Clinical neurophysiology	95	238	103	43%	125	53%	10	4%
- Endovascular surgical neuroradiology	2	2			2	100%		
- Neuromuscular medicine	34	45	21	47%	21	47%	3	7%
- Neurodevelopmental disabilities	9	18	16	89%	2	11%		
- Vascular neurology	75	94	40	43%	53	56%	1	1%
Nuclear medicine	50	120	38	32%	78	65%	4	3%
Obstetrics and gynecology	243	4,993	4,035	81%	866	17%	92	2%
- Female pelvic medicine and reconstructive surgery	44	75	57	76%	18	24%		
Ophthalmology	117	1,417	601	42%	771	54%	45	3%
- Ophthalmic plastic and reconstructive surgery	5	5	1	20%	4	80%		
Orthopaedic surgery	154	3,523	471	13%	2,896	82%	156	4%
- Adult reconstructive orthopaedics	21	42	1	2%	37	88%	4	10%
- Foot and ankle orthopaedics	8	17	3	18%	13	76%	1	6%
- Hand surgery	60	128	23	18%	94	73%	11	9%
<ul> <li>Musculoskeletal oncology</li> </ul>	11	16	5	31%	11	69%		
- Orthopaedic sports medicine	96	223	17	8%	189	85%	17	8%
- Orthopaedic surgery of the spine	17	32	3	9%	26	81%	3	9%
- Orthopaedic trauma	10	16	2	13%	11	69%	3	19%
- Pediatric orthopaedics	24	35	14	40%	21	60%		
Otolaryngology	105	1,472	494	34%	933	63%	45	3%
- Neurotology	18	28	9	32%	19	68%		0,0
- Pediatric otolaryngology	19	24	7	29%	16	67%	1	4%
Pathology-anatomic and clinical	143	2,340	1,258	54%	1,024	44%	58	2%
- Blood banking/transfusion medicine	48	50	25	50%	24	48%	1	2%
- Chemical pathology	0	0	0	0070	0	1070	0	270
- Cytopathology	92	139	78	56%	59	42%	2	1%
- Forensic pathology	34	33	22	67%	11	33%	-	170
- Hematology	85	133	67	50%	64	48%	2	2%
- Medical microbiology	13	9	6	67%	3	33%	-	270
- Neuropathology	33	40	19	48%	21	53%	•	•
- Pediatric pathology	27	18	12	67%	6	33%	•	•
- Selective pathology	69	151	85	56%	64	42%	2	1%
Pediatrics	199	8,669	5,802	67%	2,108	24%	759	9%
- Adolescent medicine	28	77	70	91%	2,100	9%	100	070
- Child abuse pediatrics	20	31	23	74%	7	23%	1	3%
- Neonatal-perinatal medicine	97	661	422	64%	233	35%	6	1%
- Pediatric cardiology	55	401	175	44%	233	55%	4	1%
<ul> <li>Pediatric cardiology</li> <li>Pediatric critical care medicine</li> </ul>	62	401	221	44 <i>%</i> 54%	184	35 <i>%</i> 45%	4 5	1%
<ul> <li>Pediatric emergency medicine</li> </ul>	51	331	232	54 <i>%</i> 70%	94	43 <i>%</i> 28%	5	2%
<ul> <li>Pediatric emergency medicine</li> <li>Pediatric endocrinology</li> </ul>	67	253	203	70% 80%	50	20%	5	2 /0
<ul> <li>Pediatric endocrinology</li> <li>Pediatric gastroenterology</li> </ul>	57	253 269	203 168	62%	100	20% 37%	1	0%
<ul> <li>Pediatric gastroenterology</li> <li>Pediatric hematology/oncology</li> </ul>	68	209 442	291	66%	147	37%	4	0% 1%
<ul> <li>Pediatric hematology/oncology</li> <li>Pediatric infectious diseases</li> </ul>	61					33% 32%		
		185	123	66%	59 45		3	2%
<ul> <li>Pediatric nephrology</li> </ul>	40	122	76	62%	45	37%	1	1%

# Number of Programs, by Specialty and Subspecialty and Sex (continued)

						Sex		
	Total	Total	Fe	male	м	ale	Not Re	ported
Specialty	Programs	Residents	#	%	#	%	#	%
- Pediatric pulmonology	50	160	106	66%	51	32%	3	2%
- Pediatric rheumatology	33	73	57	78%	14	19%	2	3%
- Pediatric sports medicine	14	22	10	45%	12	55%		
- Developmental-behavioral pediatrics	36	99	80	81%	18	18%	1	1%
- Pediatric transplant hepatology	6	4	2	50%	2	50%		
Physical medicine and rehabilitation	77	1,250	470	38%	754	60%	26	2%
- Neuromuscular medicine	1	1	1	100%				
- Pediatric rehabilitation	16	18	11	61%	6	33%	1	6%
- Spinal cord injury medicine	18	13	7	54%	6	46%		
- Sports medicine	12	13	5	38%	8	62%		
Plastic surgery	71	346	83	24%	253	73%	10	3%
Plastic surgery - integrated	49	431	163	38%	251	58%	17	4%
- Craniofacial surgery	7	5	100	0070	5	100%		170
- Hand surgery	, 16	22	6	27%	16	73%	•	•
Preventive medicine	73	344	166	48%	169	49%	9	3%
- Medical toxicology	2	3	100	33%	2	43 <i>%</i>	5	070
- Undersea and hyperbaric medicine	2	2	•	5570	2	100%	•	•
Psychiatry	184	5,034	2,546	51%	2,137	42%	351	7%
	45	5,034 67	2,340	40%	38	42 <i>%</i> 57%	2	3%
<ul> <li>Addiction psychiatry</li> <li>Child and adolescent psychiatry</li> </ul>	43 124	855	505	40% 59%	336	39%	2 14	3% 2%
	36	800 70	305 30	59% 43%	350	59% 51%	4	2% 6%
- Forensic psychiatry	55	67	30 42	43% 63%	22	33%	4	0% 4%
- Geriatric psychiatry		-					3	470
- Psychosomatic medicine	53	53	37	70%	16	30%		
Radiation oncology	87	676	210	31%	461	68%	5	1%
Radiology-diagnostic	186	4,652	1,274	27%	3,245	70%	133	3%
- Abdominal radiology	10	49	10	20%	39	80%	•	•
- Endovascular surgical neuroradiology	3	7			7	100%		
- Musculoskeletal radiology	14	32	5	16%	23	72%	4	13%
- Neuroradiology	85	252	52	21%	197	78%	3	1%
- Nuclear radiology	19	16	4	25%	12	75%	•	
- Pediatric radiology	46	92	48	52%	44	48%	•	
- Vascular and interventional radiology	92	244	36	15%	204	84%	4	2%
Surgery	250	7,590	2,565	34%	4,484	59%	541	7%
- Complex general surgical oncology	16	73	32	44%	39	53%	2	3%
- Hand surgery	1	7	2	29%	5	71%	•	•
- Pediatric surgery	44	80	30	38%	50	63%	•	
- Surgical critical care	107	194	72	37%	119	61%	3	2%
- Vascular surgery	104	243	68	28%	169	70%	6	2%
<ul> <li>Vascular surgery - integrated</li> </ul>	42	135	51	38%	79	59%	5	4%
Thoracic surgery	66	213	41	19%	167	78%	5	2%
<ul> <li>Congenital cardiac surgery</li> </ul>	11	7	2	29%	5	71%	•	
Thoracic surgery - integrated	18	63	14	22%	45	71%	4	6%
Urology	123	1,131	259	23%	847	75%	25	2%
- Female pelvic medicine and reconstructive surgery	9	20	15	75%	5	25%		
<ul> <li>Pediatric urology</li> </ul>	25	22	8	36%	13	59%	1	5%
Transitional year	108	4 4 0 4	204	000/		E00/	07	00/
Internal medicine/Pediatrics	100	1,184	391	33%	696	59%	97	8% 5%

#### Specialties Organized by Largest Percentages of Female Residents



#### Number of Residents, by Specialty and Subspecialty and Ethnicity

				Ethnicity			
	White, Non-	Asian Or Pacific		Black, Non-	Native American/		
Specialty	Hispanic	Islander	Hispanic	Hispanic	Alaskan	Other	Unknown
OVERALL	50,740	20,825	5,588	5,517	224	7,510	27,313
Allergy and immunology	105	70	8	14		22	70
Anesthesiology	2,727	912	178	272	6	273	1,480
- Adult cardiothoracic anesthesiology	85	29	4	8		4	35
- Critical care medicine	66	14	3	11		9	28
- Obstetric anesthesiology	4	7	3	2		1	2
- Pain medicine	130	63	9	11	1	27	64
- Pediatric anesthesiology	97	21	11	5		7	44
Colon and rectal surgery	50	10	4	1		9	16
Dermatology	668	151	36	46	3	61	275
- Dermatopathology	53	14	4	2		3	9
<ul> <li>Procedural dermatology</li> </ul>	33	4	3	1		5	12
Emergency medicine	3,400	627	241	268	14	159	881
- Emergency medical services	8						0
- Medical toxicology	30	8	2			3	12
<ul> <li>Pediatric emergency medicine</li> </ul>	44	9	10	7		2	8
- Sports medicine	6	1	0				2
- Undersea and hyperbaric medicine	4	2	1				0
Family medicine	5,182	1,914	687	716	45	574	942
- Geriatric medicine	22	13	6	2	2	6	13
<ul> <li>Hospice and palliative medicine</li> </ul>	89	28	13	8		17	27
- Sports medicine	123	19	4	11		8	16
Internal medicine	5,751	5,044	1,021	998	29	1,578	9,176
- Advanced heart failure and transplant cardiology	17	6	3	2		6	1
- Cardiovascular disease	841	637	128	103	2	340	497
<ul> <li>Clinical cardiac electrophysiology</li> </ul>	53	45	7	4		18	23
- Critical care medicine	75	36	11	6		27	44
<ul> <li>Endocrinology, diabetes, and metabolism</li> </ul>	199	166	33	15		67	101
- Gastroenterology	503	413	84	54	2	133	239
- Geriatric medicine	74	85	28	4		28	37
- Hematology	7	7	1	•			5
<ul> <li>Hematology and oncology</li> </ul>	576	423	52	59	3	154	285
<ul> <li>Infectious disease</li> </ul>	271	177	76	44		70	113
<ul> <li>Interventional cardiology</li> </ul>	110	77	6	11		55	43
- Nephrology	203	352	51	54	1	97	142
- Oncology	27	25	2	1		13	17
<ul> <li>Pulmonary disease</li> </ul>	9	30	7	4		22	11
- Pulmonary disease and critical care medicine	637	344	96	42	4	143	223
- Rheumatology	139	106	31	14	1	45	88
- Sleep medicine	50	38	15	7		19	25
<ul> <li>Transplant hepatology</li> </ul>	17	6	0	1	1		7
Medical genetics	41	16	10	1		2	9
<ul> <li>Molecular genetic pathology</li> </ul>	16	11	2	3		4	8
<ul> <li>Medical biochemical genetics</li> </ul>	2	4	0				0
Neurological surgery	599	187	54	55	3	99	215
<ul> <li>Endovascular surgical neuroradiology</li> </ul>		1	0				2

Note: Unknown ethnicity includeds both unknown and blank, while Other notates an ethnicity other than the ones available for selection.

## Number of Residents, by Specialty and Subspecialty and Ethnicity (continued)

Specialty         Hispanic         Islander         Hispanic         Hispanic         Hispanic         Alaskan         Other           Neurology         734         376         100         61         4         211           - Child neurology         145         46         14         6         .33           - Clinical neurophysiology         90         54         11         8         1         .31           - Endovascular surgical neuroradiology         .         1         0         1         .         .4           - Neuromuscular medicine         16         8         2         1         .         .4           - Neurodevelopmental disabilities         8         2         0         3         .1         .1           - Vascular neurology         32         222         8         1         .1         10           Nuclear medicine         47         24         7         4         1         16           Obstetrics and gynecology         2,756         563         299         460         24         .5           Ophthalmology         649         294         29         28         5         104           - Ophthalmology         1	Unknown           653           64           43           0           14           21           683           4           308           0           562           15           300           155           300           155           300           1           57           7           4
- Child neurology       145       46       14       6       .       33         - Clinical neurophysiology       90       54       11       8       1       31         - Endovascular surgical neuroradiology       .       1       0       1       .       .         - Neuromuscular medicine       16       8       2       1       .       .       .         - Neurodevelopmental disabilities       8       2       0       3       .       .       10         Nuclear medicine       47       24       7       4       1       16       0bstetrics and gynecology       .	64 43 0 14 4 21 683 4 308 0 562 15 5 30 1 5 5 30 1 57 7
Clinical neurophysiology       90       54       11       8       1       31         Endovascular surgical neuroradiology       .       1       0       1       .         Neuromuscular medicine       16       8       2       1       .       4         Neurodevelopmental disabilities       8       2       0       3       .       11         Vascular neurology       32       22       8       1       .       10         Nuclear medicine       47       24       7       4       1       16         Obstetrics and gynecology       2,756       563       299       460       9       223         - Female pelvic medicine and reconstructive surgery       46       14       2       4       .       5         Ophthalmic plastic and reconstructive surgery       46       14       0       .       .       .         Opthalmic plastic and reconstructive surgery       4       1       0       .       .       .         Othopaedic surgery       2,301       304       98       125       6       127         - Adult reconstructive orthopaedics       15       4       0       1       .       .	43 0 14 4 21 683 4 308 0 562 15 5 30 1 5 30 1 57 7
- Endovascular surgical neuroradiology       .       1       0       1       .          - Neuromuscular medicine       16       8       2       0       3        1         - Neurodevelopmental disabilities       8       2       0       3        10         - Vascular neurology       32       22       8       1        10         Nuclear medicine       47       24       7       4       1       16         Obstetrics and gynecology       2,756       563       299       460       9       223         - Female pelvic medicine and reconstructive surgery       46       14       2       4        5         Ophthalmic plastic and reconstructive surgery       44       1       0            Orthopaedic surgery       2,301       304       98       125       6       127         - Adult reconstructive orthopaedics       15       4       0       1           - Feot and ankle orthopaedics       10       1       3       2        11         - Orthopaedic sports medicine       134       12       4 <t< td=""><td>0 14 4 21 683 4 308 0 562 15 5 30 1 5 30 1 57 7</td></t<>	0 14 4 21 683 4 308 0 562 15 5 30 1 5 30 1 57 7
- Neuromuscular medicine       16       8       2       1       .       4         - Neurodevelopmental disabilities       8       2       0       3       .       1         - Vascular neurology       32       22       8       1       .       10         Nuclear medicine       47       24       7       4       1       16         Obstetrics and gynecology       2,756       563       299       460       9       223         - Female pelvic medicine and reconstructive surgery       46       14       2       4       .       5         Ophthalmology       649       294       29       28       5       104         - Ophthalmology       649       294       29       28       5       104         - Ophthalmology       649       294       29       28       5       104         - Othopaedic surgery       2,301       304       98       125       6       127         - Adult reconstructive orthopaedics       10       1       0       1       .       .         - Hand surgery       78       11       3       2       .       11         - Orthopaedic surgery of the s	14 4 21 683 4 308 0 562 15 5 30 1 5 30 1 57 7
· Neurodevelopmental disabilities       8       2       0       3       .       1         · Vascular neurology       32       22       8       1       .       10         Nuclear medicine       47       24       7       4       1       16         Obstetrics and gynecology       2,756       563       299       460       9       223         · Female pelvic medicine and reconstructive surgery       46       14       2       4       .       5         Ophthalmology       649       294       29       28       5       104         · Ophthalmology       649       294       29       28       5       104         · Ophthalmology       2,301       304       98       125       6       127         · Adult reconstructive orthopaedics       15       4       0       1       .       .         · Adult reconstructive orthopaedics       10       1       0       1       .       .         · Hand surgery       78       11       3       2       .       .       11         · Orthopaedic sports medicine       134       12       4       5       .       . <t< td=""><td>4 21 683 4 308 0 562 15 5 30 1 57 7</td></t<>	4 21 683 4 308 0 562 15 5 30 1 57 7
· Vascular neurology       32       22       8       1       .       10         Nuclear medicine       47       24       7       4       1       16         Obstetrics and gynecology       2,756       563       299       460       9       223         - Female pelvic medicine and reconstructive surgery       46       14       2       4       .       5         Ophthalmology       649       294       29       28       5       104         - Ophthalmic plastic and reconstructive surgery       4       1       0       .       .         Othopaedic surgery       2,301       304       98       125       6       127         - Adult reconstructive orthopaedics       15       4       0       1       .       .         - Foot and ankle orthopaedics       10       1       0       1       .       .         - Hand surgery       78       11       3       2       .       .       .         - Orthopaedic surgery of the spine       9       7       1       2       .       .       .         - Orthopaedic trauma       10       1       0       1       .       .       .	21 21 683 4 308 0 562 15 5 30 1 57 7
Nuclear medicine         47         24         7         4         1         16           Obstetrics and gynecology         2,756         563         299         460         9         223           - Female pelvic medicine and reconstructive surgery         46         14         2         4         .         5           Ophthalmology         649         294         29         28         5         104           - Ophthalmic plastic and reconstructive surgery         4         1         0         .         .         .           Orthopaedic surgery         2,301         304         98         125         6         127           - Adult reconstructive orthopaedics         15         4         0         1         .         .           - Foot and ankle orthopaedics         10         1         0         1         .         .           - Hand surgery         78         111         3         2         .         .           - Orthopaedic sports medicine         134         12         4         5         .         .           - Orthopaedic surgery of the spine         9         7         1         2         .         .           - Orth	21 683 4 308 0 562 15 5 30 1 57 7
Obstetrics and gynecology         2,756         563         299         460         9         223           - Female pelvic medicine and reconstructive surgery         46         14         2         4         .         5           Ophthalmology         649         294         29         28         5         104           - Ophthalmic plastic and reconstructive surgery         4         1         0         .         .           Orthopaedic surgery         2,301         304         98         125         6         127           - Adult reconstructive orthopaedics         15         4         0         1         .         .           - Foot and ankle orthopaedics         10         1         0         1         .         .           - Hand surgery         78         111         3         2         .         .           - Orthopaedic sports medicine         134         12         4         .         .         .           - Orthopaedic surgery of the spine         9         7         1         2         .         .           - Orthopaedics forts medicine         20         4         2         3         .         4           - Orthopaedics	683 4 308 0 562 15 5 30 1 57 7
- Female pelvic medicine and reconstructive surgery       46       14       2       4       .       5         Ophthalmology       649       294       29       28       5       104         - Ophthalmic plastic and reconstructive surgery       4       1       0       .       .         Orthopaedic surgery       2,301       304       98       125       6       127         - Adult reconstructive orthopaedics       15       4       0       1       .       .         - Foot and ankle orthopaedics       10       1       0       1       .       .         - Hand surgery       78       11       3       2       .       .         - Musculoskeletal oncology       10       1       1       2       .       .         - Orthopaedic surgery of the spine       9       7       1       2       .       .         - Orthopaedics urgery of the spine       9       7       1       2       .       .         - Pediatric orthopaedics       20       4       2       3       .       .         - Orthopaedics surgery of the spine       20       4       2       3       .       . <td< td=""><td>4 308 0 562 15 5 30 1 57 7</td></td<>	4 308 0 562 15 5 30 1 57 7
Ophthalmology         649         294         29         28         5         104           - Ophthalmic plastic and reconstructive surgery         4         1         0         .         .         .           Orthopaedic surgery         2,301         304         98         125         6         127           - Adult reconstructive orthopaedics         15         4         0         1         .         .           - Foot and ankle orthopaedics         10         1         0         1         .         .           - Hand surgery         78         11         3         2         .         4           - Musculoskeletal oncology         10         1         1         2         .         11           - Orthopaedic surgery of the spine         9         7         1         2         .         6           - Orthopaedic trauma         10         1         0         1         .         .           - Pediatric orthopaedics         20         4         2         3         .         4           Otolaryngology         871         218         35         36         6         70           - Neurotology         15         4<	308 0 562 15 5 30 1 57 7
- Ophthalmic plastic and reconstructive surgery       4       1       0       .       .         Orthopaedic surgery       2,301       304       98       125       6       127         - Adult reconstructive orthopaedics       15       4       0       1       .       .7         - Foot and ankle orthopaedics       10       1       0       1       .       .7         - Hand surgery       78       11       3       2       .       .4         - Musculoskeletal oncology       10       1       1       2       .       .1         - Orthopaedic surgery of the spine       134       12       4       .5       .       .11         - Orthopaedic surgery of the spine       9       7       1       2       .       .6         - Orthopaedic surgery of the spine       20       4       2       .3       .       .4         Otolaryngology       871       218       35       36       6       70         - Neurotology       17       3       2       .       .       .         - Pediatric otolaryngology       15       4       0       .       .       .	0 562 15 5 30 1 57 7
Orthopaedic surgery         2,301         304         98         125         6         127           - Adult reconstructive orthopaedics         15         4         0         1         .         7           - Foot and ankle orthopaedics         10         1         0         1         .         .           - Hand surgery         78         11         3         2         .         4           - Musculoskeletal oncology         10         1         1         2         .         1           - Orthopaedic sports medicine         134         12         4         5         .         11           - Orthopaedic surgery of the spine         9         7         1         2         .         6           - Orthopaedic surgery of the spine         9         7         1         2         .         6           - Orthopaedic trauma         10         1         0         1         .         .           - Pediatric orthopaedics         20         4         2         3         .         4           Otolaryngology         871         218         35         36         6         70           - Neurotology         15         4 <td>562 15 30 1 57 7</td>	562 15 30 1 57 7
- Adult reconstructive orthopaedics       15       4       0       1       .       7         - Foot and ankle orthopaedics       10       1       0       1       .       .         - Hand surgery       78       11       3       2       .       4         - Musculoskeletal oncology       10       1       1       2       .       1         - Orthopaedic sports medicine       134       12       4       5       .       11         - Orthopaedic surgery of the spine       9       7       1       2       .       6         - Orthopaedic trauma       10       1       0       1       .       .       .         - Pediatric orthopaedics       20       4       2       3       .       .       .         Otolaryngology       871       218       35       36       6       70         - Neurotology       17       3       2       .       .       .       .         - Pediatric otolaryngology       15       4       0       .       .       .       .	15 5 30 1 57 7
- Foot and ankle orthopaedics       10       1       0       1       .       .         - Hand surgery       78       11       3       2       .       4         - Musculoskeletal oncology       10       1       1       2       .       1         - Orthopaedic sports medicine       134       12       4       5       .       11         - Orthopaedic surgery of the spine       9       7       1       2       .       6         - Orthopaedic trauma       10       1       0       1       .       .         - Pediatric orthopaedics       20       4       2       3       .       4         Otolaryngology       871       218       35       36       6       70         - Neurotology       17       3       2       .       .       .         - Pediatric otolaryngology       15       4       0       .       .       .	5 30 1 57 7
- Hand surgery       78       11       3       2       .       4         - Musculoskeletal oncology       10       1       1       2       .       1         - Orthopaedic sports medicine       134       12       4       5       .       11         - Orthopaedic surgery of the spine       9       7       1       2       .       6         - Orthopaedic trauma       10       1       0       1       .       .         - Pediatric orthopaedics       20       4       2       3       .       4         Otolaryngology       871       218       35       36       6       70         - Neurotology       17       3       2       .       .       .         - Pediatric otolaryngology       15       4       0       .       .       .	30 1 57 7
- Musculoskeletal oncology       10       1       1       2       .       1         - Orthopaedic sports medicine       134       12       4       5       .       11         - Orthopaedic surgery of the spine       9       7       1       2       .       6         - Orthopaedic trauma       10       1       0       1       .       .         - Pediatric orthopaedics       20       4       2       3       .       4         Otolaryngology       871       218       35       36       6       70         - Neurotology       17       3       2       .       .       .         - Pediatric otolaryngology       15       4       0       .       .	1 57 7
- Orthopaedic sports medicine       134       12       4       5       .       11         - Orthopaedic surgery of the spine       9       7       1       2       .       6         - Orthopaedic trauma       10       1       0       1       .       .         - Pediatric orthopaedics       20       4       2       3       .       4         Otolaryngology       871       218       35       36       6       70         - Neurotology       17       3       2       .       .       .         - Pediatric otolaryngology       15       4       0       .       .       .	57 7
- Orthopaedic surgery of the spine       9       7       1       2       .       6         - Orthopaedic trauma       10       1       0       1       .       .         - Pediatric orthopaedics       20       4       2       3       .       4         Otolaryngology       871       218       35       36       6       70         - Neurotology       17       3       2       .       .       .         - Pediatric otolaryngology       15       4       0       .       .	7
- Orthopaedic trauma       10       1       0       1       .         - Pediatric orthopaedics       20       4       2       3       .       4         Otolaryngology       871       218       35       36       6       70         - Neurotology       17       3       2       .       .       .         - Pediatric otolaryngology       15       4       0       .       .	
Pediatric orthopaedics         20         4         2         3         4           Otolaryngology         871         218         35         36         6         70           Neurotology         17         3         2         .         .         .           Pediatric otolaryngology         15         4         0         .         .	4
Otolaryngology         871         218         35         36         6         70           - Neurotology         17         3         2         .	2
Neurotology1732Pediatric otolaryngology1540	236
- Pediatric otolaryngology 15 4 0	6
	5
Pathology-anatomic and clinical 1,069 469 106 71 2 179	444
- Blood banking/transfusion medicine 22 8 3 2 1 5	9
- Cytopathology 61 30 11 3 . 7	27
Forencie pathology 24 2	7
- Hematology 55 34 5 4 . 10	25
- Medical microbiology 6 1 1	1
- Neuropathology 21 8 3 1	7
- Pediatric pathology 6 2 1 3 . 1	5
- Selective pathology 49 46 11 6 . 8	31
Pediatrics 3,449 1,224 451 442 18 353	2,732
- Adolescent medicine 40 5 5 17 . 5	_,. 5
- Child abuse pediatrics 16 4 0 5 1 2	3
- Neonatal-perinatal medicine 315 152 37 38 . 42	77
- Pediatric cardiology 209 79 13 8 1 39	52
- Pediatric critical care medicine 218 61 29 17 1 48	36
- Pediatric emergency medicine 194 42 12 17 1 21	44
- Pediatric endocrinology 120 52 27 6 . 28	20
- Pediatric gastroenterology 112 60 15 14 . 31	37
- Pediatric hematology/oncology 224 73 23 15 1 36	70
- Pediatric infectious diseases 99 28 11 10 . 16	21
- Pediatric nephrology 44 32 11 10 . 18	7

Note: Unknown ethnicity includeds both unknown and blank, while Other notates an ethnicity other than the ones available for selection.

## Number of Residents, by Specialty and Subspecialty and Ethnicity (continued)

Specialty         Peadia         Hispanic         Hispanic		White,	Asian Or		Ethnicity Black,	Native		
- Pediatric pulmonology         62         26         8         5								
- Pediatric incurrental-behavioral pediatrics         37         12         7         3          3         11           - Pediatric sports medicine         12         4         1         3          2         0           Pediatric transplant hepatology         2         1         0           1           Pediatric transplant hepatology         2         1         0            0           Pediatric rehabilitation         76         3         1		-				Alaskan		
- Pediatric sports medicine         12         4         1         3         .         2         0           - Developmental-behavioral pediatrics         60         18         68         3         .         7         5           Pediatric ransplant hepatology         2         1         0         .         .         1           Physical medicine and rehabilitation         568         251         63         68         2         88         210           - Neuromuscular medicine         2         5         4         .         .         1         4         22           Sports medicine         6         3         1         .         .         1         2           Plastic surgery         174         444         15         13         .<								
Developmental behavioral pediatrics         60         18         6         3         .         7         5           Pediatric transplant hepatology         2         1         0         .         .         .         1           Physical medicine and rehabilitation         668         251         63         64         .         .         2         0           Pediatric rehabilitation         7         3         1         .         .         1         4         2           Spinal cord injury medicine         2         5         4         .         .         .         1         2           Plastic surgery - integrated         224         447         14         14         1         .				7				
- Pediatic transplant hepatology         2         1         0		12		1	3		2	0
Physical medicine and rehabilitation         568         251         63         68         2         88         210           • Neuromuscular medicine         .         .         1         0         .         .         0           Pediatric rehabilitation         7         3         1         .         1         4         2           Sports medicine         6         3         1         .         .         1         2           Plastic surgery         interview         .         0         1         .         <			18	6	3		7	5
- Neuromuscular medicine         .         1         0         .         .         0           - Pediatric rehabilitation         7         3         1         .         1         4         2           Spinal cord injury medicine         2         5         4         .         .2         0           Spinal cord injury medicine         6         3         1         .         .1         2           Plastic surgery integrated         224         47         14         14         1         24         107           - Craniolacial surgery         12         3         1         .         .         .66           Preventive medicine         164         52         22         37         1         15         53           - Medicial toxicology         3         .         0         .         .         .00           Preventive medicine         2         .0         .         .         .00         .         .         .00           Preschiatry         2118         972         305         282         14         295         1,048           - Addicion psychiatry         21         18         47         .1         .23								
- Pediatric rehabilitation         7         3         1         .         1         4         2           Sports medicine         6         3         1         .         .         1         2           Plastic surgery         174         44         15         13         .         .0           Plastic surgery         124         44         15         13         .         .0           - Cranical surgery         12         3         1         .         .         .0           - Cranical surgery         12         3         .0         0         .         .0         .0           - Medical toxicology         3          00         .         .0         .0         .0           Paychiatry         218         72         .00          .0         .0           - Grainatic baychiatry         218         14         3         6         .0         .0           - Sorts medicine         25         124         4         2         113         .0         .0         .0         .0         .0         .0         .0         .0         .0         .0         .0         .0         .0 <td< td=""><td>-</td><td>568</td><td></td><td></td><td>68</td><td>2</td><td>88</td><td></td></td<>	-	568			68	2	88	
- Spinal cord injury medicine         2         5         4           2         0           - Sports medicine         6         3         1           1         2           Plastic surgery         114         44         15         13           70           Plastic surgery         112         3         1 <t< td=""><td></td><td></td><td></td><td>0</td><td></td><td></td><td></td><td></td></t<>				0				
Sports medicine         6         3         1         .         .         1         2           Plastic surgery         174         44         15         13         .         .30         70           Plastic surgery         12         .         .0         1         .         .         .2           - Hand surgery         12         3         .         .0         1          .6           Preventive medicine         164         52         22         .7         1         15         533           - Medical toxicology         3          0          .0          .0           - Brychiatry         2.118         972         .05         .22         14         .255         .044           - Addiction psychiatry         28         14         .3         .6         .3         .13           - Forensic psychiatry         356         17.3         .69         .68         .3         .045           - Radiation concology         21         18         4         .7         .4         .9           - Psychosmatic medicine         2.50         14         124         .107         .10 <td></td> <td></td> <td></td> <td></td> <td>•</td> <td>1</td> <td></td> <td></td>					•	1		
Plastic surgery         integrated         174         44         15         13         .         30         70           Plastic surgery         integrated         224         47         14         14         1         24         107           - Craniofacial surgery         12         3         1         .<								
Plastic surgery - integrated         224         47         14         14         1         24         107           - Craniolacial surgery         2         .         0         1         .         .2           Hand surgery         12         3         1         .         .6           Preventive medicine         164         52         22         37         1         15         53           • Medical toxicology         3         .0         .         .0         .         .00           Psychiatry         2,118         972         305         282         14         295         1,048           - Addiction psychiatry         28         14         3         6         .3         3         13           - Child and acloescent psychiatry         21         18         4         7         .8         9           - Sychosomatic medicine         25         12         4         2         1         7         2           Radiation oncology         365         148         17         21         .29         96           Radiology-diagnostic         2,530         814         124         107         10         25         832								
- Craniofacial surgery       2       .       0       1       .       .       2         - Hand surgery       12       3       1       .       .       .       6         Preventive medicine       164       52       22       37       1       15       53         - Medical toxicology       3       .       0       .       .       .       0         - Indersea and hyperbaric medicine       2       .       0       .       .       .       0         - Addiction psychiatry       28       14       3       66       .       3       13         - Child and adolescent psychiatry       316       12       7       9       .       6       5         - Geriatric psychiatry       31       12       7       9       .       6       5         - Radiation oncology       365       148       17       2       1       7       2         Radiology-diagnostic       2.530       814       12       107       10       225       832         - Musculoskeletal radiology       15       3       1       .       .       4       9         - Neuroradiology <td< td=""><td></td><td></td><td></td><td></td><td></td><td></td><td></td><td></td></td<>								
Hand surgery         12         3         1         .         .         6           Preventive medicine         164         52         22         37         1         15         53           Medical toxicology         3         .         0         .         .         .         0           Psychiatry         2,118         972         305         282         14         295         1.048           - Addiction psychiatry         28         173         69         68         3         82         104           - Child and adolescent psychiatry         31         12         7         9         .         6         5           - Geriatric psychiatry         21         18         4         7         .         8         9           Psychosomatic medicine         25         12         4         2         1         7         2           Radiation oncology         365         148         17         21         .         .         .         .         .         .         29         96           Radiology-diagnostic         2,530         814         124         107         10         235         832			47			1	24	
Preventive medicine         164         52         22         37         1         15         53           • Medical toxicology         3         .         0         .         .         0           • Undersea and hyperbaric medicine         2         .         0         .         .         0           Psychiatry         2,118         972         305         282         14         295         1,048           • Addiction psychiatry         28         14         3         6         .         3         113           • Forensic psychiatry         31         12         7         9         .6         5           • Geriatric psychiatry         21         18         4         7         .         8         9           P-sychosomatic medicine         25         12         4         2         1         7         2         9         66           Radiation oncology         365         148         17         21         .2         9         66         55           Radiation oncology         365         148         124         107         10         235         832           Abdominal radiology         15         3			•	0	1		•	
· Medical toxicology       3       .       0       .       .       .       0         Psychiatry       2,118       972       305       282       14       295       1,048         Addiction psychiatry       28       14       3       6       .       3       13         Child and adolescent psychiatry       356       173       69       68       3       82       104         - Forensic psychiatry       31       12       7       9       .       6       5         - Geriatric psychiatry       21       18       4       7       .       8       9         Psychosomatic medicine       25       12       4       2       1       7       2         Radiology-diagnostic       2,530       814       17       21       .       29       96         Fadology-diagnostic       2,530       814       107       10       235       832         - Abdominal radiology       12       1       .       .       .       2       1         - Nucelar radiology       11       2       0       .       .       2       1         - Vascular and interventional radiology <t< td=""><td></td><td></td><td></td><td></td><td></td><td></td><td></td><td>6</td></t<>								6
- Undersea and hyperbaric medicine         2         .         0         .         .         .         0           Psychiatry         2,118         972         305         282         14         295         1,048           - Addiction psychiatry         28         14         3         6         .         3         13           - Child and adolescent psychiatry         316         12         7         9         .         6         5           - Geriatric psychiatry         21         18         4         7         .         8         9           - Psychosomatic medicine         25         12         4         2         1         7         29           Radiation oncology         365         148         17         21         .         29         Radiatology-diagnostic         2530         814         124         107         10         235         832           - Abdominal radiology         22         12         1         .         .         .         .         2         1           - Rediatic audiology         115         3         1         .         .         .         .         2         1           - Nuce			52		37	1	15	53
Psychiatry         2,118         972         305         282         14         295         1,048           - Addiction psychiatry         28         14         3         6         .3         13           - Child and adolescent psychiatry         356         173         69         68         3         82         104           - Forensic psychiatry         31         12         7         9         .6         5           - Geriatric psychiatry         21         18         4         7         .8         99           - Psychosomatic medicine         25         12         4         2         1         7         22           Radiation oncology         365         148         17         21         .29         96           Fadology-diagnostic         2.530         814         124         107         10         235         832           - Abdominal radiology         15         3         1         .         .4         9           - Nuccear radiology         108         48         11         5         .27         53           - Nuclear radiology         11         2         0         .         .22         1			•	0	•			0
- Addiction psychiatry       28       14       3       6       .       3       13         - Child and adolescent psychiatry       356       173       69       68       3       82       104         - Forensic psychiatry       31       12       7       9       .       6       5         - Geriatric psychiatry       21       18       4       7       .       8       9         - Psychosomatic medicine       25       12       4       2       1       7       2         Radiation oncology       365       148       17       21       .       29       96         Radiology-diagnostic       2,530       814       124       107       10       225       832         - Abdominal radiology       22       12       1       .       .       .       2         - Endovascular surgical neuroradiology       15       3       1       .       .       .       .       .       2       1         - Nuclear radiology       11       2       0       .       .       .       .       .       .       .       .       .       .       .       .       .       .	<ul> <li>Undersea and hyperbaric medicine</li> </ul>				•		•	0
- Child and adolescent psychiatry       356       173       69       68       3       82       104         - Forensic psychiatry       31       12       7       9       .       66       5         - Geriatric psychiatry       21       18       4       7       .       8       99         - Psychosomatic medicine       25       12       4       2       1       7       22         Radiatio oncology       365       148       17       21       .       .29       96         Radiology-diagnostic       2,530       814       124       107       10       235       832         - Addominal radiology       22       12       1       .       .4       9         Neuroradiology       15       3       1       .       .4       9         - Neuroradiology       11       2       0       .       .22       14         - Vascular and interventional radiology       128       39       7       2       .22       46         Surgery       3.604       920       375       381       9       478       1.823         - Complex general surgical oncology       31       15					282	14		1,048
Forensic psychiatry       31       12       7       9       .       6       5         Geriatric psychiatry       21       18       4       7       .       8       9         Psychosomatic medicine       25       12       4       2       1       7       2         Radialogy-diagnostic       2,530       814       174       107       10       235       832         Abdominal radiology       22       12       1       .       .       .       8       6         Endovascular surgical neuroradiology       4       1       0       .       .       .       .       22         Musculoskeletal radiology       15       3       1       . <td></td> <td></td> <td></td> <td></td> <td>6</td> <td></td> <td></td> <td>13</td>					6			13
- Geriatric psychiatry       21       18       4       7       .       8       9         - Psychosomatic medicine       25       12       4       2       1       7       2         Radiation oncology       365       148       17       21       .       29       96         Radiology-diagnostic       2,530       814       124       107       10       235       832         - Abdominal radiology       22       12       1       .	<ul> <li>Child and adolescent psychiatry</li> </ul>	356		69	68	3	82	104
- Psychosomatic medicine       25       12       4       2       1       7       2         Radiation oncology       365       148       17       21       .       29       96         Radiation oncology       2,530       814       124       107       10       235       832         - Abdominal radiology       22       12       1       .       .       86         Endovascular surgical neuroradiology       15       3       1       .       .       49         - Neuroradiology       108       48       111       5       .       27       53         - Nuclear radiology       111       2       0       .       .       2       1         - Pediatric radiology       111       2       0       .       .22       1       .       .       4       9         - Vascular and interventional radiology       54       11       1       3       .       .22       4         Surgery       3604       920       375       381       9       478       1.823         - Complex general surgical oncology       31       15       4       6       .       .6       .0       .6<	<ul> <li>Forensic psychiatry</li> </ul>	31	12	7	9		6	5
Radiation oncology         365         148         17         21         .         29         96           Radiology-diagnostic         2,530         814         124         107         10         235         832           - Abdominal radiology         22         12         1         . <td><ul> <li>Geriatric psychiatry</li> </ul></td> <td>21</td> <td>18</td> <td>4</td> <td>7</td> <td></td> <td>8</td> <td>9</td>	<ul> <li>Geriatric psychiatry</li> </ul>	21	18	4	7		8	9
Radiology-diagnostic         2,530         814         124         107         10         235         832           - Abdominal radiology         22         12         1         .         .         .88         6           - Endovascular surgical neuroradiology         4         1         0          .22           Musculoskeletal radiology         15         3         1          .4         9           Neuroradiology         108         48         11         5         .27         53           Nuclear radiology         11         2         0          .22         1           Pediatric radiology         11         1         3         .14         9           Vascular and interventional radiology         128         39         .7         .2         .22         46           Surgery         3,604         920         375         381         9         478         1,823           - Complex general surgical oncology         31         15         4         6         .6         30           - Pediatric surgery         6         6         3         .3         .4         8           - Surgical critical ca	<ul> <li>Psychosomatic medicine</li> </ul>	25	12	4	2	1	7	2
- Abdominal radiology       22       12       1         8       6         - Endovascular surgical neuroradiology       4       1       0         .2         - Musculoskeletal radiology       15       3       1        .4       9         - Neuroradiology       108       48       11       5        .27       53         - Nuclear radiology       11       2       0        .2       1         - Pediatric radiology       11       2       0        .2       1         - Vascular and interventional radiology       128       39       .7       .2        .22       46         Surgery       3604       920       375       381       .9       478       1,823         - Complex general surgical oncology       31       15       .4         .0         - Hand surgery       6       1       0         .0         - Hand surgery       16       3         .0           - Vascular surgery       117		365	148	17	21		29	96
- Endovascular surgical neuroradiology       4       1       0         2         - Musculoskeletal radiology       15       3       1         4       9         - Neuroradiology       108       48       11       5         27       53         - Nuclear radiology       111       2       0         2       1         - Pediatric radiology       11       1       3         2       1         - Vascular and interventional radiology       128       39	Radiology-diagnostic	2,530	814	124	107	10	235	832
- Musculoskeletal radiology       15       3       1       .       .       4       9         - Neuroradiology       108       48       11       5       .       27       53         - Nuclear radiology       11       2       0       .       .22       1         - Pediatric radiology       54       11       1       3       .14       9         - Vascular and interventional radiology       128       39       7       2       .222       46         Surgery       3,604       920       375       381       9       478       1,823         - Complex general surgical oncology       31       15       4       3       .       .9       11         - Hand surgery       6       1       0       .       .       .0       .0         - Pediatric surgery       6       6       3       3       .       .4       .8         - Surgical critical care       123       15       4       6       .16       .30         - Vascular surgery - integrated       72       24       .7       2       .9       .11         Thoracic surgery - integrated       102       .39       .1	<ul> <li>Abdominal radiology</li> </ul>	22	12	1			8	6
- Neuroradiology       108       48       11       5       .       27       53         - Nuclear radiology       11       2       0       .       .2       1         - Pediatric radiology       54       11       1       3       .       14       9         - Vascular and interventional radiology       128       39       7       2       .       22       46         Surgery       3,604       920       375       381       9       478       1,823         - Complex general surgical oncology       31       15       4       3       .       9       11         - Hand surgery       6       1       0       .       .       .0       .0         - Pediatric surgery       56       6       3       3       .       .4       .8         - Surgical critical care       123       15       4       6       .       .6       .0         - Vascular surgery - integrated       72       24       .7       2       .2       .9       .1         Thoracic surgery - integrated       72       24       .1       .0       .1       .1       .1         Thoracic surgery - integra	<ul> <li>Endovascular surgical neuroradiology</li> </ul>	4	1	0				2
- Nuclear radiology       11       2       0        2       1         - Pediatric radiology       54       11       1       3        14       9         - Vascular and interventional radiology       128       39       7       2        22       46         Surgery       3,604       920       375       381       9       478       1,823         - Complex general surgical oncology       31       15       4       3        9       11         - Hand surgery       6       1       0         0        0         - Pediatric surgery       56       6       3       3        4       8         - Surgical critical care       123       15       4       6        16       30         - Vascular surgery - integrated       72       24       7       2        9       21         Thoracic surgery - integrated       72       24       7       2        1       1         Thoracic surgery - integrated       45       7       1         1       1 <tr< td=""><td><ul> <li>Musculoskeletal radiology</li> </ul></td><td>15</td><td>3</td><td>1</td><td></td><td></td><td>4</td><td>9</td></tr<>	<ul> <li>Musculoskeletal radiology</li> </ul>	15	3	1			4	9
- Pediatric radiology       54       11       1       3       . 14       9         - Vascular and interventional radiology       128       39       7       2       . 22       46         Surgery       3,604       920       375       381       9       478       1,823         - Complex general surgical oncology       31       15       4       3       . 9       11         - Hand surgery       6       1       0         0         - Pediatric surgery       66       6       3       3        4       8         - Surgical critical care       123       15       4       6        16       30         - Vascular surgery       1117       38       8       12        28       40         - Vascular surgery - integrated       72       24       7       2        9       21         Thoracic surgery       102       39       13       6        14       39         - Congenital cardiac surgery - integrated       45       7       1         19         Urology       639       143       49 <td>- Neuroradiology</td> <td>108</td> <td>48</td> <td>11</td> <td>5</td> <td></td> <td>27</td> <td>53</td>	- Neuroradiology	108	48	11	5		27	53
- Vascular and interventional radiology       128       39       7       2       .       22       46         Surgery       3,604       920       375       381       9       478       1,823         - Complex general surgical oncology       31       15       4       3       .       9       11         - Hand surgery       6       1       0       .       .       .       0         - Pediatric surgery       56       6       3       3       .       4       8         - Surgical critical care       123       15       4       6       .       16       30         - Vascular surgery       117       38       8       12       .       28       40         - Vascular surgery       117       38       8       12       .       28       40         - Vascular surgery - integrated       72       24       7       2       .       9       21         Thoracic surgery       102       39       13       6       .       .14       39         - Congenital cardiac surgery - integrated       45       7       1       .       .       .       .5         Urolo	- Nuclear radiology	11	2	0			2	1
Surgery3,60492037538194781,823- Complex general surgical oncology311543.911- Hand surgery6100- Pediatric surgery56633.48- Surgical critical care1231546.1630- Vascular surgery11738812.2840- Vascular surgery - integrated722472.921Thoracic surgery10239136.1439- Congenital cardiac surgery41011Thoracic surgery - integrated457137Urology6391434939161199- Female pelvic medicine and reconstructive surgery14.31.22	<ul> <li>Pediatric radiology</li> </ul>	54	11	1	3		14	9
- Complex general surgical oncology       31       15       4       3       .       9       11         - Hand surgery       6       1       0       .       .       .       0         - Pediatric surgery       56       6       3       3       .       4       8         - Surgical critical care       123       15       4       6       .       16       30         - Vascular surgery       117       38       8       12       .       28       40         - Vascular surgery - integrated       72       24       7       2       .       9       21         Thoracic surgery       102       39       13       6       .       14       39         - Congenital cardiac surgery       4       1       0       .       .       1       1         Thoracic surgery - integrated       45       7       1       .       .       3       7         Urology       639       143       49       39       1       61       199         - Female pelvic medicine and reconstructive surgery       14       .       .       .       .       .       .       .       . <td< td=""><td><ul> <li>Vascular and interventional radiology</li> </ul></td><td>128</td><td>39</td><td>7</td><td>2</td><td></td><td>22</td><td>46</td></td<>	<ul> <li>Vascular and interventional radiology</li> </ul>	128	39	7	2		22	46
- Hand surgery       6       1       0       .       .       0         - Pediatric surgery       56       6       3       3       .       4       8         - Surgical critical care       123       15       4       6       .       16       30         - Vascular surgery       117       38       8       12       .       28       40         - Vascular surgery - integrated       72       24       7       2       .       9       21         Thoracic surgery       102       39       13       6       .       14       39         - Congenital cardiac surgery       4       1       0       .       .       1       1         Thoracic surgery - integrated       45       7       1       .       .       .       3       7         Urology       639       143       49       39       1       61       199         - Female pelvic medicine and reconstructive surgery       8       6       1       .       .       .       .         - Pediatric urology       14       .       3       1       .       .       .       .       . <td>Surgery</td> <td>3,604</td> <td>920</td> <td>375</td> <td>381</td> <td>9</td> <td>478</td> <td>1,823</td>	Surgery	3,604	920	375	381	9	478	1,823
- Pediatric surgery       56       6       3       3       .       4       8         - Surgical critical care       123       15       4       6       .       16       30         - Vascular surgery       117       38       8       12       .       28       40         - Vascular surgery - integrated       72       24       7       2       .       9       21         Thoracic surgery       102       39       13       6       .       14       39         - Congenital cardiac surgery       4       1       0       .       .       1       1         Thoracic surgery - integrated       45       7       1       .       .       .       3       7         Urology       639       143       49       39       1       61       199         - Female pelvic medicine and reconstructive surgery       8       6       1       . </td <td><ul> <li>Complex general surgical oncology</li> </ul></td> <td>31</td> <td>15</td> <td>4</td> <td>3</td> <td></td> <td>9</td> <td>11</td>	<ul> <li>Complex general surgical oncology</li> </ul>	31	15	4	3		9	11
- Surgical critical care       123       15       4       6       .       16       30         - Vascular surgery       117       38       8       12       .       28       40         - Vascular surgery - integrated       72       24       7       2       .       9       21         Thoracic surgery       102       39       13       6       .       14       39         - Congenital cardiac surgery       4       1       0       .       .       1       1         Thoracic surgery - integrated       45       7       1       .       .       33       7         Urology       639       143       49       39       1       61       199         - Female pelvic medicine and reconstructive surgery       8       6       1       .       .       .       5         - Pediatric urology       14       .       3       1       .       2       2			1	0				0
- Vascular surgery       117       38       8       12       .       28       40         - Vascular surgery - integrated       72       24       7       2       .       9       21         Thoracic surgery       102       39       13       6       .       14       39         - Congenital cardiac surgery       4       1       0       .       .       1       1         Thoracic surgery - integrated       45       7       1       .       .       33       7         Urology       639       143       49       39       1       61       199         - Female pelvic medicine and reconstructive surgery       8       6       1       .       .       .       5         - Pediatric urology       14       .       3       1       .       2       2				3	3		4	8
- Vascular surgery - integrated       72       24       7       2       .       9       21         Thoracic surgery       102       39       13       66       .       14       39         - Congenital cardiac surgery       4       1       0       .       .       1       1         Thoracic surgery - integrated       45       7       1       .       .       .3       .7         Urology       639       143       49       39       1       61       199         - Female pelvic medicine and reconstructive surgery       8       6       1       .       .       .5         - Pediatric urology       14       .       3       1       .2       2	- Surgical critical care	123	15	4	6		16	30
Thoracic surgery       102       39       13       6       .       14       39         - Congenital cardiac surgery       4       1       0       .       .       1       1         Thoracic surgery - integrated       45       7       1       .       .       33       7         Urology       639       143       49       39       1       61       199         - Female pelvic medicine and reconstructive surgery       8       6       1       .       .       5         - Pediatric urology       14       .       3       1       .       2       2	- Vascular surgery		38	8			28	40
- Congenital cardiac surgery       4       1       0       .       1       1         Thoracic surgery - integrated       45       7       1       .       .       3       7         Urology       639       143       49       39       1       61       199         - Female pelvic medicine and reconstructive surgery       8       6       1       .       .       .5         - Pediatric urology       14       .       33       1       .2       2	<ul> <li>Vascular surgery - integrated</li> </ul>	72	24	7	2		9	21
Thoracic surgery - integrated         45         7         1         .         3         7           Urology         639         143         49         39         1         61         199           - Female pelvic medicine and reconstructive surgery         8         6         1         .         .         .5           - Pediatric urology         14         .         33         1         .2         2	Thoracic surgery	102	39	13	6		14	39
Urology         639         143         49         39         1         61         199           - Female pelvic medicine and reconstructive surgery         8         6         1         .         .         .5           - Pediatric urology         14         .         3         1         .2         2	<ul> <li>Congenital cardiac surgery</li> </ul>	4	1	0			1	1
- Female pelvic medicine and reconstructive surgery861.5- Pediatric urology14.31.22	Thoracic surgery - integrated	45	7	1			3	7
- Pediatric urology 14 . 3 1 . 2 2		639	143	49	39	1	61	199
	- Female pelvic medicine and reconstructive surgery	8	6	1				5
Transitional year 180 162 42 24 2 53 440		14		3	1		2	2
1 ansituliar year 400 103 43 31 2 53 412	Transitional year	480	163	43	31	2	53	412
Internal medicine/Pediatrics         753         161         40         64         4         72         334	Internal medicine/Pediatrics	753	161	40	64	4	72	334

Note: Unknown ethnicity includeds both unknown and blank, while Other notates an ethnicity other than the ones available for selection.

©2013 Accreditation Council for Graduate Medical Education (ACGME)

Specialty	Age (Avg)
OVERALL	30.7
Allergy and immunology	32.0
Anesthesiology	29.4
<ul> <li>Adult cardiothoracic anesthesiology</li> </ul>	33.1
- Critical care medicine	34.2
- Obstetric anesthesiology	32.1
- Pain medicine	33.7
<ul> <li>Pediatric anesthesiology</li> </ul>	33.1
Colon and rectal surgery	34.5
Dermatology	30.0
- Dermatopathology	33.7
<ul> <li>Procedural dermatology</li> </ul>	32.9
Emergency medicine	29.2
<ul> <li>Emergency medical services</li> </ul>	33.0
- Medical toxicology	32.5
<ul> <li>Pediatric emergency medicine</li> </ul>	32.9
- Sports medicine	34.6
<ul> <li>Undersea and hyperbaric medicine</li> </ul>	40.0
Family medicine	30.5
- Geriatric medicine	34.2
<ul> <li>Hospice and palliative medicine</li> </ul>	36.0
- Sports medicine	33.6
Internal medicine	29.4
<ul> <li>Advanced heart failure and transplant cardiology</li> </ul>	34.6
- Cardiovascular disease	32.4
- Clinical cardiac electrophysiology	35.9
- Critical care medicine	34.5
- Endocrinology, diabetes, and metabolism	32.6
- Gastroenterology	32.3
- Geriatric medicine	34.3
- Hematology	32.6
- Hematology and oncology	33.0
- Infectious disease	33.2
- Interventional cardiology	35.7
- Nephrology	33.3
- Oncology	33.2
- Pulmonary disease	34.3
- Pulmonary disease and critical care medicine	32.6
- Rheumatology	33.0
- Sleep medicine	34.7
- Transplant hepatology	34.3
Medical genetics	35.0
- Molecular genetic pathology	37.6
<ul> <li>Medical biochemical genetics</li> </ul>	38.5 28.8
Neurological surgery	

#### Mean Age of Residents, by Specialty and Subspecialty

#### Mean Age of Residents, by Specialty and Subspecialty (continued)

Specialty	Age (Avg)
Neurology	30.3
- Child neurology	32.2
- Clinical neurophysiology	33.9
- Endovascular surgical neuroradiology	35.0
- Neuromuscular medicine	33.9
- Neurodevelopmental disabilities	30.0
- Vascular neurology	35.2
Nuclear medicine	35.3
Obstetrics and gynecology	28.7
- Female pelvic medicine and reconstructive surgery	32.9
Ophthalmology	29.5
<ul> <li>Ophthalmic plastic and reconstructive surgery</li> </ul>	34.0
Orthopaedic surgery	28.4
<ul> <li>Adult reconstructive orthopaedics</li> </ul>	33.8
<ul> <li>Foot and ankle orthopaedics</li> </ul>	33.6
- Hand surgery	33.7
<ul> <li>Musculoskeletal oncology</li> </ul>	35.0
- Orthopaedic sports medicine	33.9
- Orthopaedic surgery of the spine	34.4
- Orthopaedic trauma	33.0
- Pediatric orthopaedics	34.2
Otolaryngology	28.4
- Neurotology	34.2
- Pediatric otolaryngology	33.5
Pathology-anatomic and clinical	31.8
<ul> <li>Blood banking/transfusion medicine</li> </ul>	35.0
- Chemical pathology	•
- Cytopathology	36.6
- Forensic pathology	34.3
- Hematology	36.5
<ul> <li>Medical microbiology</li> </ul>	33.2
- Neuropathology	35.4
- Pediatric pathology	38.9
- Selective pathology	36.2
Pediatrics	28.8
- Adolescent medicine	32.7
- Child abuse pediatrics	32.9
- Neonatal-perinatal medicine	32.4
- Pediatric cardiology	32.1
- Pediatric critical care medicine	32.9
- Pediatric emergency medicine	32.0
- Pediatric endocrinology	32.0
- Pediatric gastroenterology	32.1
- Pediatric hematology/oncology	32.0
- Pediatric infectious diseases	32.0
<ul> <li>Pediatric nephrology</li> </ul>	32.4

#### Mean Age of Residents, by Specialty and Subspecialty (continued)

Specialty	Age (Avg)
- Pediatric pulmonology	33.0
- Pediatric rheumatology	32.4
- Pediatric sports medicine	32.1
- Developmental-behavioral pediatrics	34.3
- Pediatric transplant hepatology	34.3
Physical medicine and rehabilitation	30.8
- Neuromuscular medicine	31.0
- Pediatric rehabilitation	33.6
- Spinal cord injury medicine	34.2
- Sports medicine	33.0
Plastic surgery	33.3
Plastic surgery - integrated	27.9
- Craniofacial surgery	35.2
- Hand surgery	35.4
Preventive medicine	37.9
- Medical toxicology	33.0
- Undersea and hyperbaric medicine	47.0
Psychiatry	31.2
- Addiction psychiatry	37.3
<ul> <li>Child and adolescent psychiatry</li> </ul>	34.4
- Forensic psychiatry	35.2
- Geriatric psychiatry	35.5
- Psychosomatic medicine	34.6
Radiation oncology	30.7
Radiology-diagnostic	29.9
- Abdominal radiology	33.0
<ul> <li>Endovascular surgical neuroradiology</li> </ul>	35.7
<ul> <li>Musculoskeletal radiology</li> </ul>	34.4
- Neuroradiology	34.9
- Nuclear radiology	37.2
- Pediatric radiology	35.1
<ul> <li>Vascular and interventional radiology</li> </ul>	34.3
Surgery	29.1
- Complex general surgical oncology	35.7
- Hand surgery	37.6
- Pediatric surgery	35.3
- Surgical critical care	35.8
- Vascular surgery	34.5
- Vascular surgery - integrated	28.3
Thoracic surgery	35.1
- Congenital cardiac surgery	36.4
Thoracic surgery - integrated	28.9
Urology	29.6
- Female pelvic medicine and reconstructive surgery	32.3
- Pediatric urology	33.9
Transitional year	29.1
Internal medicine/Pediatrics	28.7



# Sponsoring Institutions and Participating Sites

#### ACGME Data Resource Book Academic Year 2012-2013

# Number of Sponsoring Institutions, by Institution Type

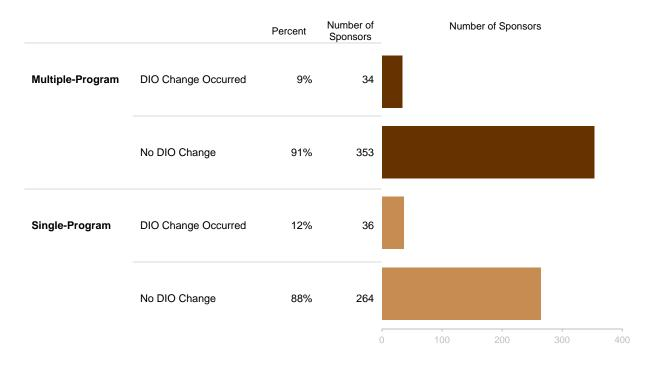
	Number of Programs	Number of Residents	Number of Sponsors	Number of Sponsors
General/Teaching Hospital	4,444	57,745	255	
Medical School - LCME UMC	3,290	41,322	80	
Other	460	5,475	21	
Consortium of Hospitals	423	5,306	11	
Children's Hospitals	212	1,972	11	•
Other Specialized Hospital	64	432	6	
Ambulatory Care Clinic/Office	14	156	3	
Total	8,907	112,408	387	0 50 100 150 200 250

#### Multiple-Program Sponsors

#### Single-Program Sponsors

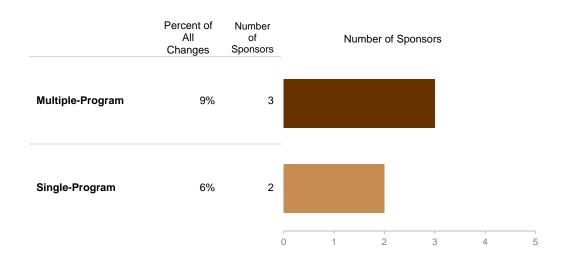
	Number of Programs	Number of Residents	Number of Sponsors		N	umber of Sponso	ors
eneral/Teaching Hospital	183	3,573	154				
ther	66	536	62				
nbulatory Care Clinic/Office	26	143	23				
ner Specialized Hospital	17	225	13				
thology Lab / Medical Examiner's íice	14	13	13				
dical School - LCME UMC	14	241	11				
mmunity Hospital or Independent dical Center	10	85	9				
ldren's Hospital	19	295	7	ī			
nsortium of Hospitals	7	162	6	î.			
ot Determined>	1	7	1	Ī			
derally Qualified Health Center	1	29	1				
al	358	5,309	300	0	50	100	150

#### ACGME Data Resource Book Academic Year 2012-2013



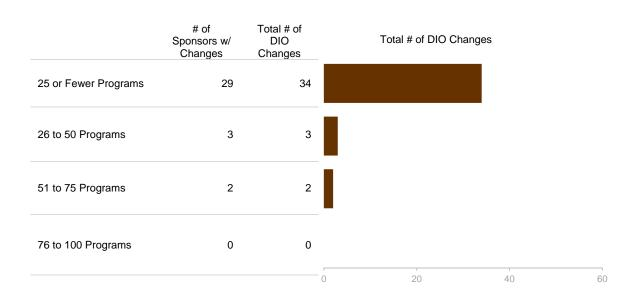
#### Number of Sponsors with at Least One DIO Change

#### Number of Sponsors with More Than One DIO Change



84

# Number of Distinct DIO Changes for Multiple-Program Sponsors, by Size of Sponsor



Note: Instances of multiple DIO changes within a single institution for the academic year are shown on the graph.

#### List of Multiple-Program Sponsoring Institutions, by Resident Count

Institution Name	Institution City	Institution State	Number of Programs	Number of Residents
New York Presbyterian Hospital	New York	NY	129	1,685
UPMC Medical Education	Pittsburgh	PA	114	1,454
Icahn School of Medicine at Mount Sinai	New York	NY	94	1,426
University of Texas Southwestern Medical School	Dallas	ТХ	103	1,406
Albert Einstein College of Medicine of Yeshiva University	Bronx	NY	85	1,318
College of Medicine, Mayo Clinic	Rochester	MN	139	1,298
Baylor College of Medicine	Houston	ТХ	86	1,246
University of Washington School of Medicine	Seattle	WA	93	1,170
University of California (San Francisco) School of Medicine	San Francisco	CA	81	1,163
Johns Hopkins University School of Medicine	Baltimore	MD	88	1,143
University of Michigan Hospitals and Health Centers	Ann Arbor	MI	91	1,094
Emory University School of Medicine	Atlanta	GA	94	1,090
Washington University/B-JH/SLCH Consortium	St Louis	MO	85	1,070
New York University School of Medicine	New York	NY	68	1,040
Yale-New Haven Hospital	New Haven	СТ	77	991
SUNY Health Science Center at Brooklyn	Brooklyn	NY	53	978
Indiana University School of Medicine	Indianapolis	IN	81	967
UCLA David Geffen School of Medicine/UCLA Medical Center	Los Angeles	CA	73	962
McGaw Medical Center of Northwestern University	Chicago	IL	89	962
Stanford Hospital and Clinics	Stanford	CA	88	961
Jackson Memorial Hospital/Jackson Health System	Miami	FL	79	960
Cleveland Clinic Foundation	Cleveland	OH	68	948
University of Pennsylvania Health System	Philadelphia	PA	72	938
Brigham and Women's Hospital	Boston	MA	52	933
University of Texas Health Science Center at Houston	Houston	ТХ	63	922
University of Colorado School of Medicine	Aurora	CO	83	908
North Shore-Long Island Jewish Health System	Great Neck	NY	67	904
University of Minnesota Medical School	Minneapolis	MN	80	901
University of Alabama Hospital	Birmingham	AL	77	893
Duke University Hospital	Durham	NC	78	887
University of Southern California/LAC+USC Medical Center	Los Angeles	CA	54	862
Vanderbilt University Medical Center	Nashville	TN	80	862
University of Illinois College of Medicine at Chicago	Chicago	IL	52	854
University of Chicago Medical Center	Chicago	IL	77	848
Medical College of Wisconsin Affiliated Hospitals, Inc	Milwaukee	WI	83	837
Massachusetts General Hospital	Boston	MA	55	836
Case Western Reserve Univ/Univ Hospitals Case Medical Center	Cleveland	OH	70	792
New York Medical College	Valhalla	NY	50	779
University of Maryland Program	Baltimore	MD	59	742
Oregon Health & Science University Hospital	Portland	OR	77	735
Detroit Medical Center Corporation	Detroit	MI	53	724
University of North Carolina Hospitals	Chapel Hill	NC	68	722
University at Buffalo School of Medicine	Buffalo	NY	60	717
University of Texas School of Medicine at San Antonio	San Antonio	ТХ	53	713
Strong Memorial Hospital of the University of Rochester	Rochester	NY	78	711
Thomas Jefferson University Hospital	Philadelphia	PA	58	711
University of California (San Diego) Medical Center	San Diego	CA	70	697
Louisiana State University School of Medicine	New Orleans	LA	53	678

Note: Some institutions may have programs in the application process.

# List of Multiple-Program Sponsoring Institutions, by Resident Count (continued)

Institution Name	Institution City	Institution State	Number of Programs	Number of Residents
University of Tennessee College of Medicine	Memphis	TN	56	678
University of Virginia Medical Center	Charlottesville	VA	69	676
Ohio State University Hospital	Columbus	ОН	58	676
Virginia Commonwealth University Health System	Richmond	VA	66	675
University of Florida College of Medicine	Gainesville	FL	61	672
University of Utah Medical Center	Salt Lake City	UT	66	668
Wake Forest University Baptist Medical Center	Winston-Salem	NC	55	651
University of Iowa Hospitals and Clinics	Iowa City	IA	67	638
University of South Florida Morsani College of Medicine	Tampa	FL	60	634
Loma Linda University Medical Center	Loma Linda	CA	45	628
University of California (Davis) Health System	Sacramento	CA	59	620
Medical University of South Carolina College of Medicine	Charleston	SC	57	615
National Capital Consortium	Bethesda	MD	54	611
University of Arkansas College of Medicine	Little Rock	AR	58	609
University of California (Irvine) Medical Center	Orange	CA	51	605
Henry Ford Hospital	Detroit	MI	48	605
Rush University Medical Center	Chicago	IL	40	602
University of Connecticut School of Medicine	Farmington	CT	45	596
University of Louisville School of Medicine	Louisville	KY	58	594
Beth Israel Deaconess Medical Center	Boston	MA	41	581
Loyola University Medical Center	Maywood	IL	45	575
Boston University Medical Center	Boston	MA	43	574
University Hospital Inc	Cincinnati	OH	52	567
St Louis University School of Medicine	St Louis	MO	49	562
UMDNJ-New Jersey Medical School	Newark	NJ	49	551
University of Kentucky College of Medicine	Lexington	KY	42	549
Penn State Milton S Hershey Medical Center		PA	48 58	
	Hershey			549
University of Wisconsin Hospital and Clinics	Madison JBSA Fort Sam Houston	WI	60 21	548
San Antonio Uniformed Services Health Education Consortium		TX AZ	31	545
University of Arizona College of Medicine	Tucson		42	542
Brown University/Rhode Island Hospital-Lifespan	Providence	RI	45	537
University of New Mexico School of Medicine	Albuquerque	NM	53	534
University Hospital - SUNY at Stony Brook	Stony Brook	NY	47	531
University of Texas Medical Branch Hospitals	Galveston	ТХ	42	531
University of Massachusetts Medical School	Worcester	MA	51	528
University of Oklahoma College of Medicine	Oklahoma City	OK	50	527
Drexel University College of Medicine/Hahnemann University	Philadelphia	PA	34	525
University of Missouri-Kansas City School of Medicine	Kansas City	MO	43	502
University of Kansas School of Medicine	Kansas City	KS	43	496
University of Mississippi School of Medicine	Jackson	MS	46	494
SUNY Upstate Medical University	Syracuse	NY	43	493
St Luke's-Roosevelt Hospital Center	New York	NY	29	480
LSU Health Sciences Center-University Hospital	Shreveport	LA	37	474
Temple University Hospital	Philadelphia	PA	31	474
Los Angeles County-Harbor-UCLA Medical Center	Torrance	CA	37	453
Tufts Medical Center	Boston	MA	46	453
Medical College of Georgia	Augusta	GA	41	439
William Beaumont Hospital	Royal Oak	MI	38	434

Note: Some institutions may have programs in the application process.

# List of Multiple-Program Sponsoring Institutions, by Resident Count (continued)

Institution Name	Institution City	Institution State	Number of Programs	Number of Residents
University of Nebraska Medical Center College of Medicine	Omaha	NE	42	433
Maimonides Medical Center	Brooklyn	NY	22	429
UMDNJ-Robert Wood Johnson Medical School	New Brunswick	NJ	41	428
Georgetown University Hospital	Washington	DC	33	427
George Washington University School of Medicine	Washington	DC	37	426
University of Puerto Rico School of Medicine	San Juan	PR	38	423
Scott and White Memorial Hospital	Temple	ТХ	40	418
Albany Medical Center	Albany	NY	36	417
Tulane University School of Medicine	New Orleans	LA	36	416
Allegheny General Hospital-Western Pennsylvania Hosp Med Ed	Pittsburgh	PA	34	405
University of Missouri-Columbia School of Medicine	Columbia	MO	38	393
Beth Israel Medical Center	New York	NY	29	387
Children's Hospital	Boston	MA	37	379
Mary Hitchcock Memorial Hospital	Lebanon	NH	45	376
Cedars-Sinai Medical Center	Los Angeles	CA	42	375
West Virginia University School of Medicine	Morgantown	WV	39	373
Wright State University Boonshoft School of Medicine	Dayton	OH	23	365
Albert Einstein Medical Center	Philadelphia	PA	21	356
John H Stroger Hospital of Cook County	Chicago	IL	19	351
Vidant Medical Center	Greenville	NC	25	348
Baystate Medical Center	Springfield	MA	24	344
MetroHealth Medical Center	Cleveland	ОН	23	336
Kaiser Permanente Southern California	Pasadena	CA	29	317
Children's Hospital of Philadelphia	Philadelphia	PA	29	317
Eastern Virginia Medical School	Norfolk	VA	24	314
University of Florida College of Medicine Jacksonville	Jacksonville	FL	30	309
Grand Rapids Medical Education Partners	Grand Rapids	MI	19	302
Naval Medical Center (San Diego)	San Diego	CA	20	301
Southern Illinois University School of Medicine	Springfield	IL	29	300
Geisinger Health System	Danville	PA	28	299
University of Nevada School of Medicine	Reno	NV	19	295
Cincinnati Children's Hospital Medical Center	Cincinnati	ОН	35	288
Fletcher Allen Health Care	Burlington	VT	36	284
Washington Hospital Center	Washington	DC	23	279
University of Kansas School of Medicine (Wichita)	Wichita	KS	13	276
Cooper Hospital-University Medical Center	Camden	NJ	29	274
Bronx-Lebanon Hospital Center	Bronx	NY	13	271
University of Toledo	Toledo	ОН	23	268
Banner Good Samaritan Medical Center	Phoenix	AZ	16	267
East Tennessee State University/Quillen College of Medicine	Johnson City	TN	14	263
UCSF Fresno Medical Education Program	Fresno	CA	16	259
New York Methodist Hospital	Brooklyn	NY	15	249
Carolinas Medical Center	Charlotte	NC	16	246
Madigan Healthcare System	Tacoma	WA	18	242
Nassau University Medical Center	East Meadow	NY	15	241
Orlando Health	Orlando	FL	17	239
Howard University Hospital	Washington	DC	16	239
Lincoln Medical and Mental Health Center	Bronx	NY	8	238

Note: Some institutions may have programs in the application process.

Institution Name	Institution City	Institution State	Number of Programs	Number of Residents
Maine Medical Center	Portland	ME	19	238
Ochsner Clinic Foundation	New Orleans	LA	20	237
University of South Alabama Hospitals	Mobile	AL	18	235
Naval Medical Center (Portsmouth)	Portsmouth	VA	12	234
Atlantic Health	Morristown	NJ	12	233
Brooklyn Hospital Center	Brooklyn	NY	9	232
Winthrop-University Hospital	Mineola	NY	19	231
Staten Island University Hospital	Staten Island	NY	13	231
Palmetto Health	Columbia	SC	19	229
Creighton University School of Medicine	Omaha	NE	15	225
University of Illinois College of Medicine at Peoria	Peoria	IL	15	224
Texas Tech University Health Sciences Center at Lubbock	Lubbock	ТХ	22	221
St John Hospital and Medical Center	Detroit	MI	12	217
University of Hawaii John A Burns School of Medicine	Honolulu	HI	17	216
Texas Tech University Hlth Sci Ctr Paul L. Foster Sch of Med	El Paso	ТХ	14	216
Lehigh Valley Health Network	Allentown	PA	14	214
Lenox Hill Hospital	New York	NY	17	211
Children's National Medical Center	Washington	DC	20	211
Kaiser Permanente Medical Group (Northern California)	Oakland	CA	9	202
Western Michigan University School of Medicine	Kalamazoo	MI	10	200
Hennepin County Medical Center	Minneapolis	MN	11	199
Methodist Hospital (Houston)	Houston	ТХ	31	198
Carilion Clinic-Virginia Tech Carilion School of Medicine	Roanoke	VA	17	197
Maricopa Medical Center	Phoenix	AZ	8	197
Baylor University Medical Center	Dallas	ТХ	21	197
Tripler Army Medical Center	Tripler AMC	HI	12	195
Nationwide Children's Hospital	Columbus	ОН	29	195
Summa Health System	Akron	ОН	14	194
Seton Hall University School of Health and Medical Sciences	South Orange	NJ	15	193
Greenville Hospital System/University of South Carolina	Greenville	SC	10	183
New York Hospital Medical Center of Queens	Flushing	NY	11	180
University of Tennessee Graduate School of Medicine	Knoxville	TN	15	176
Advocate Lutheran General Hospital	Park Ridge	IL	11	175
Harlem Hospital Center	New York	NY	10	175
Newark Beth Israel Medical Center	Newark	NJ	15	169
Children's Hospital Los Angeles	Los Angeles	CA	19	168
Memorial Sloan-Kettering Cancer Center	New York	NY	21	167
Jefferson Medical College	Philadelphia	PA	14	167
University of Tennessee College of Medicine-Chattanooga	Chattanooga	TN	13	166
John Peter Smith Hospital (Tarrant County Hospital District)	Fort Worth	ТХ	8	165
University of Oklahoma School of Community Medicine, at Tulsa	Tulsa	ОК	11	161
St Joseph's Hospital and Medical Center	Phoenix	AZ	13	158
Marshall University School of Medicine	Huntington	WV	12	153
St Elizabeth's Medical Center	Boston	MA	12	152
Morehouse School of Medicine	Atlanta	GA	7	149
Brookdale University Hospital and Medical Center	Brooklyn	NY	8	147
UAMS-Area Health Education Centers	Little Rock	AR	6	146
Providence Hospital and Medical Centers	Southfield	MI	12	146

		Institution	Number of	Number of
Institution Name	Institution City	State	Programs	Residents
Jamaica Hospital Medical Center	Jamaica	NY	8	145
St Luke's Hospital	Bethlehem	PA	13	144
St Vincent Hospitals and Health Care Center	Indianapolis	IN	14	143
Aurora Health Care	Milwaukee	WI	10	141
Michigan State University College of Human Medicine	Lansing	MI	14	140
Christiana Care Health Services Inc	Wilmington	DE	9	139
Wayne State University School of Medicine	Detroit	MI	9	133
St Barnabas Medical Center	Livingston	NJ	6	132
Lahey Clinic	Burlington	MA	14	131
Akron General Medical Center	Akron	ОН	8	131
York Hospital	York	PA	5	130
Memorial Health-University Medical Center	Savannah	GA	6	128
Presence Saint Joseph Hospital (Chicago)	Chicago	IL	5	124
Phoenix Children's Hospital	Phoenix	AZ	8	123
Riverside Methodist Hospitals (OhioHealth)	Columbus	ОН	7	121
Charleston Area Medical Center/West Virginia University	Charleston	WV	10	119
Kern Medical Center	Bakersfield	CA	7	118
Virginia Mason Medical Center	Seattle	WA	7	117
Advocate Illinois Masonic Medical Center	Chicago	IL	6	116
Abington Memorial Hospital	Abington	PA	5	116
Flushing Hospital Medical Center	Flushing	NY	5	111
St Joseph Mercy Hospital	Ann Arbor	MI	6	111
St Christopher's Hospital for Children	Philadelphia	PA	12	110
TriHealth	Cincinnati	ОН	9	110
Mercy St Vincent Medical Center	Toledo	ОН	4	110
Santa Clara Valley Medical Center	San Jose	CA	4	109
Lankenau Medical Center	Wynnewood	PA	10	109
Monmouth Medical Center	Long Branch	NJ	6	109
Medical Center of Central Georgia	Macon	GA	8	109
Pennsylvania Hospital (UPHS)	Philadelphia	PA	8	109
Lutheran Medical Center	Brooklyn	NY	3	108
Exempla St Joseph Hospital	Denver	СО	4	108
University of Arizona College of Medicine at South Campus	Tucson	AZ	7	108
Miami Children's Hospital	Miami	FL	10	106
Meharry Medical College School of Medicine	Nashville	TN	7	105
California Pacific Medical Center	San Francisco	CA	10	104
St Barnabas Hospital	Bronx	NY	2	102
VA Caribbean Healthcare System	San Juan	PR	8	102
Alameda County Medical Center	Oakland	CA	2	101
Clinical Center at the National Institutes of Health	Bethesda	MD	18	101
Cambridge Health Alliance	Cambridge	MA	7	99
St Vincent Hospital	Worcester	MA	5	99
Univ of North Dakota School of Medicine and Health Sciences	Grand Forks	ND	6	99
Danbury Hospital	Danbury	СТ	5	98
Florida Hospital Medical Center	Orlando	FL	7	98
MacNeal Hospital	Berwyn	IL	4	97
Advocate Christ Medical Center	Oak Lawn	IL	4	97
Crozer-Chester Medical Center	Upland	PA	6	96

Institution Name	Institution City	Institution State	Number of Programs	Number of Residents
San Juan City Hospital	San Juan	PR	7	95
Central Iowa Health System (Iowa Methodist/Iowa Lutheran)	Des Moines	IA	5	94
Mount Sinai Medical Center of Florida, Inc	Miami Beach	FL	7	94
Jersey Shore University Medical Center	Neptune	NJ	4	93
University of Wisconsin School of Medicine and Public Health	Madison	WI	5	93
Baptist Health System Inc	Birmingham	AL	5	92
Mercy Catholic Medical Center Inc	Conshohocken	PA	4	91
Sparrow Hospital	Lansing	МІ	8	90
Swedish Medical Center	Seattle	WA	5	89
Rochester General Hospital	Rochester	NY	3	88
St Peter's University Hospital	New Brunswick	NJ	3	88
Central Michigan University College of Medicine	Saginaw	MI	5	88
Woodhull Medical and Mental Health Center	Brooklyn	NY	2	87
Oakwood Hospital	Dearborn	MI	6	87
St Joseph Mercy-Oakland	Pontiac	MI	5	86
Texas Tech University Health Sciences Center at Amarillo	Amarillo	TX	5	85
Presence Saint Francis Hospital	Evanston	IL	4	84
University of Texas M D Anderson Cancer Center	Houston	TX	22	84
Wyckoff Heights Medical Center	Brooklyn	NY	2	83
St Mary Mercy Hospital	Livonia	MI	4	83
Cleveland Clinic Florida	Weston	FL	4 10	81
	Miami	FL	3	81
University of Miami Hospital and Clinics	Sioux Falls			
University of South Dakota School of Medicine		SD	8	80
Hurley Medical Center	Flint	MI PA	6	80
Wright Center for Graduate Medical Education	Scranton		3	80
Union Memorial Hospital	Baltimore	MD	7	80
Atlanta Medical Center	Atlanta	GA	4	79
Hospital Episcopal San Lucas	Ponce	PR 	5	79
Chicago Medical School/Rosalind Franklin Univ of Med & Sci	North Chicago	IL TV	7	78
William Beaumont Army Medical Center	El Paso	TX	4	78
Bridgeport Hospital	Bridgeport	СТ	8	77
Providence Health & Services - Oregon	Portland	OR	3	77
Mount Sinai Hospital Medical Center of Chicago	Chicago	IL	4	76
Hospital for Special Surgery	New York	NY	9	74
Marshfield Clinic-St Joseph's Hospital	Marshfield	WI	7	74
Presence Resurrection Medical Center	Chicago	IL	4	73
Dwight David Eisenhower Army Medical Center	Fort Gordon	GA	5	73
Methodist Health System Dallas	Dallas	ТХ	6	73
Providence Sacred Heart Medical Center	Spokane	WA	6	72
VA Greater Los Angeles Healthcare System	Los Angeles	CA	7	72
Mount Carmel Health System	Columbus	ОН	6	72
Sinai Hospital of Baltimore	Baltimore	MD	6	71
MedStar Franklin Square Medical Center	Baltimore	MD	3	71
Mercy Hospital (St Louis)	St Louis	MO	4	70
Memorial Hospital of Rhode Island	Pawtucket	RI	2	70
Mount Auburn Hospital	Cambridge	MA	3	70
Robert Packer Hospital	Sayre	PA	4	70
Scripps Clinic/Scripps Green Hospital	La Jolla	CA	10	69
Children's Hospital Medical Center of Akron	Akron	ОН	9	69

		Institution	Number of	Number of
Institution Name	Institution City	State	Programs	Residents
Berkshire Medical Center	Pittsfield	MA	3	68
Texas Tech University Health Sciences Center (Permian Basin)	Odessa	ТХ	4	67
McLaren-Flint	Flint	MI	3	67
Hartford Hospital	Hartford	СТ	9	66
White Memorial Medical Center	Los Angeles	CA	4	66
Reading Hospital	West Reading	PA	4	66
New Hanover Regional Medical Center	Wilmington	NC	4	65
St John's Episcopal Hospital-South Shore	Far Rockaway	NY	2	65
Mercy Hospital and Medical Center	Chicago	IL	2	65
Roger Williams Medical Center	Providence	RI	8	65
United Health Services Hospitals	Johnson City	NY	5	64
Stamford Hospital	Stamford	СТ	4	63
Kingsbrook Jewish Medical Center	Brooklyn	NY	3	63
Norwalk Hospital	Norwalk	СТ	5	63
Scripps Mercy Hospital	San Diego	CA	3	62
Conemaugh Valley Memorial Hospital	Johnstown	PA	4	62
Inova Fairfax Hospital	Falls Church	VA	4	61
Western Reserve Health Education, Inc.	Youngstown	ОН	3	61
St Agnes HealthCare	Baltimore	MD	2	61
New York Downtown Hospital	New York	NY	2	60
Riverside Regional Medical Center	Newport News	VA	3	60
Genesys Regional Medical Center	Grand Blanc	MI	2	60
Christus Spohn Memorial Hospital	Corpus Christi	тх	3	60
Spartanburg Regional Healthcare System	Spartanburg	SC	3	60
Jewish Hospital of Cincinnati	Cincinnati	OH	2	60
Fairview Hospital	Cleveland	ОН	3	59
Arrowhead Regional Medical Center	Colton	CA	3	55 57
Aultman Hospital/NEOMED	Canton	OH	4	57
Bassett Medical Center	Cooperstown	NY	3	56
San Joaquin General Hospital	French Camp	CA	3	56
	Cincinnati	OH	5	56
Christ Hospital			2	
Louis A Weiss Memorial Hospital	Chicago Asheville	IL NC	5	55
Mountain Area Health Education Center				55
West Suburban Medical Center	Oak Park	IL Mari	2	54
Gundersen Lutheran Medical Foundation	La Crosse	WI	4	54
Legacy Emanuel Hospital and Health Center	Portland	OR	2	54
Santa Barbara Cottage Hospital	Santa Barbara	CA	3	53
St Elizabeth Health Center	Youngstown	OH	4	53
Florida State University College of Medicine	Tallahassee	FL	3	52
Indiana University Health Ball Memorial Hospital	Muncie	IN	3	51
Steward Carney Hospital Inc.	Boston	MA	2	51
University Medical Center (Lafayette)	Lafayette	LA	3	50
Massachusetts Eye and Ear Infirmary	Boston	MA	5	50
St Mary's Hospital	Waterbury	СТ	2	49
Cone Health	Greensboro	NC	3	48
David Grant Medical Center	Travis AFB	CA	3	48
St Vincent's Medical Center	Bridgeport	СТ	3	48
PinnacleHealth Hospitals	Harrisburg	PA	2	48
St Mary's Hospital and Medical Center	San Francisco	CA	2	47

Institution Name	Institution City	Institution State	Number of Programs	Number of Residents
HealthPartners Institute for Education and Research	Minneapolis	MN	6	47
St Joseph's Hospital Health Center	Syracuse	NY	2	46
University of Texas Health Science Center at Tyler	Tyler	ТХ	4	46
Women and Infants Hospital of Rhode Island	Providence	RI	4	46
Harbor Hospital Center	Baltimore	MD	2	40
Greater Baltimore Medical Center	Baltimore	MD	2	40
Kettering Medical Center	Kettering	OH	4	45
Keesler Medical Center	Keesler AFB	MS	2	43
HackensackUMC Mountainside	Montclair	NJ	2	44
Darnall Army Medical Center	Fort Hood	TX	2	43
Bayfront Medical Center	St. Petersburg	FL	3	43
Riverside County Regional Medical Center	Moreno Valley	CA	2	43
Grant Medical Center (OhioHealth)	Columbus	OH	4	43
Providence Hospital	Washington	DC	2	43
Baton Rouge General Medical Center	Baton Rouge	LA	3	42
The Medical Center Inc	Columbus	GA	2	41
Easton Hospital (Northampton Hospital Corporation)	Easton	PA	2	38
MetroWest Medical Center-Framingham Union Hospital		MA	2	30 37
Huntington Memorial Hospital	Framingham Pasadena	CA	2	36
Trident Medical Center	Charleston	SC	2	36
	Baltimore	MD		
Maryland General Hospital			2	36
Integris Baptist Medical Center	Oklahoma City	OK	3	34
Damas Hospital	Ponce	PR	2	32
Johns Hopkins Bloomberg School of Public Health	Baltimore	MD	2	32
JFK Medical Center	Edison	NJ	3	30
Halifax Medical Center	Daytona Beach	FL	3	28
Broadlawns Medical Center	Des Moines	IA	2	27
Institute for Family Health	New York	NY	2	27
Loma Linda-Inland Empire Consortium for Healthcare Education	Loma Linda	CA	1	27
Bryn Mawr Hospital	Bryn Mawr	PA	2	27
USAF School of Aerospace Medicine	Wright-Patterson AFB	OH	4	26
Womack Army Medical Center	Fort Bragg	NC	2	25
Texas Health Presbyterian Dallas	Dallas	TX	2	25
Dr Ramon E Betances Hospital-Mayaguez Medical Center	Mayaguez	PR	2	25
Wheaton Franciscan Healthcare-St Joseph	Milwaukee	WI	2	24
Carle Foundation Hospital	Urbana	IL D	2	23
St Vincent Health Center	Erie	PA	3	23
Christus Santa Rosa Health Care Corporation	San Antonio	ТХ	2	22
Toledo Hospital	Toledo	OH	3	22
Community Health Network, Inc.	Indianapolis	IN	1	21
Griffin Hospital	Derby	СТ	2	21
St Francis Hospital and Medical Center	Hartford	СТ	2	17
St Mark's Health Care Foundation	Salt Lake City	UT	2	13
City of Hope National Medical Center	Duarte	CA	3	11
Colorado School of Public Health	Aurora	CO	2	7
Children's Mercy Hospital	Kansas City	MO	4	6
Kaweah Delta Health Care District (KDHCD)	Visalia	CA	2	0
University of California, Riverside, School of Medicine	Riverside	CA	1	0
Eisenhower Medical Center	Rancho Mirage	CA	2	0

#### Mean Number (per program) of Participating Institutions where Residents Rotate, by Specialty and Subspecialty

Mean of Specialty Pro		= 3.5	Ν	lean of S	Subspecialty Programs = 2.4
	MIN	MAX	STD	Mean	Mean Number of Institution
Allergy and immunology	1	6	1.4	2.7	
Anesthesiology	1	10	1.9	3.9	
- Adult cardiothoracic anesthesiology	1	5	0.9	1.8	
- Critical care medicine	1	5	1.1	2.0	
- Obstetric anesthesiology	1	2	0.4	1.2	
- Pain medicine	1	6	1.5	2.8	
- Pediatric anesthesiology	1	3	0.6	1.4	
- Colon and rectal surgery	1	13	1.8	2.6	
Dermatology	1	10	1.6	3.4	
- Dermatopathology	1	5	1.2	2.2	
- Procedural dermatology	1	7	1.2	2.0	
Emergency medicine	1	11	1.8	3.7	
- Emergency medical services	1	9	2.5	2.4	
- Medical toxicology	1	8	1.5	3.1	
- Pediatric emergency medicine	1	4	0.9	2.3	
- Sports medicine	1	2	0.6	1.5	
- Undersea and hyperbaric medicine	1	3	0.9	2.0	
Family medicine	1	20	2.0	3.1	
- Geriatric medicine	1	10	2.3	3.6	
- Hospice and palliative medicine	1	14	2.1	4.4	
- Sports medicine	1	16	2.8	3.4	
Internal medicine	1	27	2.3	2.7	
- Advanced heart failure and transplant cardiology	1	3	0.8	1.6	
- Cardiovascular disease	1	7	1.1	2.5	
- Clinical cardiac electrophysiology	1	4	0.8	1.7	
- Critical care medicine	1	6	1.4	2.6	
- Endocrinology, diabetes, and metabolism	1	6	1.2	2.6	
- Gastroenterology	1	7	1.2	2.7	
- Geriatric medicine	1	12	2.1	3.5	
- Hematology	2	4	1.0	3.0	
- Hematology and oncology	1	6	1.3	2.9	
- Infectious disease	1	7	1.4	2.9	
- Interventional cardiology	1	4	0.8	1.6	
- Nephrology	1	7	1.2	2.7	
					0 1 2 3

## Mean Number (per program) of Participating Institutions where Residents Rotate, by Specialty and Subspecialty (continued)

Mean of Specialty Pro	-				bspecialty Programs = 2.4 Mean Number of Institutior
Openingu	MIN 1	MAX 6	STD 1.5	Mean 2.7	
- Oncology	1	4	1.5	2.7	
<ul><li>Pulmonary disease</li><li>Pulmonary disease &amp; critical care medicine</li></ul>	1	8	1.4	3.1	
	1	7	1.4		
Rheumatology     Sleep medicine	1			2.7	
- Transplant hepatology	1	4	1.0 0.5	2.4	
Medical genetics	1	7	1.8	3.0	
- Molecular genetic pathology	1	8	1.5	2.0	
	1				
- Medical biochemical genetics	1	5	1.4	2.5	
Neurological surgery		6	1.3	3.0	
- Endovascular surgical neuroradiology	1	1	0.0	1.0 3.2	
Neurology Child neurology	1	6	1.3	3.0	
- Child neurology					
- Clinical neurophysiology	1	5	1.0	2.2	
Endovascular surgical neuroradiology     Neuromuscular medicine	1	2	0.7	1.5	
	1	3	0.8	1.8	
- Neurodevelopmental disabilities	2	7	1.6	4.2	
- Vascular neurology	1	5	0.8	1.8	
Nuclear medicine	1	6	1.3	2.4	
Obstetrics and gynecology	1	8	1.7	3.0	
- Female pelvic medicine & reconstructive surgery		5	1	2.1	
Ophthalmology	1	9	1.6	3.6	
- Ophthalmic plastic & reconstructive surgery	1	14	5.4	4.4	
Orthopaedic surgery	1	12	2.1	4.8	
- Adult reconstructive orthopaedics	1	5	1.3	2.0	
- Foot and ankle orthopaedics	1	3	0.8	1.9	
- Hand surgery	1	9	1.5	3.0	
- Musculoskeletal oncology	1	4	1.2	2.2	
- Orthopaedic sports medicine	1	6	1.6	2.5	
- Orthopaedic surgery of the spine	1	10	2.1	2.8	
- Orthopaedic trauma	1	5	1.3	1.6	
- Pediatric orthopaedics	1	3	0.9	1.7	
Otolaryngology	1	8	1.7	3.9	
- Neurotology	1	5	1.2	2.2	
- Pediatric otolaryngology	1	2	0.4	1.2	

#### Mean Number (per program) of Participating Institutions where Residents Rotate, by Specialty and Subspecialty (continued)

Mean of Specialty	Mean of Subspecialty Programs = 2.4				
	MIN	MAX	STD	Mean	Mean Number of Institutior
Pathology-anatomic and clinical	1	10	1.8	4.1	
- Blood banking/transfusion medicine	1	7	1.5	2.9	
- Chemical pathology	1	2	0.7	1.5	
- Cytopathology	1	4	0.7	1.5	
- Forensic pathology	1	3	0.6	1.3	
- Hematology	1	5	1.0	1.8	
- Medical microbiology	1	4	1.0	1.9	
- Neuropathology	1	6	1.3	2.2	
- Pediatric pathology	1	5	1.2	2.3	
- Selective pathology	1	3	0.6	1.4	
Pediatrics	1	12	1.6	2.6	
- Adolescent medicine	1	8	1.6	2.4	
- Child abuse pediatrics	1	6	1.3	2.1	
- Neonatal-perinatal medicine	1	5	1.0	2.1	
- Pediatric cardiology	1	5	0.8	1.5	
Pediatric critical care medicine	1	4	0.8	1.6	
Pediatric emergency medicine	1	5	0.9	3.0	
Pediatric endocrinology	1	4	0.8	1.6	
Pediatric gastroenterology	1	4	0.8	1.6	
Pediatric hematology/oncology	1	4	0.8	1.8	
Pediatric infectious diseases	1	6	1.2	2.2	
Pediatric nephrology	1	3	0.6	1.5	
Pediatric pulmonology	1	4	0.8	1.7	
Pediatric rheumatology	1	3	0.7	1.7	
Pediatric sports medicine	1	8	1.9	2.0	
Developmental-behavioral pediatrics	1	6	1.4	1.9	
Pediatric transplant hepatology	1	2	0.5	1.4	
Physical medicine and rehabilitation	1	13	2.2	4.8	
- Neuromuscular medicine	2	2	0	2.0	
Pediatric rehabilitation	1	4	0.9	2.2	
- Spinal cord injury medicine	2	5	0.8	3.0	
- Sports medicine	2	4	0.7	2.7	
Plastic surgery	1	9	1.8	4.3	
Plastic surgery – integrated	2	9	2.0	4.8	

#### Mean Number (per program) of Participating Institutions where Residents Rotate, by Specialty and Subspecialty (continued)

	MIN	MAX	STD	Mean	Manage Nicords and Lands of
- Craniofacial surgery	1	5	1.5	2.4	Mean Number of Institution
- Hand surgery	1	9	2.3	3.3	
Preventive medicine	1	19	4.6	7.1	
- Medical toxicology	2	5	2.1	3.5	
- Undersea and hyperbaric medicine	- 1	1	0.0	1.0	
Psychiatry	1	13	2.5	4.9	
- Addiction psychiatry	1	8	1.5	3.3	
Child and adolescent psychiatry	1	13	2.6	4.3	
- Forensic psychiatry	1	8	1.6	3.7	
- Geriatric psychiatry	1	7	1.5	3.5	
Psychosomatic medicine	1	5	0.9	2.0	
Radiation oncology	. 1	6	1.4	2.7	
Radiology-diagnostic	1	10	1.4	2.9	
- Abdominal radiology	1	4	1.1	1.7	
- Endovascular surgical neuroradiology	1	2	0.6	1.3	
- Musculoskeletal radiology	1	3	0.8	1.4	
- Neuroradiology	1	7	1.2	2.1	
- Nuclear radiology	1	5	1.1	1.8	
- Pediatric radiology	1	3	0.5	1.2	
- Vascular and interventional radiology	1	8	1.2	2.0	
Surgery	1	11	1.7	4.3	
- Complex general surgical oncology	1	4	1.0	1.8	
- Hand surgery	3	3	0.0	3.0	
- Pediatric surgery	1	3	0.7	1.5	
- Surgical critical care	1	4	0.9	1.7	
- Vascular surgery	1	6	1.1	2.3	
- Vascular surgery - integrated	1	7	1.3	3.3	
Thoracic surgery	1	7	1.3	2.6	
- Congenital cardiac surgery	1	3	0.7	1.5	
Thoracic surgery - integrated	1	8	1.9	3.6	
Urology	1	9	1.3	3.7	
- Female pelvic medicine and reconstructive surgery	1	3	0.7	1.6	
- Pediatric urology	1	3	0.7	1.4	
Transitional year	1	21	2.2	2.2	
		24	2.8	3.5	

#### Number and Type of Participating Institutions Where Residents Rotate, by Specialty and Subspecialty

	Unique Institutions: 4,44	2	Deletiership T	_	
			Relationship Type		
Specialty	Total Institutions	Clinical Site #	Participating Institution #	Sponso #	
Allergy and immunology	195	3	157	35	
Anesthesiology	513	3	443	67	
- Adult cardiothoracic anesthesiology	106	1	72	33	
Critical care medicine	103		75	28	
- Obstetric anesthesiology	15		7	8	
· Pain medicine	267	2	209	56	
Pediatric anesthesiology	63	3	42	18	
Colon and rectal surgery	142	1	107	34	
Dermatology	385	5	323	57	
- Dermatopathology	114		88	26	
Procedural dermatology	110	2	80	28	
Emergency medicine	595	4	507	84	
Emergency medical services	24	2	19	3	
Medical toxicology	84	- 1	72	11	
Pediatric emergency medicine	46	1	32	13	
· Sports medicine	6		6		
Undersea and hyperbaric medicine	12		7	5	
Family medicine	1,433	88	1,062	283	
Geriatric medicine	146	5	114	200	
Hospice and palliative medicine	394	1	350	43	
· Sports medicine	380	9	306	65	
Internal medicine	1,050	34	777	239	
· Advanced heart failure and transplant cardiology	39	54	26	13	
Cardiovascular disease	470	8	365	97	
Clinical cardiac electrophysiology	176	3	115	58	
Critical care medicine	90	1	70	19	
Endocrinology, diabetes, and metabolism	341	3	272	66	
· Gastroenterology	437	5 7	345	85	
- Geriatric medicine	366	7 1	343	54	
· Hematology	9	I	7	2	
<ul> <li>Hematology</li> <li>Hematology and oncology</li> </ul>	394	3	320	71	
Infectious disease	422	4	348	70	
	229	4	153	70	
Interventional cardiology	392	3 4	309	73	
Nephrology					
Oncology     Rulmonary disease	35 48	1 1	27 33	7 14	
Pulmonary disease     Rulmonary disease and aritical care medicine					
Pulmonary disease and critical care medicine	421	3	345	73 56	
Rheumatology	299	1	242	56	
Sleep medicine	177		138	39 10	
Transplant hepatology	48	2	27	19	
Medical genetics	146	•	120	26	
Molecular genetic pathology	69	•	50	19	
Medical biochemical genetics	28	1	19	8	
Neurological surgery	309		262	47	

Note: The same institution can be counted by multiple specialties and as multiple relationship types. Highlighted specialties represent specialties that lead to initial board certification, classified as the GME pipeline.

#### Number and Type of Participating Institutions Where Residents Rotate, by Specialty and Subspecialty (continued)

Clinical Clinical Participative Institutions         Participative Institutions           Specialty         Clinical Institutions         Participative Institutions         Participative Institutions           Specialty         413         6         347         60           Child neurophysiology         210         1         175         34           Clinical neurophysiology         208         4         157         47           Endovascular surgical neuroadiology         3         2         20         13         2         20         13         5           Neurodevelopmental disabilities         38         -         33         5         3         5           Vascular rendicine         118         -         94         24         24         24           Distriction and gyneoclogy         76         12         581         143         5         44           Ophthalmic plastic and reconstructive surgery         740         4         658         78           Adult reconstructive orthopaedics         15         .         8         7           Ford an anke orthopaedics         15         .         15         3         11           Opthopaedic surgery of the spine         24         .	Number o	f Unique Institutions: 4,442	2	Polotionship Trus	
Total specialtyTotal InstitutionSite it it it it it it it it it it it it it it it it it it it 			Clinical		•
Neurology         413         6         347         60           Child neurophysiology         200         1         175         34           Endovascular surgical neuroradiology         3         .         3         .           Endovascular surgical neuroradiology         3         .         3         .           Neuromscular medicine         62         .         42         20           Neurodovelopmental disabilities         38         .         33         5           Vascular neurology         132         2         91         39           Vascular neurology         132         2         94         24           Destetrics and gynecology         736         12         551         433           Ophthalmic plastic and reconstructive surgery         740         4         658         78           Adult reconstructive orthopaedics         15         .         8         7           Adult reconstructive orthopaedics         15         .         8         7           Hand surgery         143         .         116         .         9         7           Cott and ankic orthopaedics         40         .         28         12         2	Specialty		Site	Institution	Sponsor #
Child neurology210117534Clinical neurophysiology208415747Clinical neurophysiology3-3.Neuromuscular medicine62-4220Nacular neurology13229139Vascular neurology13229139Vascular neurology7612561143Female pelvic medicine and reconstructive surgery9436724Ophthalmology70419-36554Ophthalmology740465878Adult reconstructive surgery740465878Adult reconstructive outopaedics15.87Hand surgery183.1513232Unsculoskeletal encology24.1777Orthopaedic surgery of the spine47.3611112613Orthopaedic surgery of the spine41236248121226248121226248121226481212264812142515 </td <td>• •</td> <td>· · · · · ·</td> <td></td> <td></td> <td></td>	• •	· · · · · ·			
Clinical neurophysiology208415747Endovascular medicine33.2Neuromuscular medicine3833.5Neurodvelopmental disabilities3833.5Vascular medicine11894.24Data medicine11894.24Data medicine11894.24Data medicine and reconstructive surgery94.3.67.24Data find in plastic and reconstructive surgery1220.22Data find in plastic and reconstructive surgery13Adult reconstructive onthopaedics15<					
Endowscular surgical neuroradiology3.3.Neuronscular neurology624220Vascular neurology1322.91.39Vascular neurology1322.91.39Vascular neurology1322.91.39Destetrics and gynecology73612.581.143Fernale pelvic medicine and reconstructive surgery94.3.67.24Opthalamicolgy419.365.544.301.122Opthalaenciogy158.77.740.4.568.78Adult reconstructive onthopaedics158.77.7.75.322.121.761.322.121.761.322.121.761.322.761.322.761.322.761.322.761.763.761.322.761.763.761.322.761.763.761.322.761.763.761.763.761.763.761.763.761.763.761<					
Neuronuscular medicine624220Neurodevelopmental disabilities38335Vascular neurology13229139Nuclear medicine1189424Distertics and groecology73612511133Female pelvic medicine and reconstructive surgery94306724Ophthalmic plastic and reconstructive surgery222022Ophthalmic plastic and reconstructive surgery740465878Adult reconstructive orthopaedics1587Hand surgery18315132Musculoakeletal oncology24177Orthopaedic surgery of the spine473611Orthopaedics40282828Neurology2316Pediatric orthopaedics402821Pediatric othopaedics1616Orthopaedic surgery of the spine442321Pediatric othopaedics4016Neurology13916Opthopaedic surgery of the spine58Pediatric othopaedics16016Opthopaedic surgery of the spinePediatric o			-		-77
Neurodevelopmental disabilities38335Vascular neurology13229139Vascular neurology1189424Desterics and gynecology73612581413Pemale pelvic medicine and reconstructive surgery9436724Ophthalmic plasic and reconstructive surgery22202Unbapaedic surgery740466878Adult reconstructive outpopaedics4313012Foot and ankle orthopaedics15877Adult sconstructive outpopaedics16977Orthopaedic surgery of the spine241217663Orthopaedic surgery of the spine412236248Neurology40281226Pediatric orthopaedics13312Dolarynoglogy412236248Neuropaedic trauma1612Pediatric orthopaedics13912Chemical pathology139345Dolarynoglogy1443Pediatric orthopaedics520187Pediatric orthopaedics139Neuropathology139Pediatric orthopaedics <td< td=""><td></td><td></td><td>•</td><td></td><td>20</td></td<>			•		20
Vascular neurology13229139Vuclear medicine1189424Distertics and synecology73612581143Female pelvic medicine and reconstructive surgery943.6724Ophthalmology1920.22.20.22Ophthalmologics13.1.30.12.12.12.20.22.20.22.20.22.20.22.20.22.20.22.20.22.20.22.20.24.21.12.21			•		
Nuclear medicine         118         .         94         24           Destetries and gynecology         736         12         581         143           Female pelvice medicine and reconstructive surgery         94         3         67         24           Ophthalmology         419         .         365         54           Ophthalmologit and reconstructive surgery         740         4         658         78           Adult reconstructive orthopaedics         43         1         30         12           Foot and ankle orthopaedics         15         .         8         7           Hand surgery         183         .         151         32           Orthopaedic surgery of the spine         24         .         17         7           Orthopaedic surgery of the spine         41         2         36         11           Orthopaedic surgery of the spine         40         .         28         12           Optiagragiogy         40	•		. 2		
Debstetrics and gynecology73612581143Female pelvic medicine and reconstructive surgery9436724Ophthalmiology1419.365544Ophthalmic plastic and reconstructive surgery22.202Drhopaedic surgery740465878Adult reconstructive orthopaedics15.87Hand surgery183.15132Musculoskeletal oncology24.1777Orthopaedic sports medicine241217663Orthopaedic surgery of the spine47.3611Orthopaedic surgery of the spine47.3611Orthopaedic surgery of the spine4012812Pediatric orthopaedics4012613Dolarygology41223611Pediatric orthopaedics40.2812Pediatric orthopaedics40.2812Pediatric orthopaedics40.2812Pediatric orthopaedics54350675Blood banking/transfusion medicine160111829Cytopathology3.121Pediatric orbiology25.187Neuropathology6334812Pediatric pathology6334812Pediatric at at medicine70.					
Female pelvic medicine and reconstructive surgery         94         3         67         24           Opthtalmology         419         .         365         54           Opthtalmologics         43         1         30         12           Drithopaedic surgery         740         4         658         78           Adult reconstructive orthopaedics         43         1         30         12           Foot and ankle orthopaedics         15         .         8         7           Hand surgery         183         .         151         32           Musculoskeletal oncology         24         .         17         7           Orthopaedic sports medicine         241         2         176         663           Orthopaedic surgery of the spine         47         .         36         11           Orthopaedic surgery of the spine         40         .         28         13           Dataryngology         412         2         362         48           Neurotology         3         .         1         12           Dediatric orbinapadics         139         .         1         23           Diolaryngology         3         .					
Align         Align         365         54           Opthhalmic plastic and reconstructive surgery         22         .         20         2           Onthopaedic surgery         70         4         658         78           Adult reconstructive onthopaedics         15         .         8         77           Hand surgery         183         .         151         32           Musculoskeletal oncology         24         .         17         77           Orthopaedic sports medicine         241         2         176         63           Orthopaedic sports medicine         241         2         366         11           Orthopaedic sports medicine         412         2         362         48           Neurotology         40         .         28         122           Neurotology         40         .         28         12           Pediatric totalarynoglogy         40         .         28         12           Pediatric totalarynoglogy         30         .         1         29           Chemical pathology         33         .         1         22           Chemical pathology         70         .         55         15 </td <td><i></i></td> <td></td> <td></td> <td></td> <td></td>	<i></i>				
Ophthalmic plastic and reconstructive surgery         22         20         20           Ophthalmic plastic and reconstructive surgery         740         4         658         78           Adult reconstructive orthopaedics         43         1         30         12           Foot and ankle orthopaedics         15         .         8         77           Hand surgery         183         .         151         32           Musculoskeletal oncology         24         .         177         76           Orthopaedic surgery of the spine         21         2         176         633           Orthopaedic surgery of the spine         41         2         36         111           Orthopaedics         40         .         28         12           Pediatric orthopaedics         40         .         28         12           Datolaryngology         412         2         362         48           Neurotology         3         .         1         29           Chemical pathology         3         .         1         29           Chemical pathology         139         1         93         45           Forensic pathology         160         1					
Drthopaedic surgery         740         4         658         78           Adult reconstructive orthopaedics         13         1         30         12           Foot and ankle orthopaedics         15         .         8         77           Hand surgery         183         .         151         32           Musculoskeletal oncology         24         .         177         77           Orthopaedic surgery of the spine         241         2         176         63           Orthopaedic trauma         16         .         9         77           Pediatric orthopaedics         40         1         26         13           Dotlaryngology         412         2         362         48           Neurotology         40         .         28         12           Pediatric otolaryngology         23         3         9         11           Pathology-anatomic and clinical         584         3         506         75           Blood banking/transfusion medicine         148         1         118         29           Chemical pathology         3         .         1         23         21           Hematology         160         1 </td <td></td> <td></td> <td>•</td> <td></td> <td></td>			•		
Adult reconstructive orthopaedics       43       1       30       12         Foot and ankle orthopaedics       15       .       8       7         Hand surgery       183       .       151       32         Musculoskeletal oncology       24       .       17       7         Orthopaedic sports medicine       241       2       176       63         Orthopaedic trauma       16       .       9       7         Pediatric orthopaedics       40       1       26       13         Orthopaedic trauma       16       .       9       7         Pediatric orthopaedics       40       1       26       13         Orthopaedic trauma       16       .       9       12         Pediatric trating orthopaedics       40       .       28       12         Detarrypology       40       .       28       12         Pediatric totalaryngology       3       .       1       18       12         Pediatric totalaryngology       3       .       1       12       2       33       9       111       24       23       21       21       23       21       23       21       23			4		
Foot and ankle orthopaedics1587Hand surgery183.15132Musculoskeletal oncology24.1775Orthopaedic surgery of the spine47.36111Orthopaedic surgery of the spine47.977Pediatric orthopaedics40126133126Orthopaedics40.284812236248Neurotology2339111242339111Pediatric otharyngology2333911124232339111Pediatric otharyngology233.1128293567515815015616633336255156166363362561564663633663633625615646636336636336366363366363366363366363366363366363366363366363366363366363366363366363366363366 <td></td> <td></td> <td></td> <td></td> <td></td>					
Hand surgery         183         151         32           Musculoskeletal oncology         24         177         77           Orthopaedic sports medicine         241         2         176         63           Orthopaedic surgery of the spine         47         .         36         111           Orthopaedic surgery of the spine         47         .         36         111           Orthopaedic surgery of the spine         40         1         26         133           Data probaedic surgery of the spine         40         1         26         133           Data probaedic trauma         16         .         9         17           Pediatric otolaryngology         412         2         362         48           Neurotology         40         .         28         12           Pediatric otolaryngology         23         3         9         111           Pathology         3         .         1         22         21           Chemical pathology         3         .         1         23         21           Pediatric pathology         139         1         14         45           Medical microbiology         25         .	•		I		
Musculoskeletal oncology24.177Orthopaedic sports medicine241217663Orthopaedic surgery of the spine47.3611Orthopaedic trauma16.9779Pediatric orthopaedics401261330Drolaryngology40.28248112613Drolaryngology23391124263675367536753675367536753675367536753675367536753636753675367536367536 <td< td=""><td></td><td></td><td>•</td><td></td><td></td></td<>			•		
Orthopaedic sports medicine241217663Orthopaedic surgery of the spine4736111Orthopaedic trauma1699.7Pediatric orthopaedics401.26.13Otolaryngology4122.362.48Neurotology23.3.9.11Pediatric otolaryngology23.3.9.11Patholgy-anatomic and clinical.584.3.506.75Blood banking/transfusion medicine148.1.118.29Cytopathology.31.22Cytopathology.31.22Pediatric pathology.31.22Cytopathology.31.23.21Hematology.31.23.21Hematology.31.23.21Hematology.31.23.21Hematology.31.23.21Neuropathology.5.5.5.5.5Pediatric pathology.55.5.15.46Pediatric pathology.55.5.46.55.5Pediatric pathology.55.5.46.55.46Pediatric pathology.55.5.46.55.5.46Pediatric pathology.55.5.46.55.55.46Pediatric em			•		
Orthopaedic surgery of the spine473611Orthopaedic trauma1697Pediatric orthopaedics4012638Dolaryngology412236248Neurotology402812Pediatric otolaryngology233911Pathology-anatomic and clinical584350675Blood banking/transfusion medicine148111829Octopathology13919345Forensic pathology13919345Forensic pathology160111445Medical microbiology705515Pediatric sathology6334812Selective pathology96633348Adolescent medicine705911Adolescent medicine705911Adolescent medicine715346Pediatric actiology835825Pediatric carticology835822Pediatric emergency medicine154113221Pediatric endocinology9716630Pediatric endocinology9716630Pediatric carticology835822Pediatric endocinology9716630Pediatric endocinolo					
Orthopaedic trauma16.97Pediatric orthopaedics4012613Dolaryngology412236248Neurotology233911Pediatric otalaryngology233911Pathology-anatomic and clinical584350675Blood banking/transfusion medicine148111829Chemical pathology3.122Cytopathology13919345Forensic pathology160111445Medical microbiology25.187Neuropathology6334812Selective pathology63.50633Pediatrics52011401108Adolescent medicine70.5546Neonatal-perinatal medicine203215546Pediatric cardiology83.5825Pediatric cardiology83.5825Pediatric cardiology83.5825Pediatric cardiology10217128Pediatric cardiology152.9629Pediatric cardiology152.9629Pediatric cardiology152.9629Pediatric cardiology152.9629Pediatric cardiology152.1728 <td< td=""><td></td><td></td><td>2</td><td></td><td></td></td<>			2		
Pediatric orthopaedics4012613Dolaryngology412236248Neurotology40.2812Pediatric otolaryngology233911athology-anatomic and clinical584350675Blood banking/transfusion medicine148111829Chemical pathology3.12221Cytopathology13919345Forensic pathology44.2321Hematology160111445Medical microbiology25.187Neuropathology6334812Selective pathology63.4633Pediatric pathology63.5515Pediatric pathology63.4812Selective pathology63.4810Adolescent medicine70.5911Chid abuse pediatrics531448Neonatal-perinatal medicine9716630Pediatric cardiology83.582521Pediatric cardiology154113221Pediatric emergency medicine154113221Pediatric emergency medicine154113221Pediatric hematology/oncology10217123Pediatric hematology/oncology155.562920Pediatric hematology/oncology<			•		
Declaryngology412236248Neurotology40.2812Pediatric otolaryngology233911Pathology-anatomic and clinical584350675Blood banking/transfusion medicine148111829Chemical pathology3.122Cytopathology13919345Forensic pathology44.2321Hematology60111445Medical microbiology70.5515Pediatric pathology70.5515Pediatric pathology6334812Selective pathology66.6333Pediatric pathology70.5911Child abuse pediatrics531448Neonatal-perinatal medicine77.5911Child abuse pediatrics531448Neonatal-perinatal medicine9716630Pediatric cardiology83.5825Pediatric cardiology10217328Pediatric gastroenterology9517123Pediatric hematology/oncology155.9629Pediatric hematology/oncology125.9629Pediatric infectious diseases129.10029	•				
Neurotology         40         .         28         12           Pediatric otolaryngology         23         3         9         11           Pathology-anatomic and clinical         584         3         506         75           Blood banking/transfusion medicine         148         1         118         29           Chemical pathology         139         1         93         445           Cytopathology         139         1         23         21           Hematology         160         1         114         45           Medical microbiology         25         .         18         7           Neuropathology         70         .         55         15           Pediatric pathology         63         3         48         12           Selective pathology         96         .         63         33           Pediatrics         520         11         401         108           Adolescent medicine         70         .         59         111           Child abuse pediatrics         53         1         44         8           Neonatal-perinatal medicine         97         1         66         30					
Pediatric tolaryngology233911Pathology-anatomic and clinical584350675Blood banking/transfusion medicine148111829Chemical pathology3.122Cytopathology13919345Forensic pathology60111445Medical microbiology60111445Medical microbiology25.187Neuropathology70.5515Pediatric pathology6334812Selective pathology96.6333Pediatrics52011401108Adolescent medicine70.5546Pediatric cardiology83.5825Pediatric cardiology83.5825Pediatric cardiology83.5825Pediatric cardiology83.5825Pediatric cardiology83.5825Pediatric emergency medicine9716630Pediatric emergency medicine154113221Pediatric gastroenterology9517123Pediatric infectious diseases129.10029Pediatric infectious diseases129.10029			2		
Pathology-anatomic and clinical         584         3         506         75           Blood banking/transfusion medicine         148         1         118         29           Chemical pathology         3         .         1         2           Cytopathology         139         1         93         45           Forensic pathology         139         1         93         45           Forensic pathology         160         1         114         45           Medical microbiology         25         .         18         7           Neuropathology         70         .         55         15           Pediatric pathology         63         3         48         12           Selective pathology         96         .         63         33           Pediatric pathology         96         .         59         11           Child abuse pediatrics         53         1         44         8           Neonatal-perinatal medicine         203         2         155         46           Pediatric cardiology         83         .         58         25           Pediatric cardiology         11         132         21         166			3		
Blood banking/transfusion medicine         148         1         118         29           Chemical pathology         3         .         1         2           Cytopathology         139         1         93         45           Forensic pathology         144         .         23         21           Hematology         160         1         114         45           Medical microbiology         25         .         18         7           Neuropathology         70         .         55         15           Pediatric pathology         63         3         48         12           Selective pathology         66         .         63         33           Pediatrics         520         11         401         108           Adolescent medicine         70         .         59         11           Child abuse pediatrics         53         1         44         8           Neonatal-perinatal medicine         97         1         66         30           Pediatric cardiology         83         .         58         25           Pediatric cardiology         97         1         66         30					
Chemical pathology3.12Cytopathology13919345Forensic pathology44.2321Hematology160111445Medical microbiology25.187Neuropathology70.5515Pediatric pathology63334812Selective pathology96.6333Pediatric pathology96.6333Pediatrics52011401108Adolescent medicine70.5911Child abuse pediatrics531448Neonatal-perinatal medicine203215546Pediatric cardiology83.5825Pediatric emergency medicine154113221Pediatric endocrinology10217328Pediatric gastroenterology9517123Pediatric hematology/oncology125.9629Pediatric infectious diseases129.10029					
Cytopathology13919345Forensic pathology4423.21Hematology1601.114.45Medical microbiology2518.7Neuropathology7055.15Pediatric pathology63.3.48.12Selective pathology9663.33Pediatrics50.11.401.108Adolescent medicine59.11Child abuse pediatrics.53.1.44.8Neonatal-perinatal medicine58.25Pediatric cardiology58.25.46Pediatric energency medicine.57.16.30Pediatric energency medicine.55.15.46Pediatric energency medicine.57.16.30Pediatric energency medicine.55.15.46Pediatric energency medicine.55.15.46Pediatric energency medicine.55.15.46Pediatric energency medicine.55.16.30Pediatric energency medicine.55.16.30Pediatric energency medicine.154.1.32Pediatric energency medicine.155.16.30Pediatric energency medicine.155.1.71Pediatric energency medicine.155.10.23Pediatric hematology/oncology.125.20.96Pediatri	-				
Forensic pathology44.2321Hematology160111445Medical microbiology25.187Neuropathology70.5515Pediatric pathology6334812Selective pathology96.6333Pediatrics52011401108Adolescent medicine70.5911Child abuse pediatrics531448Neonatal-perinatal medicine203215546Pediatric cardiology83.5825Pediatric emergency medicine154113221Pediatric emergency medicine154113221Pediatric gastroenterology9517123Pediatric infectious diseases129.10029					
Hematology       160       1       114       45         Medical microbiology       25       .       18       7         Neuropathology       70       .       55       15         Pediatric pathology       63       3       48       12         Selective pathology       96       .       63       33         Pediatrics       520       11       401       108         Adolescent medicine       70       .       59       11         Child abuse pediatrics       53       1       44       8         Neonatal-perinatal medicine       203       2       155       46         Pediatric cardiology       83       .       58       25         Pediatric cardiology       83       .       58       25         Pediatric emergency medicine       154       1       132       21         Pediatric endocrinology       102       1       73       28         Pediatric gastroenterology       95       1       71       23         Pediatric infectious diseases       129       .       100       29			I		-
Medical microbiology25.187Neuropathology7055.15Pediatric pathology63.3.48.12Selective pathology9663.33Pediatrics520.11.401.108Adolescent medicine7059.11Child abuse pediatrics.53.1.44.8Neonatal-perinatal medicine.203.2.155.46Pediatric cardiology.8358.25Pediatric cardiology.8358.25Pediatric emergency medicine.154.1.132.21Pediatric endocrinology.102.1.73.28Pediatric gastroenterology.102.1.71.23Pediatric hematology/oncology.125.96.29.29Pediatric infectious diseases.129.100.29			1		
Neuropathology70.5515Pediatric pathology6334812Selective pathology96.6333Pediatrics52011401108Adolescent medicine70.5911Child abuse pediatrics531448Neonatal-perinatal medicine203215546Pediatric cardiology83.5825Pediatric critical care medicine9716630Pediatric emergency medicine154113221Pediatric endocrinology10217328Pediatric gastroenterology9517123Pediatric infectious diseases129.10029					
Pediatric pathology6334812Selective pathology96.6333Pediatrics52011401108Adolescent medicine70.5911Child abuse pediatrics531448Neonatal-perinatal medicine203215546Pediatric cardiology83.5825Pediatric critical care medicine9716630Pediatric emergency medicine154113221Pediatric gastroenterology9517123Pediatric gastroenterology9517123Pediatric infectious diseases129.10029					
Selective pathology966333Pediatrics52011401108Adolescent medicine70.5911Child abuse pediatrics531448Neonatal-perinatal medicine203215546Pediatric cardiology83.5825Pediatric cardiology83.5825Pediatric emergency medicine9716630Pediatric emergency medicine154113221Pediatric gastroenterology9517123Pediatric hematology/oncology125.9629Pediatric infectious diseases129.10029			3		
Pediatrics52011401108Adolescent medicine70.5911Child abuse pediatrics531448Neonatal-perinatal medicine203215546Pediatric cardiology83.5825Pediatric critical care medicine9716630Pediatric emergency medicine154113221Pediatric endocrinology10217328Pediatric gastroenterology9517123Pediatric infectious diseases129.10029			5		
Adolescent medicine70.5911Child abuse pediatrics531448Neonatal-perinatal medicine203215546Pediatric cardiology83.5825Pediatric critical care medicine9716630Pediatric emergency medicine154113221Pediatric endocrinology10217328Pediatric gastroenterology9517123Pediatric hematology/oncology125.9629Pediatric infectious diseases129.10029			11		
Child abuse pediatrics531448Neonatal-perinatal medicine203215546Pediatric cardiology83.5825Pediatric critical care medicine9716630Pediatric emergency medicine154113221Pediatric endocrinology10217328Pediatric gastroenterology9517123Pediatric infectious diseases129.10029			11		
Neonatal-perinatal medicine         203         2         155         46           Pediatric cardiology         83         58         25           Pediatric critical care medicine         97         1         66         30           Pediatric emergency medicine         154         1         132         21           Pediatric endocrinology         102         1         73         28           Pediatric gastroenterology         95         1         71         23           Pediatric infectious diseases         129         100         29			1		
Pediatric cardiology835825Pediatric critical care medicine9716630Pediatric emergency medicine154113221Pediatric endocrinology10217328Pediatric gastroenterology9517123Pediatric hematology/oncology1259629Pediatric infectious diseases12910029					
Pediatric critical care medicine9716630Pediatric emergency medicine154113221Pediatric endocrinology10217328Pediatric gastroenterology9517123Pediatric hematology/oncology1259629Pediatric infectious diseases12910029			2		
Pediatric emergency medicine154113221Pediatric endocrinology10217328Pediatric gastroenterology9517123Pediatric hematology/oncology125.9629Pediatric infectious diseases129.10029			1		
Pediatric endocrinology         102         1         73         28           Pediatric gastroenterology         95         1         71         23           Pediatric hematology/oncology         125         .         96         29           Pediatric infectious diseases         129         .         100         29					
Pediatric gastroenterology9517123Pediatric hematology/oncology125Pediatric infectious diseases129					
Pediatric hematology/oncology125.9629Pediatric infectious diseases129.10029					
Pediatric infectious diseases 129 . 100 29			I I		
			•		
reclainc nephrology <b>30</b> . 39 17			•		
	- reuland hephrology	90		39	17

Number of Unique Institutions: 4,442

Note: The same institution can be counted by multiple specialties and as multiple relationship types. Highlighted specialties represent specialties that lead to initial board certification, classified as the GME pipeline.

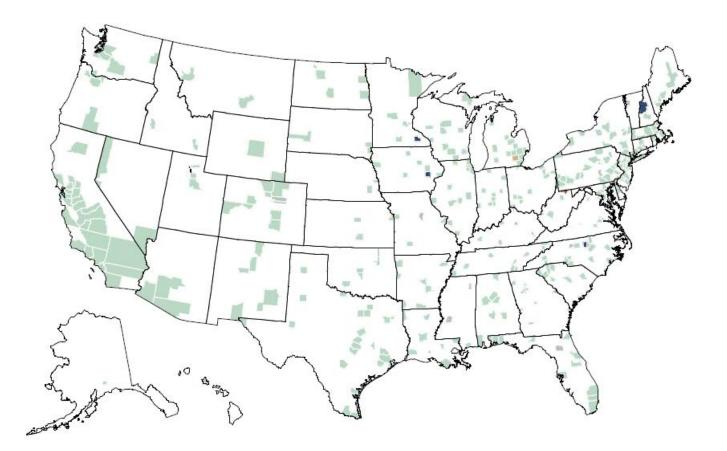
#### Number and Type of Participating Institutions Where Residents Rotate, by Specialty and Subspecialty (continued)

Number of	Unique Institutions: 4,442	2		
Specialty	Total	Clinical Site #	Relationship Type Participating Institution #	Sponsor #
Pediatric pulmonology	83	2	<del>#</del> 56	# 25
- Pediatric rheumatology	56	1	44	11
<ul> <li>Pediatric medinatology</li> <li>Pediatric sports medicine</li> </ul>	35	1	24	10
<ul> <li>Developmental-behavioral pediatrics</li> </ul>	76	I	55	21
<ul> <li>Pediatric transplant hepatology</li> </ul>	8		6	2
Physical medicine and rehabilitation	388	1	350	37
- Neuromuscular medicine	2	1	2	57
- Pediatric rehabilitation	36	1	31	4
- Spinal cord injury medicine	55	I	50	5
- Sports medicine	35		31	4
Plastic surgery	309	1	276	32
Plastic surgery - integrated	239	1	210	24
- Craniofacial surgery	17	1	14	3
- Hand surgery	53		46	7
Preventive medicine	515	1	40	43
- Medical toxicology	7	I	471	43
<ul> <li>Undersea and hyperbaric medicine</li> </ul>	2	•	1	1
Psychiatry	906	7	801	98
- Addiction psychiatry	149	1	136	13
<ul> <li>Child and adolescent psychiatry</li> </ul>	537	3	475	59
<ul> <li>Forensic psychiatry</li> </ul>	134	1	118	15
- Geriatric psychiatry	190 108	1 2	169 78	20 28
- Psychosomatic medicine		4		45
Radiation oncology	238 533	4 5	189 424	43 104
Radiology-diagnostic	17	5	424	
- Abdominal radiology	4	•	3	6 1
<ul> <li>Endovascular surgical neuroradiology</li> <li>Musculoskeletal radiology</li> </ul>	4 20	•	10	10
- Neuroradiology	175 34	1	127	47
- Nuclear radiology		•	21	13 22
<ul><li>Pediatric radiology</li><li>Vascular and interventional radiology</li></ul>	57 182	1	35 133	48
	1,075	17	911	147
Surgery - Complex general surgical oncology	29	1	19	9
- Hand surgery	3	I	3	5
- Pediatric surgery	67	1	50	16
- Surgical critical care	181	2	127	52
- Surgical chical care - Vascular surgery	234	2	127	52 54
- Vascular surgery - Vascular surgery - integrated	139		120	54 19
Thoracic surgery	139	•	120	33
- Congenital cardiac surgery	17	•	130	4
Thoracic surgery - integrated	64	1	55	8
Urology	459	3	394	62
<ul> <li>Female pelvic medicine and reconstructive surgery</li> </ul>	439	5	394 7	7
	36	1	27	8
- Pediatric urology Transitional year	233	9	143	о 81
Internal medicine/Pediatrics	233	9		
Internal medicine/Feulatics	200		239	40

Note: The same institution can be counted by multiple specialties and as multiple relationship types. Highlighted specialties represent specialties that lead to initial board certification, classified as the GME pipeline.



### **Geographical Distribution of Programs**



Concentration of Programs per 10,000 County Population

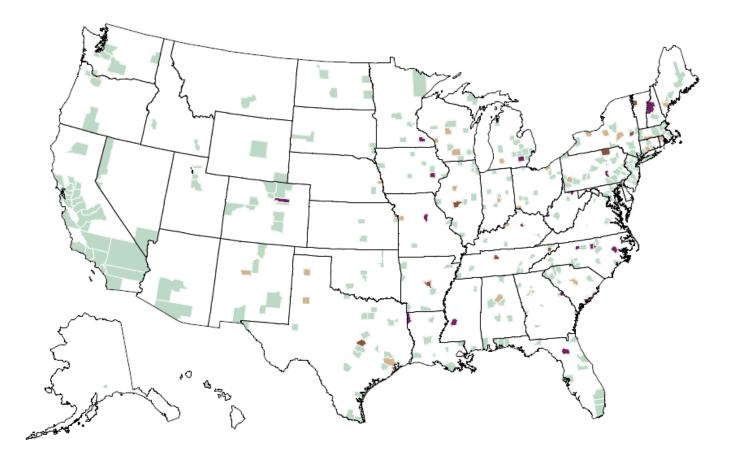


#### Number of Programs, by State

		State				
	<b>.</b>	Population –		Dense	Program	Number of
State Name	State Abbreviation	Census Estimate 2012	Total	Percentage of All	Concentration per 100,000 Pop	Pipeline
OVERALL		317,581,124	Programs 9,265	Programs 100.0%	2.9	Programs 3,782
Alabama	AL	4,822,023	9,205 109	1.2%	2.9	45
Alaska	AK	731,449	2	0.0%	0.3	
Arizona	AZ	6,553,255	121	1.3%	1.9	56
Arkansas	AR	2,949,131	64	0.7%	2.2	27
California	CA	38,041,430	814	8.8%	2.2	329
Colorado	CO	5,187,582	103	1.1%	2.0	36
Connecticut	СТ	3,590,347	167	1.8%	4.7	68
Delaware	DE	917,092	29	0.3%	3.2	10
District of Columbia	DC	632,323	132	1.4%	21.9	51
Florida	FL	19,317,568	338	3.7%	1.8	126
Georgia	GA	9,919,945	176	1.9%	1.8	74
Hawaii	HI	1,392,313	29	0.3%	2.1	18
Idaho	ID	1,595,728	6	0.1%	0.4	5
Illinois	IL	12,875,255	442	4.8%	3.4	195
Indiana	IN	6,537,334	108	1.2%	1.7	40
lowa	IA	3,074,186	81	0.9%	2.7	32
Kansas	KS	2,885,905	57	0.6%	2.0	32
Kentucky	KY	4,380,415	109	1.2%	2.5	48
Louisiana	LA	4,601,893	156	1.7%	3.4	79
Maine	ME	1,329,192	23	0.3%	1.7	14
Maryland	MD	5,884,563	245	2.6%	4.2	93
Massachusetts	MA	6,646,144	410	4.4%	6.3	128
Michigan	MI	9,883,360	372	4.0%	3.8	163
Minnesota	MN	5,379,139	192	2.1%	3.6	61
Mississippi	MS	2,984,926	50	0.5%	1.7	22
Missouri	MO	6,021,988	226	2.4%	3.8	83
Montana	MT	1,005,141	3	0.0%	0.3	2
Nebraska	NE	1,855,525	59	0.6%	3.2	30
Nevada	NV	2,758,931	21	0.2%	0.8	13
New Hampshire	NH	1,320,718	46	0.5%	3.5	19
New Jersey	NJ	8,864,590	198	2.1%	2.3	111
New Mexico	NM	2,085,538	56	0.6%	2.7	20
New York	NY	19,570,261	1,112	12.0%	5.7	447
North Carolina	NC	9,752,073	261	2.8%	2.7	103
North Dakota	ND	699,628	7	0.1%	1.0	6
Ohio	OH	11,544,225	488	5.3%	4.2	190
Oklahoma	OK	3,814,820	69	0.7%	1.8	36
Oregon	OR	3,899,353	84	0.9%	2.2	29
Pennsylvania	PA	12,763,536	593	6.4%	4.7	229
Puerto Rico	PR	3,667,084	68	0.7%	1.8	36
Rhode Island	RI	1,050,292	62	0.7%	5.9	21
South Carolina	SC	4,723,723	100	1.1%	2.2	48
South Dakota	SD	833,354	10	0.1%	1.2	6
Tennessee	TN	6,456,243	187	2.0%	2.9	72
Texas	ТХ	26,059,203	588	6.4%	2.3	234
Utah	UT	2,855,287	72	0.8%	2.6	26
Vermont	VT	626,011	36	0.4%	5.8	15
Virginia	VA	8,185,867	207	2.2%	2.6	87
Washington	WA	6,897,012	138	1.5%	2.1	60
West Virginia	WV	1,855,413	63	0.7%	3.4	37
Wisconsin	WI	5,726,398	174	1.9%	3.1	67
Wyoming	WY	576,412	2	0.0%	0.4	2

Note: 'Pipeline programs' are programs within specialties that lead to initial board certification.

## **Geographical Distribution of Residents**



Concentration of Residents per 10,000 County Population



#### Number of Residents, by State

		State			Resident	Number of
		Population -		Percentage	Concentration	Res in
	State	Census	Total	of All	per 100,000	Pipeline
State Name	Abbreviation	Estimate 2012	Residents	Residents	Рор	Programs
OVERALL		317,581,124	117,717	100.0%	37.1	91,409
Alabama	AL	4,822,023	1,312	1.1%	27.2	1,043
Alaska	AK	731,449	36	0.0%	4.9	36
Arizona	AZ	6,553,255	1,583	1.3%	24.2	1,292
Arkansas	AR	2,949,131	755	0.6%	25.6	625
California	CA	38,041,430	10,437	8.9%	27.4	8,001
Colorado	CO	5,187,582	1,235	1.0%	23.8	914
Connecticut	СТ	3,590,347	2,151	1.8%	59.9	1,674
Delaware	DE	917,092	334	0.3%	36.4	270
District of	DC	632,323	1,639	1.4%	259.2	1,227
Florida	FL	19,317,568	3,762	3.2%	19.5	2,876
Georgia	GA	9,919,945	2,177	1.8%	21.9	1,702
Hawaii	HI	1,392,313	411	0.3%	29.5	336
Idaho	ID	1,595,728	84	0.1%	5.3	80
Illinois	IL	12,875,255	6,100	5.2%	47.4	4,902
Indiana	IN	6,537,334	1,322	1.1%	20.2	1,060
Iowa	IA	3,074,186	875	0.7%	28.5	705
Kansas	KS	2,885,905	772	0.7%	26.8	668
Kentucky	KY	4,380,415	1,185	1.0%	27.1	952
Louisiana	LA	4,601,893	1,988	1.7%	43.2	1,590
Maine	ME	1,329,192	316	0.3%	23.8	279
Maryland	MD	5,884,563	3,111	2.6%	52.9	2,203
Massachusetts	MA	6,646,144	5,512	4.7%	82.9	3,951
Michigan	MI	9,883,360	5,014	4.3%	50.7	4,004
Minnesota	MN	5,379,139	2,209	1.9%	41.1	1,649
Mississippi	MS	2,984,926	566	0.5%	19.0	462
Missouri	MO	6,021,988	2,695	2.3%	44.8	2,030
Montana	MT	1,005,141	23	0.0%	2.3	22
Nebraska	NE	1,855,525	699	0.6%	37.7	579
Nevada	NV	2,758,931	320	0.3%	11.6	280
New Hampshire	NH	1,320,718	400	0.3%	30.3	311
New Jersey	NJ	8,864,590	2,818	2.4%	31.8	2,404
New Mexico	NM	2,085,538	558	0.5%	26.8	441
New York	NY	19,570,261	16,166	13.7%	82.6	12,520
North Carolina	NC	9,752,073	3,114	2.6%	31.9	2,419
North Dakota	ND	699,628	121	0.1%	17.3	110
Ohio	OH	11,544,225	5,900	5.0%	51.1	4,537
Oklahoma	OK	3,814,820	826	0.7%	21.7	4,537
Oregon	OR	3,899,353	867	0.7%	22.2	680
Pennsylvania	PA	12,763,536	7,733	6.6%	60.6	5,849
Puerto Rico	PR	3,667,084	870	0.7%	23.7	679
Rhode Island	RI	1,050,292	760	0.6%	72.4	568
South Carolina	SC				25.9	989
		4,723,723	1,223	1.0%		
South Dakota	SD	833,354	122	0.1%	14.6	106
Tennessee	TN	6,456,243	2,275	1.9%	35.2	1,733
Texas	TX	26,059,203	7,621	6.5%	29.2	5,888
Utah	UT	2,855,287	734	0.6%	25.7	538
Vermont	VT	626,011	284	0.2%	45.4	224
Virginia	VA	8,185,867	2,341	2.0%	28.6	1,862
Washington	WA	6,897,012	1,823	1.5%	26.4	1,400
West Virginia	WV	1,855,413	689	0.6%	37.1	591
Wisconsin	WI	5,726,398	1,808	1.5%	31.6	1,410
Wyoming	WY	576,412	41	0.0%	7.1	41

Note: Pipeline programs are programs within specialties that lead to initial board certification.

Number of Residents Completing	All Accredited Training, by State
--------------------------------	-----------------------------------

		State		Residents	
	State	Population - Census	Total	Completing All Accredited	Graduates per 100,000 in
State Name	Abbreviation	Estimate 2012	Residents	Training	Population
OVERALL		317,581,124	117,717	37,316	11.8
Alabama	AL	4,822,023	1,312	429	8.9
Alaska	AK	731,449	36	12	1.6
Arizona	AZ	6,553,255	1,583	431	6.6
Arkansas	AR	2,949,131	755	226	7.7
California	CA	38,041,430	10,437	3,343	8.8
Colorado	CO	5,187,582	1,235	396	7.6
Connecticut	СТ	3,590,347	2,151	652	18.2
Delaware	DE	917,092	334	118	12.9
District of Columbia	DC	632,323	1,639	489	77.3
Florida	FL	19,317,568	3,762	1,170	6.1
Georgia	GA	9,919,945	2,177	715	7.2
Hawaii	HI	1,392,313	411	125	9.0
Idaho	ID	1,595,728	84	21	1.3
Illinois	IL	12,875,255	6,100	1,907	14.8
Indiana	IN	6,537,334	1,322	461	7.1
lowa	IA KS	3,074,186	875	275	8.9
Kansas		2,885,905	772	219	7.6
Kentucky Louisiana	KY LA	4,380,415	1,185	350 553	8.0 12.0
Maine	ME	4,601,893 1,329,192	1,988 316	94	7.1
Maryland	MD	5,884,563	3,111	1,073	18.2
Massachusetts	MA	6,646,144	5,512	1,848	27.8
Michigan	MA	9,883,360	5,012	1,691	17.1
Minnesota	MN	5,379,139	2,209	751	14.0
Mississippi	MS	2,984,926	566	169	5.7
Missouri	MO	6,021,988	2,695	831	13.8
Montana	MT	1,005,141	23	6	0.6
Nebraska	NE	1,855,525	699	211	11.4
Nevada	NV	2,758,931	320	83	3.0
New Hampshire	NH	1,320,718	400	125	9.5
New Jersey	NJ	8,864,590	2,818	855	9.6
New Mexico	NM	2,085,538	558	170	8.2
New York	NY	19,570,261	16,166	5,180	26.5
North Carolina	NC	9,752,073	3,114	985	10.1
North Dakota	ND	699,628	121	45	6.4
Ohio	OH	11,544,225	5,900	1,861	16.1
Oklahoma	OK	3,814,820	826	234	6.1
Oregon	OR	3,899,353	867	283	7.3
Pennsylvania	PA	12,763,536	7,733	2,542	19.9
Puerto Rico	PR	3,667,084	870	276	7.5
Rhode Island	RI	1,050,292	760	235	22.4
South Carolina	SC	4,723,723	1,223	364	7.7
South Dakota	SD	833,354	122	37	4.4
Tennessee	TN	6,456,243	2,275	667	10.3
Texas	TX	26,059,203	7,621	2,368	9.1
Utah	UT	2,855,287	734	255	8.9
Vermont	VT	626,011	284	81	12.9
Virginia Washington	VA	8,185,867	2,341	703	8.6 8 7
Washington	WA	6,897,012	1,823	602	8.7
West Virginia	WV	1,855,413	689 1 808	196	10.6
Wisconsin	WI WY	5,726,398 576,412	1,808 41	590 13	10.3 2.3
Wyoming	VVT	576,412	41	13	2.3

Note: Graduate counts reflect residents completing training between 9/1/2011 and 8/31/2012.

#### Number of Residents Completing All Accredited Training in Pipeline Programs, by State

	State	State Population - Census Estimate	Total Pipeline	Residents Completing All Accredited	Pipeline Graduates per 100,000 in
State Name	Abbreviation	2012	Residents	Training	Population
OVERALL		317,581,124	95,379	25,134	7.9
Alabama	AL	4,822,023	1.072	292	6.1
Alaska	AK	731,449	36	11	1.5
Arizona	AZ	6,553,255	1,356	319	4.9
Arkansas	AR	2,949,131	634	173	5.9
California	CA	38,041,430	8,382	2,246	5.9
Colorado	CO	5,187,582	965	256	4.9
Connecticut	СТ	3,590,347	1,769	453	12.6
Delaware	DE	917,092	277	82	8.9
District of Columbia	DC	632,323	1,307	336	53.1
Florida	FL	19,317,568	3,012	795	4.1
Georgia	GA	9,919,945	1,756	456	4.6
Hawaii	HI	1,392,313	357	86	6.2
Idaho	ID	1,595,728	83	20	1.3
Illinois	IL	12,875,255	5,115	1,374	10.7
Indiana	IN	6,537,334	1,083	302	4.6
Iowa	IA	3,074,186	718	196	6.4
Kansas	KS	2,885,905	684	166	5.8
Kentucky	KY	4,380,415	983	249	5.7
Louisiana	LA	4,601,893	1,666	408	8.9
Maine	ME	1,329,192	290	83	6.2
Maryland	MD	5,884,563	2,367	628	10.7
Massachusetts	MA	6,646,144	4,158	1,068	16.1
Michigan	MI	9,883,360	4,074	1,105	11.2
Minnesota	MN	5,379,139	1,714	466	8.7
Mississippi	MS	2,984,926	483	122	4.1
Missouri	MO	6,021,988	2,107	542	9.0
Montana	MT	1,005,141	22	6	0.6
Nebraska	NE	1,855,525	598	168	9.1
Nevada	NV	2,758,931	297	69	2.5
New Hampshire	NH	1,320,718	323	77	5.8
New Jersey	NJ	8,864,590	2,513	701	7.9
New Mexico	NM	2,085,538	456	114	5.5
New York	NY	19,570,261	13,227	3,592	18.4
North Carolina	NC	9,752,073	2,493	654	6.7
North Dakota	ND	699,628	113	37	5.3
Ohio	OH	11,544,225	4,706	1,229	10.6
Oklahoma	OK	3,814,820	720	190	5.0
Oregon	OR	3,899,353	701	188	4.8
Pennsylvania	PA	12,763,536	6,118	1,624	12.7
Puerto Rico	PR	3,667,084	721	195	5.3
Rhode Island	RI	1,050,292	597	165	15.7
South Carolina	SC	4,723,723	1027	266	5.6
South Dakota	SD	833,354	108	30	3.6
Tennessee	TN	6,456,243	1,812	456	7.1
Texas	ТХ	26,059,203	6,087	1,537	5.9
Utah	UT	2,855,287	566	166	5.8
Vermont	VT	626,011	234	54	8.6
Virginia	VA	8,185,867	1,951	464	5.7
Washington	WA	6,897,012	1,459	382	5.5
West Virginia	WV	1,855,413	607	155	8.4
Wisconsin	WI	5,726,398	1,434	368	6.4
Wyoming	WY	576,412	41	13	2.3

Note: Pipeline programs are programs within specialties that lead to initial board certification. Graduate counts reflect residents completing training between 9/1/2011 and 8/31/2012. Data excludes pipeline residents in preliminary positions.

#### Number of Residents Entering GME and the GME Pipeline, by State

			PGY1	PGY1		
		PGY1	Residents	Residents with		Entering
		Residents	with No	No Prior	Entering	Pipeline
	PGY1	as % of	Prior	Training	Pipeline	Residents
Specialty	Residents	Total	Training	as % of Total	Residents	as % of Total
OVERALL	27,687	100.0%	26,881	100.0%	26,974	100.0%
Alabama	310	1.1%	305	1.1%	308	1.1%
Alaska	12	0.0%	12	0.0%	12	0.0%
Arizona	413	1.5%	404	1.5%	394	1.5%
Arkansas	179	0.6%	173	0.6%	182	0.7%
California	2,396	8.7%	2,337	8.7%	2,344	8.7%
Colorado	294	1.1%	286	1.1%	271	1.0%
Connecticut	510	1.8%	498	1.9%	484	1.8%
Delaware	96	0.3%	93	0.3%	86	0.3%
District of Columbia	355	1.3%	346	1.3%	351	1.3%
Florida	817	3.0%	801	3.0%	855	3.2%
Georgia	507	1.8%	491	1.8%	525	1.9%
Hawaii	136	0.5%	131	0.5%	96	0.4%
Idaho	34	0.1%	31	0.1%	31	0.1%
Illinois	1,549	5.6%	1,497	5.6%	1,449	5.4%
Indiana	326	1.2%	322	1.2%	332	1.2%
lowa	194	0.7%	191	0.7%	203	0.8%
Kansas	184	0.7%	181	0.7%	191	0.7%
Kentucky	265	1.0%	259	1.0%	274	1.0%
Louisiana	487	1.8%	467	1.7%	471	1.7%
Maine	90	0.3%	89	0.3%	84	0.3%
Maryland	679	2.5%	662	2.5%	654	2.4%
Massachusetts	1,149	4.1%	1,122	4.2%	1,138	4.2%
Michigan	1,240	4.5%	1,182	4.4%	1,168	4.3%
Minnesota	450	1.6%	441	1.6%	483	1.8%
Mississippi	137	0.5%	133	0.5%	131	0.5%
Missouri	561	2.0%	544	2.0%	581	2.2%
Montana	8	0.0%	8	0.0%	8	0.0%
Nebraska	170	0.6%	167	0.6%	171	0.6%
Nevada	118	0.4%	114	0.4%	102	0.4%
New Hampshire	79	0.3%	79	0.3%	86	0.3%
New Jersey	739	2.7%	709	2.6%	736	2.7%
New Mexico	126	0.5%	123	0.5%	125	0.5%
New York	3,884	14.0%	3,765	14.0%	3,750	13.9%
North Carolina	677	2.4%	664	2.5%	701	2.6%
North Dakota	46	0.2%	42	0.2%	36	0.1%
Ohio	1,404	5.1%	1,366	5.1%	1,358	5.0%
Oklahoma	193	0.7%	186	0.7%	198	0.7%
Oregon	202	0.7%	200	0.7%	201	0.7%
Pennsylvania	1,768	6.4%	1,724	6.4%	1,708	6.3%
Puerto Rico	268	1.0%	237	0.9%	213	0.8%
Rhode Island	163	0.6%	162	0.6%	162	0.6%
South Carolina	313	1.1%	306	1.1%	295	1.1%
South Dakota	45	0.2%	45	0.2%	37	0.1%
Tennessee	535	1.9%	520	1.9%	503	1.9%
Texas	1,687	6.1%	1,634	6.1%	1,698	6.3%
Utah	162	0.6%	159	0.6%	169	0.6%
Vermont	60	0.2%	58	0.2%	60	0.2%
Virginia	605	2.2%	575	2.1%	553	2.1%
Washington	463	1.7%	450	1.7%	430	1.6%
West Virginia	182	0.7%	178	0.7%	167	0.6%
	406	1.5%	398	1.5%	395	1.5%
Wisconsin Wyoming	14	0.1%	14	0.1%	14	0.1%

Note: Pipeline programs are programs within specialties that lead to initial board certification. 'Entering pipeline residents' are residents in pipeline specialties in year 1 (excluding preliminary graduates).

PGY1 residents are those in positions that are available immediately after completion of medical school. Residents with no prior training are those PGY1 residents who show no record of being in an ACGME-accredited training program in the previous nine academic years (since 2002-2003).

©2013 Accreditation Council for Graduate Medical Education (ACGME)

#### ACGME Data Resource Book Academic Year 2012-2013

#### Number of Residents Entering the GME Pipeline, by State and Specialty

				Specialty		
	<b>•</b> • •	Entering			_	
State Name	State Abbreviation	Pipeline Residents	Anesthesiology	Dermatology	Emergency Medicine	Family Medicine
OVERALL		26,974	1,310	408	1,799	3,456
Alabama	AL	308	15	5	10	50
Alaska	AK	12				12
Arizona	AZ	394	17	4	35	51
Arkansas	AR	182	14		7	58
California	CA	2,344	129	44	144	348
Colorado	CO	271	3	6	18	68
Connecticut	СТ	484	23	6	25	18
Delaware	DE	86			13	12
District of Columbia	DC	351	12	5	19	6
Florida	FL	855	36	17	53	106
Georgia	GA	525	18	9	33	82
Hawaii	HI	96				12
Idaho	ID	31				22
Illinois	IL	1,449	82	22	102	221
Indiana	IN	332	27		19	85
Iowa	IA	203	13	5	8	57
Kansas	KS	191	12	4	6	41
Kentucky	KY	274	21	2	18	40
Louisiana	LA	471	15	9	34	64
Maine	ME	84	2	•	8	35
Maryland	MD	654	43	14	23	24
Massachusetts	MA	1,138	62	20	66	46
Michigan	MI	1,168	44	18	137	155
Minnesota	MN	483	21	12	30	78
Mississippi	MS	131	8		9	18
Missouri	MO	581	32	12	28	59
Montana	MT	8				8
Nebraska	NE	171	4		8	44
Nevada	NV	102			10	20
New Hampshire	NH	86	6	2	6	8
New Jersey	NJ	736	23	4	38	75
New Mexico	NM	125	6	2	12	25
New York	NY	3,750	194	47	263	208
North Carolina	NC	701	33	13	59	103
North Dakota	ND	36				20
Ohio	OH	1,358	63	11	106	133
Oklahoma	OK	198	11	3	6	46
Oregon	OR	201	10	4	11	26
Pennsylvania	PA	1,708	73	25	141	204
Puerto Rico	PR	213	3	3	16	26
Rhode Island	RI	162	•	6	12	13
South Carolina	SC	295	12	3	16	76
South Dakota	SD	37			•	16
Tennessee	TN	503	20	6	18	62
Texas	TX	1,698	102	41	129	226
Utah	UT	169	12	3	8	25
Vermont	VT	60	3	2		6
Virginia	VA	553	23	6	46	89
Washington	WA	430	34	2	24	104
West Virginia	WV	167	4	1	8	38
Wisconsin	WI	395	25	10	17	73
Wyoming	WY	14	•	•	•	14

## Number of Residents Entering the GME Pipeline, by State and Specialty (continued)

	Specialty								
State Name	State Abbreviation	Internal Medicine	Medical Genetics	Neurological Surgery	Neurology	Nuclear Medicine			
OVERALL		7,274	36	202	631	45			
Alabama	AL	78	2	3	7	1			
Alaska	AK		-						
Arizona	AZ	96		6	12				
Arkansas	AR	20		1	4	•			
California	CA	567	7	19	51	8			
Colorado	CO	59		2	5	Ũ			
Connecticut	CT	215		2	13				
Delaware	DE	12	•	-		•			
District of Columbia	DC	110	•	3	12				
Florida	FL	187	1	9	26	3			
Georgia	GA	132	1	4	13	1			
Hawaii	HI	27							
daho	ID	9	•	•	·	•			
Illinois	IL	438	•	10	31	1			
Indiana	IN	63	•	2	6	1			
lowa	IA	32	•	2	6	1			
Kansas	KS	33	•	2	5	1			
Kentucky	KY	46	•	2	9	•			
Louisiana	LA	113	•	4	8	•			
Louisiana Maine	ME	113	•	4		•			
Maryland	MD		E			1			
5		200	5	8	17	1			
Massachusetts	MA	386	1	6	40				
Michigan	MI	294	4	6	19	1			
Minnesota	MN	108	1	5	15	•			
Mississippi	MS	31	:	1	4	<u>.</u>			
Missouri	MO	138	1	5	16	5			
Montana	MT					•			
Nebraska	NE	44		2	3				
Nevada	NV	37							
New Hampshire	NH	17	•	1	3				
New Jersey	NJ	291		2	15				
New Mexico	NM	20	•	1	1				
New York	NY	1,333	4	20	81	10			
North Carolina	NC	134	2	7	14	1			
North Dakota	ND	8							
Ohio	OH	376	2	11	33				
Oklahoma	OK	31		1	6	1			
Oregon	OR	66		3	4				
Pennsylvania	PA	509	2	16	51	1			
Puerto Rico	PR	81		2	3	1			
Rhode Island	RI	62		1	4				
South Carolina	SC	45	1		5	1			
South Dakota	SD	8							
Fennessee	TN	128		5	11	1			
Texas	ТХ	334		13	40	1			
Jtah	UT	30		2	5				
/ermont	VT	13		1	2				
/irginia	VA	103	1	5	12	1			
Washington	WA	82	1	3	8	3			
West Virginia	WV	38		1	4	•			
Visconsin	WI	78		3	7	1			
Wyoming	WY								

### Number of Residents Entering GME Pipeline, by State and Specialty (continued)

				Spe	cialty	
State Name	State Abbreviation	Entering Pipeline Residents	Obstetrics and Gynecology	Ophthalmology	Orthopaedic Surgery	Otolaryngology
OVERALL		26,974	1,265	469	716	313
Alabama	AL	308	11	5	9	3
Alaska	AK	12				
Arizona	AZ	394	21	4	7	2
Arkansas	AR	182	5	3	4	3
California	CA	2,344	100	41	65	30
Colorado	CO	271	14	4	5	3
Connecticut	CT	484	22	5	10	5
Delaware	DE	86	6			
District of Columbia	DC	351	24	12	12	5
Florida	FL	855	37	18	23	7
	GA	525	24		15	5
Georgia	-			9		
Hawaii	HI	96	11		5	2
Idaho	ID	31				
Illinois	IL N	1,449	61	22	34	15
Indiana	IN	332	15	6	6	2
lowa	IA	203	5	5	6	5
Kansas	KS	191	9	3	9	4
Kentucky	KY	274	11	7	8	4
Louisiana	LA	471	27	17	11	10
Maine	ME	84	4			
Maryland	MD	654	29	16	18	10
Massachusetts	MA	1,138	37	17	26	24
Michigan	MI	1,168	61	21	36	10
Minnesota	MN	483	12	8	20	8
Mississippi	MS	131	6	3	4	3
Missouri	MO	581	32	14	18	9
Montana	MT	8				
Nebraska	NE	171	8	2	4	2
Nevada	NV	102	3			1
New Hampshire	NH	86	4		4	1
New Jersey	NJ	736	45	5	14	2
New Mexico	NM	125	-5	5	5	1
New York	NY	3,750	160	65	84	33
North Carolina	NC	701	42	12	23	10
North Dakota	ND	36			23	
Ohio	OH	30 1,358	69	22	39	14
Onio Oklahoma	OK			4	39 6	3
		198	10			
Oregon	OR	201	7	5	5	3
Pennsylvania	PA	1,708	89	28	45	18
Puerto Rico	PR	213	12	4	4	1
Rhode Island	RI	162	8	1	5	•
South Carolina	SC	295	16	7	8	1
South Dakota	SD	37				·
Tennessee	TN	503	24	9	16	7
Texas	ТХ	1,698	104	39	53	20
Utah	UT	169	6	3	5	3
Vermont	VT	60	4		3	1
Virginia	VA	553	26	8	14	10
Washington	WA	430	12	6	11	5
West Virginia	WV	167	9	3	7	3
Wisconsin	WI	395	17	6	10	5
Wyoming	WY	14				

Note: Pipeline programs are programs within specialties that lead to initial board certification. 'Entering pipeline residents' are residents in pipeline specialties in year 1 (excluding preliminary graduates).

110

## Number of Residents Entering GME Pipeline, by State and Specialty (continued)

StateStateOVERALLAlabamaALAlabamaALAlabamaALAlaskaAKArizonaAZArkansasARCaliforniaCAColoradoCOConnecticutCTDelawareDEDistrict of ColumbiaDCFloridaFLGeorgiaGAHawaiiHIIdahoIDIllinoisILIndianaINIowaAKansasKSKentuckyKYLouisianaLAMaineMEMarylandMDMassachusettsMAMichiganMIMinnesotaMN	Pathology- Anatomic and Clinical           619           11           .           7           5           63           7           12           .           9           22           11           .           9           22           11           4           .           29           5           4           4           4	Pediatrics 2,977 34 50 27 277 277 30 40 22 46 120 57 16 146	Specialty Physical Medicine and Rehabilitation 348 4	Plastic Surgery 149 2 2 10 10 1 6 6 6	Plastic Surgery - Integrated 101
State NameAbbreviatiOVERALLAlabamaALAlaskaAKArizonaAZArkansasARCaliforniaCAColoradoCOConnecticutCTDelawareDEDistrict of ColumbiaDCFloridaFLGeorgiaGAHawaiiHIIdahoIDIllinoisILIndianaINIowaIAKansasKSKentuckyKYLouisianaLAMaineMEMarylandMDMassachusettsMAMichiganMIMinnesotaMN	Anatomic and Clinical 619 11 7 5 63 7 12 9 22 11 9 22 11 4 29 5 4	2,977 34 50 277 277 30 40 22 46 120 57 16	Medicine and Rehabilitation 348 4	Surgery 149 2 2 10 1 6 6	- Integrated 101
State NameAbbreviatiOVERALLAlabamaALAlaskaAKArizonaAZArkansasARCaliforniaCAColoradoCOConnecticutCTDelawareDEDistrict of ColumbiaDCFloridaFLGeorgiaGAHawaiiHIIdahoIDIllinoisILIndianaINIowaIAKansasKSKentuckyKYLouisianaLAMaineMEMarylandMDMassachusettsMAMichiganMIMinnesotaMN	ion Clinical 619 11 7 5 63 7 12 9 22 11 9 22 11 4 29 5 4	2,977 34 50 277 277 30 40 22 46 120 57 16	Rehabilitation           348           4           .	Surgery 149 2 2 10 1 6 6	- Integrated 101
OVERALLAlabamaALAlabamaALAlaskaAKArizonaAZArkansasARCaliforniaCAColoradoCOConnecticutCTDelawareDEDistrict of ColumbiaDCFloridaFLGeorgiaGAHawaiiHIIdahoIDIllinoisILIndianaINIowaIAKansasKSKentuckyKYLouisianaLAMaineMEMarylandMDMassachusettsMAMichiganMIMinnesotaMN	619 11 7 5 63 7 12 9 22 11 4 29 5 4	2,977 34 50 277 277 30 40 22 46 120 57 16	348 4 3 25 4 7 8 6	149 2 2 10 1 6 6	101
AlaskaAKArizonaAZArkansasARCaliforniaCAColoradoCOConnecticutCTDelawareDEDistrict of ColumbiaDCFloridaFLGeorgiaGAHawaiiHIIdahoIDIllinoisILIndianaINIowaIAKansasKSKentuckyKYLouisianaLAMaineMEMarylandMDMassachusettsMAMichiganMIMinnesotaMN	7 5 63 7 12 9 22 11 4 29 5 4	50 27 277 30 40 22 46 120 57 16	3 25 4	2 10 1 6 6	
ArizonaAZArkansasARCaliforniaCAColoradoCOConnecticutCTDelawareDEDistrict of ColumbiaDCFloridaFLGeorgiaGAHawaiiHIIdahoIDIllinoisILIndianaINIowaIAKansasKSKentuckyKYLouisianaLAMaineMEMarylandMDMassachusettsMAMinnesotaMI	7 5 63 7 12 9 22 11 4 29 5 4	27 277 30 40 22 46 120 57 16	3 25 4	2 10 1 6 6	11 2 3 3
ArkansasARCaliforniaCAColoradoCOConnecticutCTDelawareDEDistrict of ColumbiaDCFloridaFLGeorgiaGAHawaiiHIIdahoIDIllinoisILIndianaINIowaIAKansasKSKentuckyKYLouisianaLAMaineMEMarylandMDMassachusettsMAMichiganMIMinnesotaMN	5 63 7 12 9 22 11 4 29 5 4	27 277 30 40 22 46 120 57 16	3 25 4	10 1 6 6	11 2 3 3
CaliforniaCAColoradoCOConnecticutCTDelawareDEDistrict of ColumbiaDCFloridaFLGeorgiaGAHawaiiHIIdahoIDIllinoisILIndianaINIowaIAKansasKSKentuckyKYLouisianaLAMaineMEMarylandMDMassachusettsMAMichiganMIMinnesotaMN	63 7 12 9 22 11 4 29 5 4	27 277 30 40 22 46 120 57 16	25 4	10 1 6 6	11 2 3 3
CaliforniaCAColoradoCOConnecticutCTDelawareDEDistrict of ColumbiaDCFloridaFLGeorgiaGAHawaiiHIIdahoIDIllinoisILIndianaINIowaIAKansasKSKentuckyKYLouisianaLAMaineMEMarylandMDMassachusettsMAMichiganMIMinnesotaMN	7 12 9 22 11 4 29 5 4	30 40 22 46 120 57 16	4 7 8 6	10 1 6 6	11 2 3 3
ColoradoCOConnecticutCTDelawareDEDistrict of ColumbiaDCFloridaFLGeorgiaGAHawaiiHIIdahoIDIllinoisILIndianaINIowaIAKansasKSKentuckyKYLouisianaLAMaineMEMarylandMDMassachusettsMAMichiganMIMinnesotaMN	7 12 9 22 11 4 29 5 4	40 22 46 120 57 16	4 7 8 6	6 6	2 3 3
ConnecticutCTDelawareDEDistrict of ColumbiaDCFloridaFLGeorgiaGAHawaiiHIIdahoIDIllinoisILIndianaINIowaIAKansasKSKentuckyKYLouisianaLAMaineMEMarylandMDMassachusettsMAMichiganMIMinnesotaMN	12 9 22 11 4 29 5 4	40 22 46 120 57 16	7 8 6	6 6	2 3 3
DelawareDEDistrict of ColumbiaDCFloridaFLGeorgiaGAHawaiiHIIdahoIDIlinoisILIndianaINIowaIAKansasKSKentuckyKYLouisianaLAMaineMEMarylandMDMassachusettsMAMichiganMIMinnesotaMN	9 22 11 4 29 5 4	22 46 120 57 16	7 8 6	6 6	3 3
District of ColumbiaDCFloridaFLGeorgiaGAHawaiiHIIdahoIDIllinoisILIndianaINIowaIAKansasKSKentuckyKYLouisianaLAMaineMEMarylandMDMassachusettsMAMichiganMIMinnesotaMN	9 22 11 4 29 5 4	46 120 57 16	7 8 6	6 6	3 3
FloridaFLGeorgiaGAHawaiiHIIdahoIDIllinoisILIndianaINIowaIAKansasKSKentuckyKYLouisianaLAMaineMEMarylandMDMassachusettsMAMichiganMIMinnesotaMN	22 11 4 29 5 4	120 57 16	8 6	6 6	3
GeorgiaGAHawaiiHIIdahoIDIllinoisILIndianaINIowaIAKansasKSKentuckyKYLouisianaLAMaineMEMarylandMDMassachusettsMAMichiganMIMinnesotaMN	11 4 29 5 4	57 16	6	6	
HawaiiHIIdahoIDIllinoisILIndianaINIowaIAKansasKSKentuckyKYLouisianaLAMaineMEMarylandMDMassachusettsMAMichiganMIMinnesotaMN	4 29 5 4	16			•
IdahoIDIllinoisILIndianaINIowaIAKansasKSKentuckyKYLouisianaLAMaineMEMarylandMDMassachusettsMAMichiganMIMinnesotaMN	29 5 4				
IllinoisILIndianaINIowaIAKansasKSKentuckyKYLouisianaLAMaineMEMarylandMDMassachusettsMAMichiganMIMinnesotaMN	29 5 4				
IndianaINIowaIAKansasKSKentuckyKYLouisianaLAMaineMEMarylandMDMassachusettsMAMichiganMIMinnesotaMN	5 4	140	17	6	5
IowaIAKansasKSKentuckyKYLouisianaLAMaineMEMarylandMDMassachusettsMAMichiganMIMinnesotaMN	4	32	4	3	2
KansasKSKentuckyKYLouisianaLAMaineMEMarylandMDMassachusettsMAMichiganMIMinnesotaMN		19	7		
KentuckyKYLouisianaLAMaineMEMarylandMDMassachusettsMAMichiganMIMinnesotaMN		19	3	·	4
LouisianaLAMaineMEMarylandMDMassachusettsMAMichiganMIMinnesotaMN	7	29	6	2	4
MaineMEMarylandMDMassachusettsMAMichiganMIMinnesotaMN	9	29 45	6	6	
MarylandMDMassachusettsMAMichiganMIMinnesotaMN	9			o	
Massachusetts MA Michigan MI Minnesota MN		6 58			
Michigan MI Minnesota MN	25		13	2	3
Minnesota MN	45	87	17	4	5
	19	100	22	5	5
Minut MO	14	34	10	9	
Mississippi MS	4	12		2	
Missouri MO	16	73	6	7	5
Montana MT			•	:	
Nebraska NE	6	12		1	•
Nevada NV	<u>.</u>	17		•	1
New Hampshire NH	3	7		1	
New Jersey NJ	9	91	14	4	2
New Mexico NM	4	19		•	
New York NY	69	451	76	17	7
North Carolina NC	16	77	11	5	2
North Dakota ND					
Ohio OH	29	179	4	6	8
Oklahoma OK	4	20		1	
Oregon OR	3	17		2	2
Pennsylvania PA	32	146	24	8	5
Puerto Rico PR	4	27	3		
Rhode Island RI	1	16		2	2
South Carolina SC	5	40		3	•
South Dakota SD	2	6			•
Tennessee TN	18	60		7	
Texas TX	44	203	31	10	11
Utah UT	6	23	6	2	
Vermont VT	4	7			
Virginia VA	9	78	9	3	3
Washington WA	9	44	3	4	3
West Virginia WV	2	18	•		
Wisconsin WI	8	45	6		5
Wyoming WY		-			

### Number of Residents Entering the GME Pipeline, by State and Specialty (continued)

		Specialty						
State Name	State Abbreviation	Entering Pipeline Residents	Preventive Medicine	Psychiatry	Radiation Oncology	Radiology- Diagnostic		
OVERALL		26,974	194	1,355	192	1,193		
Alabama	AL	308		10	2	21		
Alaska	AK	12						
Arizona	AZ	394		23	2	17		
Arkansas	AR	182		9		7		
California	CA	2,344	7	129	19	105		
Colorado	CO	271	4	13	2	8		
Connecticut	СТ	484	2	25	3	25		
Delaware	DE	86		4		6		
District of Columbia	DC	351		26	2	10		
Florida	FL	855	20	39	9	47		
Georgia	GA	525	9	23	4	26		
Hawaii	HI	96	Ŭ	11		5		
daho	ID	30						
Ilinois	IL	1,449	4	52	8	53		
ndiana	IN	332	+	6	2	15		
owa	IA	203	2	6	2	9		
Kansas	KS	191		12		10		
Kentucky	KY	274	3	12	4	10		
_ouisiana	LA	471	5	31	-	16		
Vaine	ME	84	•	5	•	4		
Maryland	MD	654	34	33	10	24		
Vassachusetts	MA	1,138	9	55 75	10	24 70		
Vichigan	MI	1,168	9	73 40	10	70 61		
0	MN	483	6	40 23	5	23		
Minnesota Mississippi	MS	483	0	23	5 1	23 5		
	MO	581	•		4	34 34		
Vissouri	-		•	30	4	34		
Montana	MT	8	•					
Nebraska	NE	171	•	9	1	9		
Nevada	NV	102		8				
New Hampshire	NH	86	4	7		5		
New Jersey	NJ	736	3	32	3	22		
New Mexico	NM	125	2	8		6		
New York	NY	3,750	19	232	23	146		
North Carolina	NC	701	4	36	7	30		
North Dakota	ND	36		4				
Dhio	OH	1,358	31	50	11	48		
Oklahoma	OK	198		13	2	12		
Dregon	OR	201	2	8	2	6		
Pennsylvania	PA	1,708	8	66	12	83		
Puerto Rico	PR	213	•	12		4		
Rhode Island	RI	162	•	10		7		
South Carolina	SC	295	•	19	1	9		
South Dakota	SD	37	•	5				
Tennessee	TN	503		26	2	27		
Texas	ТХ	1,698	8	74	15	78		
Utah	UT	169	3	7	2	6		
Vermont	VT	60		3		7		
Virginia	VA	553		39	3	28		
Washington	WA	430	6	16	3	21		
West Virginia	WV	167	2	9		3		
Wisconsin	WI	395		16	4	24		
Wyoming	WY	14						

## Number of Residents Entering the GME Pipeline, by State and Specialty (continued)

	Specialty							
State Name	State Abbreviation	Surgery	Vascular Surgery - Integrated	Thoracic Surgery - Integrated	Urology	Internal Medicine/ Pediatrics		
OVERALL		1,188	44	21	302	367		
Alabama	AL	15	1		3	6		
Alaska	AK		•		•	•		
Arizona	AZ	27	1		4	6		
Arkansas	AR	4	1		2	5		
California	CA	91	5	4	27	18		
Colorado	CO	13			2			
Connecticut	СТ	21	1		5	4		
Delaware	DE	7				4		
District of Columbia	DC	17	1		6	4		
Florida	FL	38	1		11	8		
Georgia	GA	30		2	5			
Hawaii	HI	2			1			
Idaho	ID							
Illinois	IL	49	2	1	15	23		
Indiana	IN	13	1		4	13		
lowa	IA	10			6			
Kansas	KS	10			3	3		
Kentucky	KY	14			4	11		
Louisiana	LA	22	2	_	6	16		
Maine	ME	4	-		1	3		
Maryland	MD	28		1	7	8		
Massachusetts	MA	52	2		11	20		
Michigan	MI	55	2	•	10	29		
Minnesota	MN	22	- 1	•	8	10		
Mississippi	MS	7			2	3		
Missouri	MO	21	1	•	5	10		
Montana	MC		1					
Nebraska	NE	8	•	·	2	2		
Nevada	NV	5	•	•		2		
New Hampshire	NH	5 4	1	·	2	·		
	NJ		I	•	4	7		
New Jersey		31	•			/		
New Mexico New York	NM	5	7		2			
	NY	142	7	4	37	18		
North Carolina	NC	29	•	1	9	21		
North Dakota	ND	4		•				
Ohio	OH	63	5	•	17	28		
Oklahoma	OK	9	•	•	3	6		
Oregon	OR	12	;		3			
Pennsylvania	PA	83	4	3	15	17		
Puerto Rico	PR	5		•	2			
Rhode Island	RI	6	•	•	2	4		
South Carolina	SC	17	1	1	2	6		
South Dakota	SD		•	•	•	•		
Tennessee	TN	30	•	•	8	18		
Texas	ТХ	81	2	1	24	14		
Utah	UT	5			3	4		
Vermont	VT	3			1			
Virginia	VA	25		1	8	3		
Washington	WA	20	1	1	4			
West Virginia	WV	9			1	7		
Wisconsin	WI	20	1	1	5	8		
Wyoming	WY							

## Number of Residents, by Medical School Type and State

				Medical School Type				
				US LCME-				
	State	Total	Canadian Medical	International Medical	Osteopathic Medical	Accredited Medical	US Medical School	
State Name	Abbreviation	Residents	School #	School #	School #	School #	Unknown #	
OVERALL		117,717	190	31,380	9,596	76,543	8	
Alabama	AL	1,312	1	295	65	951		
Alaska	AK	36		1	9	26	-	
Arizona	AZ	1,583	1	375	203	1004		
Arkansas	AR	755		275	44	436	-	
California	CA	10,437	21	1,085	682	8,649	-	
Colorado	CO	1,235	•	48	86	1,101	•	
Connecticut	СТ	2,151	3	811	136	1,201		
Delaware	DE	334	•	62	77	195	•	
District of Columbia	DC	1,639	•	467	40	1,132		
Florida	FL	3,762	7	1,118	305	2,332	•	
Georgia	GA	2,177	4	559	153	1,460	1	
Hawaii	HI	411		64	76	271	•	
Idaho	ID	84	•	5	18	61		
Illinois	IL	6,100	10	1,700	557	3,833		
Indiana	IN	1,322	2	256	115	949	•	
lowa	IA	875	1	203	163	508		
Kansas	KS	772		182	142	448		
Kentucky	KY	1,185		286	113	786	•	
Louisiana	LA	1,988		599	59	1,330	-	
Maine	ME	316	1	50	97	168	•	
Maryland	MD	3,111	7	674	209	2,221	•	
Massachusetts	MA	5,512	42	1,196	207	4,067		
Michigan	MI	5,014	1	2,010	436	2,565	2	
Minnesota	MN	2,209	10	458	124	1,617	•	
Mississippi	MS	566		130	64	372	•	
Missouri	MO	2,695	3	630	254	1,808	-	
Montana	MT	23	•	2	4	17	•	
Nebraska	NE	699	•	217	65	417	•	
Nevada	NV	320	•	132	59	129	•	
New Hampshire	NH	400	•	65	30	305	•	
New Jersey	NJ	2,818	:	1,565	306	947	•	
New Mexico	NM	558	1	124	49	384		
New York	NY	16,166	31	7,078	914	8,142	1	
North Carolina	NC	3,114	1	357	180	2,576	•	
North Dakota	ND	121		65	7	49		
Ohio	OH OK	5,900	12	1,774	625	3,487	2	
Oklahoma	OR	826 867	1	232 69	92 63	502 734	•	
Oregon							ว	
Pennsylvania	PA	7,733	10	2,067	998	4,656	2	
Puerto Rico	PR	870 760	1	276	19	594	•	
Rhode Island	RI SC	760	I	152		588	•	
South Carolina South Dakota	SD	1,223 122	•	156 36	97 25	970 61	•	
			1				•	
Tennessee Texas	TN TX	2,275 7,621	11	466 1,666	134 790	1,674 5,154	•	
Utah	UT	734	1	69	23	5,154 641	•	
Vermont	VT	734 284	1	69 44	23 14	225	•	
Virginia	VA	204 2,341		44	273	225 1,619	•	
Washington	WA	1,823	3	123	148	1,549	•	
West Virginia	WV	689	2	258	89	340	•	
Wisconsin	WI	1,808	2	376	142	1,290	•	
Wyoming	WY	41	•	23	142	1,290	•	
vvyonning	VVT	41	•	23	10	2	•	

## Number of Sponsoring Institutions, by State

	State	State Population - Census Estimate	Total	Percentage of	Sponsor Concentration per
State Name	Abbreviation	2012	Sponsors	All Sponsors	100,000 Pop
OVERALL		317,581,124	687	100.0%	0.2
Alabama	AL	4,822,023	10	1.5%	0.2
Alaska	AK	731,449	1	0.1%	0.1
Arizona	AZ	6,553,255	10	1.5%	0.2
Arkansas	AR	2,949,131	2	0.3%	0.1
California	CA	38,041,430	74	10.8%	0.2
Colorado	CO	5,187,582	14	2.0%	0.3
Connecticut	СТ	3,590,347	16	2.3%	0.4
Delaware	DE	917,092	3	0.4%	0.3
District of Columbia	DC	632,323	8	1.2%	1.3
Florida	FL	19,317,568	28	4.1%	0.1
Georgia	GA	9,919,945	17	2.5%	0.2
Hawaii	HI	1,392,313	2	0.3%	0.1
Idaho	ID	1,595,728	2	0.3%	0.1
Illinois	IL	12,875,255	31	4.5%	0.2
Indiana	IN	6,537,334	11	1.6%	0.2
lowa	IA	3,074,186	9	1.3%	0.3
Kansas	KS	2,885,905	2	0.3%	0.1
Kentucky	KY	4,380,415	4	0.6%	0.1
Louisiana	LA	4,601,893	10	1.5%	0.2
Maine	ME	1,329,192	4	0.6%	0.3
Maryland	MD	5,884,563	16	2.3%	0.3
Massachusetts	MA	6,646,144	25	3.6%	0.4
Michigan	MI	9,883,360	31	4.5%	0.3
Minnesota	MN	5,379,139	10	1.5%	0.2
Mississippi	MS	2,984,926	4	0.6%	0.1
Missouri	MO	6,021,988	11	1.6%	0.2
Montana	MT	1,005,141	2	0.3%	0.2
Nebraska	NE	1,855,525	4	0.6%	0.2
Nevada	NV	2,758,931	2	0.3%	0.1
New Hampshire	NH	1,320,718	2	0.3%	0.2
New Jersey	NJ	8,864,590	23	3.3%	0.3
New Mexico	NM	2,085,538	4	0.6%	0.2
New York	NY	19,570,261	58	8.4%	0.3
North Carolina	NC	9,752,073	13	1.9%	0.1
North Dakota	ND	699,628	2	0.3%	0.3
Ohio	OH	11,544,225	40	5.8%	0.3
Oklahoma	OK	3,814,820	8	1.2%	0.2
Oregon	OR	3,899,353	5	0.7%	0.1
Pennsylvania	PA	12,763,536	40	5.8%	0.3
Puerto Rico	PR	3,667,084	11	1.6%	0.3
Rhode Island	RI	1,050,292	6	0.9%	0.6
South Carolina	SC	4,723,723	11	1.6%	0.2
South Dakota	SD	833,354	3	0.4%	0.4
Tennessee	TN	6,456,243	8	1.2%	0.1
Texas	ТХ	26,059,203	41	6.0%	0.2
Utah	UT	2,855,287	5	0.7%	0.2
Vermont	VT	626,011	1	0.1%	0.2
Virginia	VA	8,185,867	13	1.9%	0.2
Washington	WA	6,897,012	15	2.2%	0.2
West Virginia	WV	1,855,413	5	0.7%	0.3
Wisconsin	WI	5,726,398	9	1.3%	0.2
Wyoming	WY	576,412	1	0.1%	0.2

Accreditation Council for Graduate Medical Education

515 North State Street Suite 2000 Chicago, Illinois 60654

 Phone:
 312.755.5000

 Fax:
 312.755.7498

 www.acgme.org

